


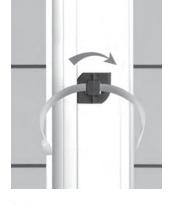
## Installation instructions



(1) Determine the path which the lineset will follow and strike a chalk line to mark the surface material. Attach the base only of all fittings first (ducting will be placed last), along the marked path, using fasteners of sufficient length (not provided). Predrill where necessary. Duct must terminate with a fitting to prevent cover from sliding out of position.



(2) Once all fitting bases are secured to the siding, measure and cut LD Ducting to fit as needed. Remember to account for some seasonal expansion and contraction. Install and fasten LD Ducting bases. Attach bases only to structure through provided punch outs using fasteners of sufficient length (not provided).



(3) Position and twist in lineset duct clips (Model# LDC) evenly spaced throughout installation. Nylon cable ties (not included) slip through lineset duct clips and fasten around lineset.

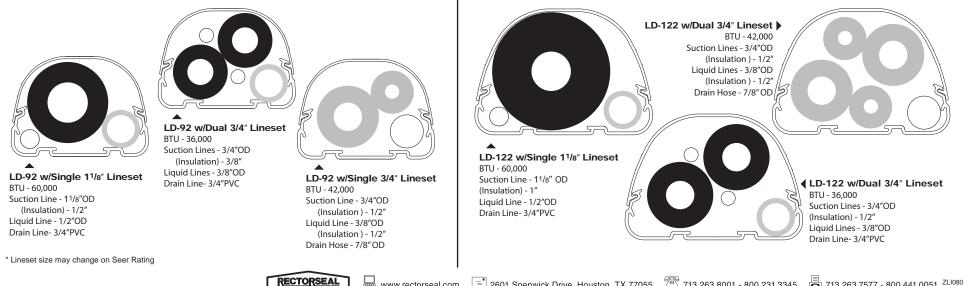


(4) Run lineset, drainhose. wiring etc. over the fitting and duct bases and secure to duct clips using tie wraps of sufficient size.



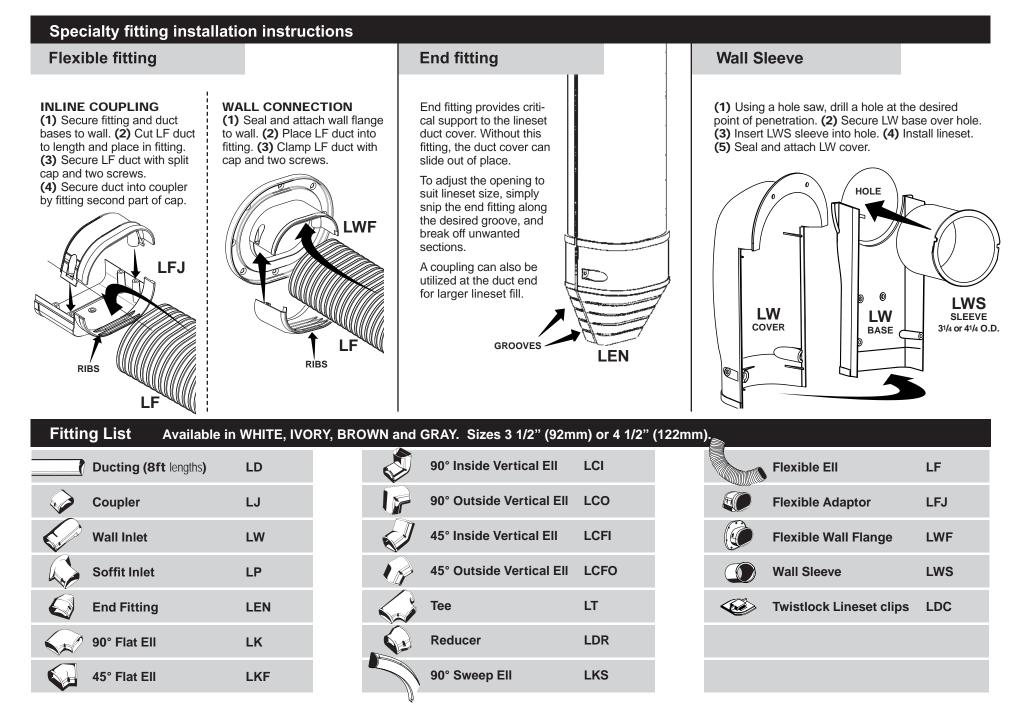
(5) Snap straight duct top over mating straight base pieces. Seat fitting tops over mating fitting bases and secure with provided stainless screws. Duct must terminate with a fitting to prevent cover from sliding out of position. If duct is to be painted, or duct is a dark color, adhere cover to base with pvc cement.

## LD-122 41/2" W x 31/4" D



## **Typical lineset\* capacity** LD-92 31/2" W x 21/2" D





## Limited Warranty and Limitation of Liability

Enclosed contraction or replaced at RectorSeal's option, subject to the terms and conditions set forth below. Your original receipt of purchase is a requirement to determine warranty eligibility. The limitations of liability set forth include body and all component parts as well as product itself as a whole.

Any purchaser or third party actions brought for any reason hereunder shall be brought in its entirety in Bristol County and no other jurisdiction, and such actions shall be subject to the laws of the State of Massachusetts. Any notice herein shall be sent to RectorSeal 2601 Spenwick Drive Houston, TX 77055 General Terms and Conditions:

We find a feature of the second of the secon