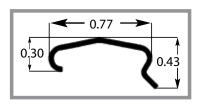
SUBMITTAL RECORD_
JOB
LOCATION
SUBMITTED TO
SUBMITTAL PREPARED BY
APPROVED BY
DATE



Submittal Form Cleats

DYN-O-MATE Cleat

- DOM-CLT and DOM-PCLT for use with DOMJ & DOMH 20 gauge flanges for airtight duct connections.
- DOM-CLT is manufactured from 20 gauge galvanized steel 6" pieces.
- DOM-PCLT is extruded .070" PVC and designed for break away connection needs.

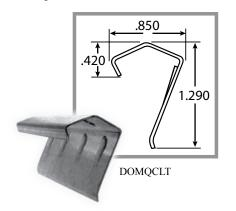


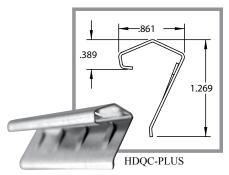


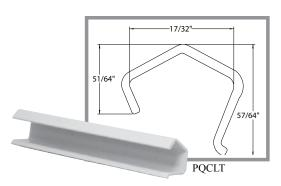
<u>Item #</u>	<u>Code</u>	<u>Description</u>
21250	DOMCLT	6in. Metal Cleat
21256	DOMCLTSS	6in. Stainless Steel Cleat

Quad Cleat

- DOM-QCLT & HDQC-PLUS are compatible with Dyn-O-Mate[®] J, DuctmateTM 35, CL WardTM J, Ward IndustriesTM J, HardcastTM flanges, TDC, TDF and TDX Connections, and is manufactured from 22 gauge steel.
- HDQC-PLUS is also available in stainless steel.
- HDQC-PLUS is recommended for high pressure, heavy duty transverse duct.
- PQCLT is rated UL94-V0. PVC Material is compliant to ASTM D1784.







<u>Item #</u>	<u>Code</u>	<u>Description</u>
21259	DOMQCLT	Metal Quad Cleat
21269	HDQC-PLUS	Heavy Duty Quad Cleat Plus
13175	HDQCPLUS125	Heavy Duty Quad Cleat Plus (1/2 box qty)
21228	HDQC-PLUS-SS	Heavy Duty Quad Cleat Plus - Stainless
13108	PQCLT	Extruded 6" PVC Quad Cleat

See reverse side for TDC/TDF Cleat

Installation Recommendations

1/2" to 2"sp - 1 piece on 24"centers 2" to 3" sp - 1 piece on 18" centers 4" to 6" sp - 1 piece on 12" centers Over 10" sp - continuous cleat

 Duro Dyne East Division, Bay Shore, NY
 631-249-9000
 Fax: 631-249-8346

 Duro Dyne Midwest Division, Hamilton, OH
 513-870-6000
 Fax: 513-870-6005

 Duro Dyne West Division, Fontana, CA
 562-926-1774
 Fax: 562-926-5778

 Duro Dyne Canada, Lachine, Quebec, Canada
 514-422-9760
 Fax: 514-636-0328

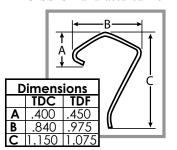


SUBMITTAL RECORD	
JOB	— IDUROI
LOCATION	DUNU
SUBMITTED TO	
SUBMITTAL PREPARED BY	
APPROVED BY	
DATE	

Submittal Form Cleats

TDC/TDF Cleat

- For use with TDC/TDF connection.
- TDC-2230/TDF-2230 is 22 gauge steel formed into lengths of 30" long and divided into five 6" cleats that are partially cut through allowing them to be easily separated into 6" pieces.
- TDF-PCLT is extruded .070" PVC and designed for break away connection needs.
- TDC-SS is manufactured from 304 Stainless Steel.





Breakaway

<u>Item #</u>	<u>Code</u>	<u>Description</u>			
30" Pieces					
13230	TDC2230	6in. TDC (Pre-Scored Cleat)			
13231	TDF2230	TDF 6in. Metal (Pre-Scored Cleat)			
13233	TDC-SS	6in. TDC Stainless (Pre-Scored Cleat)			
6" Pieces					
21253	TDFPCLT	TDF 6in. Plastic			

See reverse side for Dyn-O-Mate & Quad Cleats

Installation Recommendations

1/2" to 2"sp - 1 piece on 24"centers 2" to 3" sp - 1 piece on 18" centers 4" to 6" sp - 1 piece on 12" centers Over 10" sp - continuous cleat

Duro Dyne East Division, Bay Shore, NY
Duro Dyne Midwest Division, Hamilton, OH
Duro Dyne West Division, Fontana, CA
Duro Dyne Canada, Lachine, Quebec, Canada
www.durodyne.com

631-249-9000
Fax: 631-249-8346
Fax: 513-870-6005
Fax: 513-870-6005
Fax: 562-926-5778
Fax: 562-926-5778
Fax: 514-636-0328

