







# DAIKIN FHQ SERIES HEAT PUMP AND COOLING ONLY SYSTEMS

CEILING-SUSPENDED Up to 16.6 SEER / Up to 9.3 HSPF Up to 12.9 EER

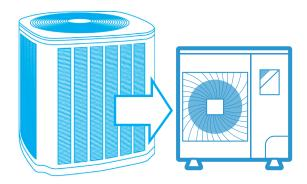


### Feel the difference

Designed for absolute comfort, Daikin's FHQ is a slim solution for open or structure ceilings. With its slim, elegant design, the FHQ ceiling-suspended unit is a great fit for any light commercial space. Wide air openings provide a comfortable airflow and an innovative stream fan ensures quiet operation, making it ideal for retail stores, restaurants, classrooms and conference rooms.

# Hear the difference

Utilizing inverter technology to maintain comfort settings, Daikin systems most often operate at low speeds with outdoor sound levels as low as 57 dB.



# See the difference

A Daikin inverter system is designed for installation where space is limited, such as with zero lot lines, or limited to roof, wall or terrace areas. The compact and lightweight design, when compared to traditional solutions allows the Daikin inverter system to be used in homes with the strictest of limitations with relative ease.

# Sound levels as low as:



100% heating capacity at -4°F (-20°C) for systems up to 3 tons (heat pump only)

# New drain pan

Newly designed drain pan on outdoor unit to help prevent condensate from freezing and causing damage to the fan and coil.





Single fan drain pan

Double fan drain pan

# Knowledge is power

In general, system performance is measured by a higher Seasonal Energy Efficiency Ratio (SEER) and Energy Efficiency Ratio (EER). Higher ratings mean lower operating costs. Similarly, a higher rated Heating Seasonal Performance Factor (HSPF) and Coefficient of Performance (COP) means a more efficient air-source heat pump.

# Why is it important?

The COP of a heat pump is the ratio of: COP= energy out/energy in When the COP is >1, the result is a system providing more heating energy than energy consumed. As the COP increases, the higher the efficiency — resulting in lower utility costs.

Up to							
16.6 SEER	12.9 EER						
9.3 HSPF	3.9 COP (Coefficient of Performance)						

Inverter Ducted Heat Pump Efficiency ratings









# **FHQ** Series

# Individual comfort and control

Individual temperature control provides comfort for the entire space. With effective cooling and heating coverage at quiet operating sound levels, these systems combine superior comfort control with lifestyle convenience all at the touch of a button

### Premium comfort features:

- » Slim in height at less than 8"
- » Auto-swing capability with 100° airflow pattern distributes comfortable airflow
- » Innovative stream fan technology keeps sound pressure levels low
- » Lateral servicing space allows installation in corners, narrow spaces, walls, and ceilings
- » Flat panel design makes cleaning simple
- » Concealed piping
- » Optional wired controller
- » Optional condensate pump
- » Low-Ambient cooling operation down to 0°F (with optional Air Adjustment Grille(s))

# Outdoor unit features:



**Anti-Corrosion Treatment on Heat Exchanger** 



**Auto-Restart** – The unit memorizes the operation mode, airflow and temperature settings. Should there be a power failure when the unit is in operation, it will automatically return to the same operating conditions when the power is restored.



**Self-Diagnosis** – In the event that a problem develops with the unit, malfunction codes can be displayed on the liquid crystal panel of the remote control for fast and easy fault diagnosis.



RZQ\_TAVJU RZR\_TAVJU



BRC1E73



BRC7E83



DKN Cloud Wi-Fi adaptor (option)













# Comfort

We offer a wide range of products, and always provide you with the ideal solution, whether for an apartment, condo or a house. Our units are whisper quiet and, with their specially designed airflow pattern, they create your ideal indoor climate.

Daikin units are designed to include features that let you create your own unique ecosystem. From the wide-angle louver design to the auto-swing and comfortable mode controller settings, effective heating and cooling is ensured throughout the space.

# Smart inverter technology

Integrated with an inverter variable-speed compressor, Daikin systems deliver the capacity required to maintain desired room conditions, typically reducing energy consumption by up to 30% or more (compared to traditional fixed-speed ducted systems). This technology minimizes temperature fluctuations and provides continuous cooling and heating comfort.

# **Energy efficiency**

Our products are designed to be highly efficient all year round, and their low energy consumption is reflected in low energy bills for you.

# Flexibility

With space saving design, wide operation range and long pipe lengths you have maximum flexibility in your design to suit your needs.

# Reliability

Daikin products are renowned for their reliability. And you can rely on service to match, with industry leading warranties.\*



\*Complete warranty details available from your local dealer or at www.daikincomfort.com.

Model Indoor Unit Outdoor Unit (Cooling Only) Outdoor Unit (Heat Pump)		FHQ18PVJU RZR18TAVJU RZQ18TAVJU		FH024PVJU RZR24TAVJU RZ024TAVJU		FHQ30PVJU RZR30TAVJU RZQ30TAVJU		FHQ36MVJU RZR36TAVJU RZQ36TAVJU		FHQ42MVJU RZR42TAVJU RZQ42TAVJU			
			Cooling	Heating*	Cooling	Heating*	Cooling	Heating*	Cooling	Heating*	Cooling	Heating*	
Capacity Rated		Btu/h	18,000	20,000	24,000	27,000	30,000	34,000	36,000	40,000	40,500	40,000	
COP Rated*				.9		3.5		3.1		2.8		2.8	
EER Rated			12.9 11.3				0.5	9.	_	8.8			
SEER			16	5.3	16.6		16		14		14		
HSPF*			9	.1	9.3			8.4 8.2			8	8.2	
Piping	Liquid in.		Ø 3/8 (Ø 9.5)										
Connections	Gas Drain	(mm)	Ø 5/8 (Ø 15.8) Ø 1 (Ø 25.4)										
Max. Interunit Piping Length			164 (50)					230 (70)					
Max. Interunit Height ft. (m) Difference			98.4 (30)										
Chargeless			15 (4.5)										
Amount of Add Charge of Refri		lb/ft (kg/m)	0.036 (0.0535)										
Operating Rang	0	°F DB (°C DB)											
Operating Range - Cooling with Optional Air Adjustment Grille			0° - 122°F (-17.7° - 50°C)										
Operating Rang	e - Heating*	°F WB (°C WB)	-4° – 60° F (-20 - 15.5° C)										
	Indoor Un	it	FHQ18PVJU FHQ24PVJU				FHQ30PVJU FHQ36MVJU			FHQ42MVJU			
	Н	cfm		(22.4)	790 (22.4)		790 (22.4)		830 (23.5)		850 (24.1)		
Airflow Rate	M	(m³/min)	N/A		N/A		N/A		N/A		N/A		
	L	· , , ,	670	(19)	670	(19)	670 (19) 670 (19) 700 (19.8)						
Fan Type		Sirocco Fan											
Air Direction Control		N/A											
Air Filter			N/A										
Dimensions (H × W × D)		in. (mm)	7-11/16 x 62-5/8 x 26-3/4 (195 x 1590 x 679)										
Weight		Lbs (kg)	90 (41)										
Sound Pressure Level (H / M / L / SL) dB(A)			N/A										
	Outdoor Unit			TAVJU / BTAVJU		TAVJU/ ITAVJU	RZR30TAVJU / RZQ30TAVJU		RZR36TAVJU / RZQ36TAVJU		RZR42TAVJU / RZQ42TAVJU		
Compressor	Motor Output	W	1,900			3,500							
Refrigerant	01	Туре			R-410A								
	Charge	Lbs (kg)	6.4 (2.9)			7.9 (3.6)							
Airflow Rate H cfm (m³/min)		cfm (m³/min)	2682 (76)			3,741 (106)							
Dimensions (H × W × D) in. (mm)		39 x 37 x 12-5/8 (990 x 940 x 320)			52-15/16 x 35-7/16 x 12-5/8 (1345 x 900 x 320)								
Weight Lbs (kg)		172 (78)			225 (102)								
Sound Pressure Level	Н	dB(A)	58	61*	58	61*	57	59*	57	59*	57	59*	

<sup>\*</sup>Applicable to heat pump models only, refer to installation manual for more details.

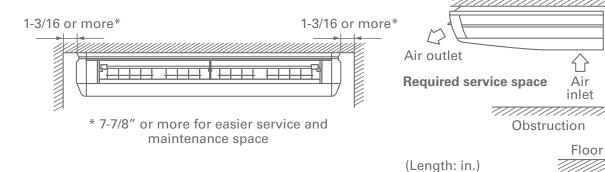
AIR ADJUSTMENT GRILLE					
KPW5E112	RZR18TAVJU, RZR24TAVJU, RZQ18TAVJU, RZQ24TAVJU				
KPW5E80 (X2)	RZQ30TAVJU, RZQ36TAVJU, RZQ42TAVJU, RZR30TAVJU, RZR36TAVJU, RZR42TAVJU				

# Ease of installation

Connected by a pair of refrigerant lines, few electrical connections, and no ductwork, indoor and outdoor units can be easily installed in existing spaces with minor disruption and often in a single day's work. The compact and lightweight designs combined with piping lengths up to 230 ft. and minimal wiring allow installation with minimal time and costs.

# FHQ18/24/30PVJU, FHQ36/42MVJU

Space required for installation (in.)



# For RZR18/24/30/36/42TAVJU, RZQ18/24/30/36/42TAVJU

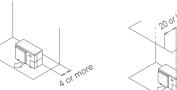
Space required for installation (in.)

Wall height on air outlet side = Less than 47-1/4"

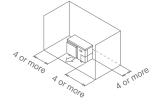
Wall height on air outlet side = Less than 47-1/4"

### (A) When an obsruction is present on the the air inlet side

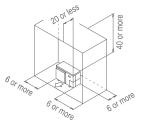
- » When the upward area is open (1) When one outdoor unit is installed individually
  - » When an obstruction is present only on the air inlet side
- » When an obstruction is present in the upward area
- (1) When one outdoor unit is installed individually
  - » When an obstruction is present also on the air inlet side



» When an obstruction is present on both sides

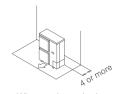


» When an obstruction is present also on the air inlet side and both sides

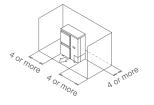


### (A) When an obsruction is present on the the air inlet side

- » When the upward area is open (1) When one outdoor unit is installed individually
  - When an obstruction is present only on the air inlet side



» When an obstruction is present on both sides

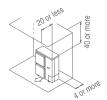


- » When an obstruction is present in the upward area
- (1) When one outdoor unit is installed individually
  - » When an obstruction is present also on the air inlet side

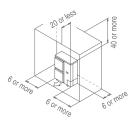
5

Air inlet

Floor



» When an obstruction is present also on the air inlet side and both sides





### **About Daikin:**

Daikin Industries, Ltd. (DIL) is a global Fortune 1000 company which celebrated its 90th anniversary in May 2014. The company is recognized as the largest HVAC (Heating, Ventilation, Air Conditioning) manufacturers in the world. DIL is primarily engaged in developing indoor comfort systems and refrigeration products for residential, commercial and industrial applications. Its consistent success is derived, in part, from a focus on innovative, energy-efficient and premium quality indoor climate and comfort management solutions.

### **WARNINGS:**

- » Always use a licensed installer or contractor to install this product. Do not try to install the product yourself. Improper installation can result in water or refrigerant leakage, electrical shock, fire or explosion.
- " Use only those parts and accessories supplied or specified by Daikin. Ask a licensed contractor to install those parts and accessories. Use of unauthorized parts and accessories or improper installation of parts and accessories can result in water or refrigerant leakage, electrical shock, fire or explosion.
- » Read the User's Manual carefully before using this product. The User's Manual provides important safety instructions and warnings. Be sure to follow these instructions and warnings.
- » For any inquiries, contact your local Daikin sales office.



### ADDITIONAL INFORMATION

Before purchasing this appliance, read important information about its estimated annual energy consumption, yearly operating cost, or energy efficiency rating that is available from your retailer.

