





CATALOG

SINGLE & MULTI-ZONE SYSTEMS
RESIDENTIAL
LIGHT COMMERCIAL
VRV

Daikin is one of the largest manufacturers

of heating, cooling and refrigerant products in the world.

Daikin is recognized as one of the world leaders in the manufacture of HVAC equipment and refrigerants. For over 100 years, Daikin has grown consistently and successfully due to the loyalty and success of our customers, as well as a track record of innovation and quality. Daikin is redefining home comfort in North America with some of the most technologically and aesthetically advanced solutions. These intelligent, energy efficient systems provide an unprecedented level of individual comfort and control.

Daikin is expansive in its manufacturing footprint. It is global, but with a local focus. We have operations around the world, with research and development, as well as production facilities in 150 countries.

Using our advanced technology and expertise, Daikin has earned a reputation for excellence as an indoor comfort specialist in countries and regions spanning the globe by providing solutions for the needs of our customers. In the United States, located just outside of Houston, Texas, the Daikin Texas Technology Park allows Daikin to consolidate manufacturing, engineering, logistics, marketing and sales in one location. The facility is designed to better serve customers, employees, and the environment.

Additional Information

Before purchasing this appliance, read important information about its estimated annual energy consumption, yearly operating cost, or energy efficiency rating that is available from your retailer.

Table of Contents

Warranty Overview	6	Split Systems	
2023 Minimum Efficiency Standard	7	Air Conditioners	
Regional Efficiency Standards	8	DX9VC (Up to 22.5 SEER2)	104
Why Zoned Systems?	10	DX7TC (Up to 17.2 SEER2)	105
Daikin Benefits	11	DX6VS (Up to 17.2 SEER2)	106
R-32 Refrigerant	12	DX5SE (Up to 15.2 SEER2)	107
Nomenclature	13	DX4SE (14.3 SEER2)	108
Key Features and Benefits	14	DX4SQ (14.3 SEER2)	109
Single and Multi-Zone System Overview	16	DX3SE (13.4 SEER2)	110
Zoned System Features	17	DX3SQ (13.4 SEER2)	111
Innovative Control Solutions	18	Heat Pumps	
Single Zone Systems	21	DZ9VC (Up to 22.5 SEER2 & Up to 8.2 HSPF)	112
Daikin 17 series Wall-Mounted	22	DZ7TC (Up to 17.2 SEER2 & 8.2 HSPF2)	113
Daikin 19 series Wall-Mounted	26	DZ6VS (Up to 17.5 SEER2 & 8.5 HSPF2)	114 115
Daikin EMURA Wall-Mounted	30	DZ5SE (Up to 15.2 SEER2 & 7.8 HSPF2)	116
Daikin AURORA Wall-Mounted	32	DZ4SE (14.3 SEER2 & 7.5 HSPF2) DZ4SQ (14.3 SEER2 & 7.5 HSPF2)	117
Daikin AURORA Floor-Mounted	34		117
Daikin AURORA FDMQ Ducted Concealed	36	Gas Furnaces	
Daikin VISTA Ceiling Cassette	38	90% AFUE	100
Daikin LV series Wall-Mounted	40	DM97MC (Up to 97% AFUE)	120
Daikin LV series Slim-Duct Concealed Ceiling Unit	42	DC97MC (Up to 97% AFUE)	121
Daikin FDMQ Ducted Concealed Indoor Unit	44	DM96VC (Up to 96% AFUE)	122
Daikin NV series Wall-Mounted	46	DC96VC (Up to 96% AFUE)	123
Daikin LV 30/36 series Wall-Mounted	50	DM96SC-U (Up to 96% AFUE)	124
Daikin ATMOSPHERA	52	DM96TN (Up to 96% AFUE)	125
Multi-Zone Systems	55	DC96TN (Up to 96% AFUE) DM96SN / DM96SN-U (Up to 96% AFUE)	126 127
Daikin AURORA Multi-Zone Outdoor Units	58	DC96SN (Up to 96% AFUE)	127
Daikin MXS series Multi-Zone Outdoor Units	60	DC903N (Up to 92% AFUE)	129
Daikin CIRRA	62		123
Daikin RXMS series Multi-Zone Outdoor Units	64	80% AFUE	100
Multi-Zone Indoor Units Multi-Zone Combinations	68 80	DM80VC (Up to 80% AFUE)	130
		DC80VC (Up to 80% AFUE) DM80SC-U (Up to 80% AFUE)	131
VRV LIFE	83	DM80TN (Up to 80% AFUE)	132 133
Solving HVAC Challenges	84	DC80TN (Up to 80% AFUE)	134
VRV LIFE Outdoor Unit	86	DM80SN / DM80SN-U (Up to 80% AFUE)	135
CXTQ VRV A-Coil	87	DC80SN (Up to 80% AFUE)	136
Unitary Products	89	Air Handlers	130
Daikin One+ Smart Thermostat	90	DMVE (Multi-Position, Variable-Speed, Inverter-Tuned)	138
Daikin One Touch Smart Thermostat	92	DFVE (Multi-Position, Variable-Speed, Inverter-Tuned)	139
Daikin One Premium Air Cleaner	93	DMVT (Multi-Position, Variable-Speed)	140
Daikin <i>One</i> Powered Ventilator	94	AMST (Multi-Position, Multi-Speed)	141
Daikin <i>One</i> Home Air Monitor	95	MBVC (Modular Blower)	141
Daikin Fit System	96	AWST (Multi-Position, Multi-Speed)	143
Daikin <i>Fit</i> Air Conditioner and Heat Pump - DX6VS / DZ6VS	96	AWSF (Multi-Position, Multi-Speed)	144
Daikin D24V Gateway - Adaptor for Fit AC		ACSF (Multi-Position, Multi-Speed)	145
and 24V Furnace Systems	99	Coils	
Daikin Fit Air Handler - DFVE	101		146
Daikin Fit Coils - CAPEA / CAPE / CHPE	102	CAPEA / CAPE (1½-5 Tons) CAPT (1½-5 Tons)	146 147
		CAPT (11/2 – 3 TONS) CAPTA (11/2 - 31/2 Tons)	147
		ONI IN (172 - 372 10113)	140



Table of Contents (cont.)

CAPFA (1½ - 3½ Tons)	149	DRC (3 to 5 Tons – Up to 17 SEER)	190
CAPF (1½–5 Tons)	150	DRC (6 Ton – 17.1 IEER)	191
CAUFA (1½-5 Tons)	151	DRC (7½ to 12½ Ton – Up to 17 IEER)	192
CAUF (1½-5 Tons)	152	Heat Pumps	
CHPE (Horizontal "A" Coil)	153	DFH (3 to 5 Tons – Up to 14 SEER)	193
CHPF (Horizontal "A" Coil)	154	DFH (6 Tons - 14.1 IEER)*	194
CHPTA / CHPT (1½-5 Tons)	155	DFH (7½ to 10 Tons - 14.1 IEER)	196
CSCF (1½-5 Tons)	156	DRH (3 to 5 Tons Ton)	197
Packaged Units		DRH (6 Tons)	198
Air Conditioners		Gas/Electric Units	
DP3CH (13.4 SEER2)	158	DFG (3 to 5 Tons – Up to 14 SEER/13.4 SEER2)	199
Heat Pumps		DFG (6 Tons – Up to 15.5 IEER)	201
DP5HH (Up to 15.2 SEER2)	159	DFG (7½ to 12½ Tons – Up to 14.8 IEER)	202
DP5HM (15.2 SEER2)	160	DFG (15 to 25 Tons – Up to 14 IEER)	204
DP3HH (13.4 SEER2 & 6.7 HSPF2)	161	DRG (3 to 6 Tons – Up to 17 SEER)	205
DP3HM (13.4 SEER2 & 6.7 HSPF2)	162	DRG (6 Ton – 17.1 IEER)	206
Gas/Electric Units		DRG (7½ to 12½ Tons – Up to 17 IEER)	207
DP5GM (Up to 15.2 SEER2 / 81% AFUE)	163	M-Series	
DP5UM Ultra-Low NOx (Up to 15.2 SEER2 / 81% AFUE)	164	DP14CM (14 SEER)	209
DP3GM (13.4 SEER2 / 81% AFUE)	165	DP14HM (14 SEER)	210
DP3UM Ultra-Low NOx (Up to 13.4 SEER2 / 81% AFUE)	166	DP14GM / DP14UM (14 SEER, 81% AFUE)	211
Duel-Fuel		Air Conditioners	211
DP3DM (13.4 SEER2, 8.0 HSPF, 81% AFUE)	167	DX13SA (3 to 5 Tons – 13 SEER)	212
SkyAir Products	169	DX14XA (7½ & 10 Tons – 15.2 IEER)	212
FAQ_TAVJU - Wall-Mounted Unit			210
FBQ_TBVJU - DC Ducted Concealed	172 174	Heat Pumps DZ14SA (3 to 5 Tons – 14 SEER)	214
FCQ_AAVJU - Round Flow Cassette	174	DZ14XA (7½ & 10 Tons – 14.5 IEER)	214
FHQ_PVJU - Ceiling Suspended	178		213
FTQ_TAVJU - Multi-Position Air Handling Unit	180	Air Handlers	010
· · · · · · · · · · · · · · · · · · ·		DAX	216
Light Commercial Products	183	Accessories	0.10
Commercial Comfort	184	Controls, Thermostats, and Sensors	218
Air Conditioners		Curbs and Restraints Clips	219
DFC (3 to 5 Tons – Up to 14 SEER/13.4 SEER2)	186	Economizers	220
DFC (6 Tons – Up to 15.5 IEER)	187	Power Exhausts	221
DFC (7½ to 12½ Tons – Up to 15 IEER).	188	Low Ambient	222
DFC (15 to 25 Tons – Up to 14 IEER)	189	Electric Heat Kits – DB, DR, DF	223
		High Efficiency Filters	227



Table of Contents (cont.)

Crankcase Heater Kits	228	VRV EMERION, VRV IV X, VRV IV & VRV AURORA, VRV T-Se	
Hail Guard Kits	229	Water-Cooled, & VRV IV S-series – Installation Space	310
Dampers	230	VRV Accessories	312
Concentrics	231	Branch Selector Boxes	312
Misc Accessories	232	REFNET Pipe Joints	316
Light Commercial Packaged Units (DP14CM/HM/GM)	233	Hail Guard Kit	317
Split Systems – Air Conditioners/Heat Pumps	234	AHU (Air Handling Unit) Integration Kit)	318
Light Commercial Control Options	236	Control Box EKE_CBAV3-US	320
VRV Products	239	Ventilation	
What is Daikin <i>VRV</i> , Why choose Daikin?	240	FXMQ_MFVJU - 100% Outside Air Processing Unit	324
Indoor units		VAM-GVJU - Energy Recovery Ventilator	326
Indoor Units Overview	244	Controls	
FXMQ_TBVJU - HSP DC Concealed Ducted Unit	246	Individual Controllers	330
FXSQ_TBVJU - MSP Concealed Ducted Unit	248	BRC1E73 - Navigation Remote Controller	330
FXDQ_MVJU - LSP Slim Concealed Ducted Unit	250	BRC1H71W - <i>Madoka</i> Remote Controller	331
FXTQ_TAVJUA(D) - Multi-Position Air Handling Unit	252	DTST-ONE-ADA-A - Daikin <i>One</i> + Smart Thermostat	331
FXMQ_MVJU - HSP High Capacity Concealed Ducted Unit	254	BACRC-T-P01/ BACRC-TH-P01/ BACRC-THO-P01/	001
FXNQ_MVJU9 - Concealed Floor-Standing Unit	256	BACRC-THOC-P01 - Adaptive Touch Controller	331
FXFQ_TVJU - Round Flow Sensing Cassette	258	AZAI6WSCDKA - DKN Cloud Wi-Fi Adaptor	332
FXUQ_PAVJU - 4-Way Ceiling-Suspended Cassette	262	BRC4C82/BRC7E818/BRC7E83/BRC7E830 - Wireless Remote Controller	332
FXZQ_TBVJU - VISTA 2x2 Cassette	264	Advanced Multi-Zone Controllers	334
FXEQ_PVJU - Ceiling-Mounted Cassette (Single Flow)	266	DCM601B71 - intelligent Touch Manager (iTM)	334
FXHQ_MVJU - Ceiling-Suspended Unit	268	External Equipment Control	336
FXAQ_PVJU - Wall-Mounted Unit	270	DCM009A51 - <i>iTM</i> BACnet™ Client Option	336
FXLQ_MVJU9 - Floor-Standing Unit	272	750-832 - Daikin WAGO® BACnet™/IP Controller	337
DZK Zoning Kit for <i>VRV</i> Indoor Units	274	Interface Solutions	338
Outdoor units		AZAI6WSPDKC - DKN Plus Interface	338
VRV EMERION - Air-Cooled Heat Recovery	278	DCM014A51 - iTM BACnet™ Server Gateway Option	340
VRV IV X - Air-Cooled Heat Recovery	282	DCM007A51 - Web IF (HTTP) Software Option	342
VRV IV X - Air-Cooled Heat Pump	286	DMS502B71 - Interface for use in BACnet™	342
High-Efficiency All-Electric Heat Pump Hot and		DMS504C71 - Interface for use in LonWorks®	342
Chilled Water Solutions	290	DTA116A51 - DIII-Net/Modbus® Adaptor	342
VRV IV X, VRV EMERION Indoor Units 80-97% AFUE		DTA118A71 - DIII-Net/BACnet™ MS/TP	
Gas Furnace and VRV IV X, VRV A-Coil CXTQ_TASBLU	292	Communication Adaptor	342
Daikin VRV AURORA Heat Recovery	294	HERO Cloud Service and HERO Simple Edge	343
Daikin VRV AURORA Heat Pump	298	VRV Monitoring Services	345
VRV T-Series Water-Cooled Systems	302	D-NET Air Conditioning Network Service System	
VRV IV S-Series Heat Pump	306		



Outstanding Warranty Protection

The commitment and length of our limited warranties reflect the high standards of our manufacturing processes. That's why all Daikin brand products provide outstanding limited warranty protection. Why would you settle for anything less?

COMFORTABLE LIMITED WARRANTY* PROTECTION

Si	ngle and Multi-Zone Systems	SkyAir ^{†††}	SkyAir*** Packaged: Air Conditioner, Heat Pumps, Duel Fuel and Gas/Electric**							
17 series [†] , LV 30/36 ^{†††} , NV series ^{†††} Daikin <i>CIRRA</i> [†]	Daikin <i>EMURA</i> [†] , Daikin 19 series [†] , Daikin <i>AURORA</i> [†] , LV series [†] , FDMQ [†] , Daikin <i>ATMOSPHERA</i> , MXS series [†] Daikin <i>VISTA</i> [†] and RMXS [†]	All products	DP3CH, DP3HH, DP3HM	DP5HH, DP5HM	DP3GM, DP3UM	DP3DM, DP5GM, DP5UM				
JOYEAR PARTS LIMITED WARRANTY	TO JEAN DAILES UNITED WARRANT	10 YEAR PARIS LIMITED WARRANTY	DZYEÁR PÁRTS LIMITED WARRANT	OVEAR UNITED WASSAUTY WASSAUTY	LEAT DE MAIS DAMS DAMS WASHING WASHING	OVERAL LIGHTED WASSAMP				

Heat Pump	and Air Conditioners	t	Gas F	urnace ^{††}	Air Handlers and Coils ^{††}
DX9VC, DX7TC, DX6VS, DZ9VC, DZ6VS, DZ7TC, DZ4SE			DM96TN, DM97MC, DC97MC, DM96VC, DC96VC, DM80VC, DC80VC	DM96TN / DC96TN, DM96SN-U, DM96SN / DC96SN, DM92SN, DM80TN / DC80TN, DM80SN / DC80SN, DM80SN-U	DMVT, DMVE, DFVE, AWSF, AWST, ACSF, AMST, MBVC, CAPT, CAPTA, CAPFA, CAPF, CAUF, CAUFA, CHPF, CHPT / CHPTA, CAPEA / CAPE, CHPE, CSCF
12 YEAR UNIT PARTS LIMITED WASSASTY WASSASTY	SYEAR UNITED WARRANTY WARRANTY	12 YEAR PARIS LIMITED WARRANTY	HEAT LAND TO VARIOUS CONTROL OF C	HEAT SANGER DATES HEAT SANGER DATES HARDANY WASSANTY WASSANTY WASSANTY	12.VEAR PARIS LIMITED WARRANTY

Light Commercial		DOAS	VRV	VRV LIFE
DFC, DFG, DFH, DRC, DRH, DRG, DX13SA, DX14XA, DZ14SA, DZ14XA, DAX	DFG, DRG	DVS	All products	VRV LIFE
S /EAR PAIRTS III/IIID Watta.iiv	20VEAR HEAT SCHARGE INTED WASSANY	TYEAR PARTS LIMITED WARRANTY	10/YEAR PARTS LIMITED WARRANTY	12 YEAR 12 YEAR PARTS SULVETED LIMITED WARRANTY

^{*} Complete warranty details available from your local dealer/contractor or at www.daikincomfort.com. To receive the 10-Year or 12-Year Parts Limited Warranties, the 10-Year Compressor Replacement Limited Warranty, the 20-Year Heat Exchanger Limited Warranty (good for as long as you own your home), and to receive the 2-Year, 6-Year, or 12-Year Unit Replacement Limited Warranty, online registration must be completed within 60 days of installation. Additional requirements for annual maintenance are required for the 2-Year, 6-Year, and 12-Year Unit Replacement Limited Warranties. Online registration and some of the additional requirements are not required in California or Québec.

 $^{^{\}dagger}$ $\,$ If product installed in a commercial application, limited warranty period is 5 years.

th If product installed in a commercial application, limited warranty periods will differ depending on the model.

Efficiency Standards – National and Regional

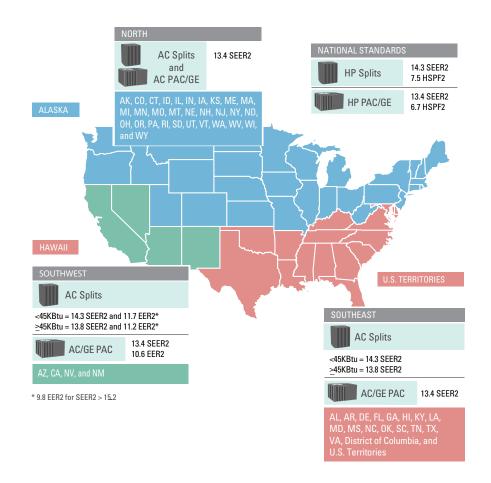
The newest U.S. Department of Energy (DOE) minimum efficiency changes go into effect on January 1, 2023, affecting all residential air conditioners and heat pumps we manufacture. The changes maintain regional standards that apply to Split System and Package Air Conditioners, with all metrics now based on the new metrics (SEER2/EER2/HSPF2). The DOE minimum efficiency standards include both national standards (which are based on date of manufacture) and regional standards (which are based on date of installation).

National Standards

- » Split system heat pumps (14.3 SEER2 / 7.5 HSPF2)
- » Single package heat pumps (13.4 SEER2 / 6.7 HSPF2)
- » Single package air conditioner (13.4 SEER2)
- » Single package gas/electric (13.4 SEER2 / 81% AFUE)

Regional Efficiency Standards

Only air conditioners (both split system and single package) are subject to regional efficiency standards. The map to the right summarizes the national and regional efficiency standards.



Efficiency Standards – National and Regional (cont.)

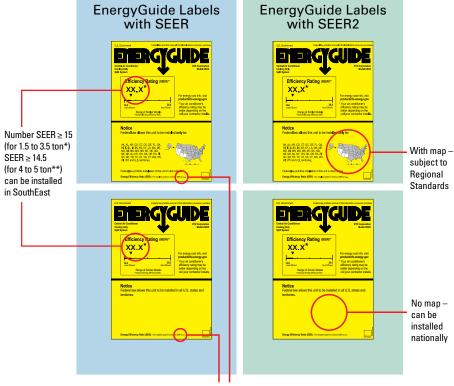
Labeling

There are two methods to help identify products subject to regional standards. The first is the EnergyGuide label that is noticeably different, with the inclusion of the map of the United States that identifies where the equipment can be installed.

The second is a separate statement that will be on the rating plate or on a label next to the rating plate called the "Install Prohibited" statement. All products subject to regional standards have both the EnergyGuide label and the Install Prohibited statement.

NOTE: The Federal Trade Commission (FTC) originally required a range of SEER be placed on Split System products subject to regional efficiency standards. However, they reversed their decision and now only a single value is listed (since mid-2017). Products in inventory may have mixed EnergyGuide labels (some having a range, others having a single value for SEER). FTC does not require re-labeling of existing product.

EnergyGuide Labels Currently In Effect



Can be installed in SouthWest EER > 12.2 if 1.5 to 3.5 ton* > 11.7 if 4 or 5 ton** > 10.2 if SEER ≥ 16

Efficiency Standards – National and Regional (cont.)

What You Need to Know as a Distributor

DOE defines a distributor as "a person (other than a manufacturer or retailer) to whom a consumer product is delivered or sold for purposes of distribution in commerce." Therefore, if you resell product for sale other than to an end user, you may be considered a distributor as opposed to a contractor or dealer (see definitions below).

Distributors are required to comply with the requirements:

- Do not knowingly sell product that will be installed in violation of regional standards.
- 2. Conduct regional standards training for all employees and customers.
- 3. Maintain records for all units subject to the regional standards for a period of 54 months. These records are to include the outdoor unit manufacturer, model number, serial number, date of purchase, date of sale, customer name and delivery address if delivered.

What You Need to Know as a Contractor/Dealer

As a contractor or dealer, you will also be required to adhere to requirements of the DOE HVAC Regional Standards Enforcement Rules. DOE has defined a contractor as "a person (other than the manufacturer or distributor) who sells to and/or installs for an end user a central air conditioner subject to regional standards." DOE has defined a dealer as "a type of contractor, generally with a relationship with one or more specified manufacturers."

The contractor/dealer requirements include the following:

- 1. Do not knowingly install product that is in violation of regional standards.
- 2. Conduct regional standards training for all employees.
- 3. Maintain records for all units subject to the regional standards for a period of 48 months. These records to include the indoor and outdoor unit manufacturer and model number, outdoor unit serial number, distributor purchased from, date and address of installation.

Also important is that DOE defines "installation of a central air conditioner" as "the connection of the refrigerant lines and/or electrical systems to make the central air conditioner operational."

Enforcement

Enforcement of the standards will be at least partially via complaints registered with the DOE. DOE has set up an email for reporting suspected violations directly to them at EnergyEfficiencyEnforcement@doe.gov, or suspected violations can be reported by phone, at (202) 287-6997.

All verified violations will require remediation and can result in stiff fines. Notices of Violation will be posted publicly by the DOE. Further, if a distributor or contractor/dealer is found to routinely violate the standards, manufacturers can be prohibited from selling products to that party.

Contractors, dealers and distributors should be aware that the DOE may request copies of documentation proving product sales and installations are in compliance. Records requested by DOE must be provided within 30 days.

Questions

Questions about the efficiency standards can be emailed to RegionalStandardsQuestions@daikincomfort.com.

IMPORTANT NOTE:

The information provided is a summarized overview and is not intended to provide a complete description of the DOE Regional Standards. For more information regarding the DOE Regional Standards and the enforcement of these standards, please visit: www.energy.gov/gc/legal-resources/ office-assistant-general-counsel-enforcement/regional-standards-enforcement



Why Zoned Systems?

DAIKIN HAS A FOCUS AND TRACK RECORD OF QUALITY

With almost 100 years of HVAC history since its founding, Daikin has created a global indoor comfort revolution with innovative new technologies and products that have brought firsts to the world. From the introduction of new compressor designs or new ways to precisely control refrigerant flow, Daikin strives to be a global leader by investing in technology. We bring this same focus on innovation to North America, applying our portfolio of product features from around the world to meet the unique or specialized applications we face in North America homes and businesses.

Optimal design and comfort for the or the whole home & light commercial applications

Integrated design

Daikin indoor single and multi-zone units offer homeowners a discreet, modern design. The unit's smooth curve blends beautifully with the wall resulting in an unobtrusive presence that matches virtually all interior décors.

Efficient and smart

Inside the single and multi-zone system is a highly intelligent system, with innovative features designed to reduce power consumption. Some units offer whisper-quiet performance down to 19* db(A) to further to your sense of comfort.

Intelligent eye

The intelligent eye occupancy sensor, available on select models, controls comfort and conserves energy. If the room is empty for 20 minutes it changes the set point to start saving energy. As soon as someone enters the room, it immediately returns to the original setting. Regular use of this feature can provide additional energy savings of up to 20% or more compared to units without this feature.


Daikin single and multi-zone systems offer dealers:

- » High-quality, energy-efficient comfort solutions
- » Opportunities to spend less time on installations and more time with new customers
- » Differentiated product offerings that deliver improved customer satisfaction
- » Outstanding limited warranties** and reduced call backs
- *On SL fan speed in cooling mode

*Asuresm

Adds value to homeowner's purchase. Provides the homeowner peaceof-mind that they have protected their investment and guaranteed their comfort system for the terms of their agreement against unplanned repair bills.

*See inside back cover for more information.



As an innovation leader, Daikin is laying the foundation for next generation technology with multiple cutting-edge core technologies. Forbes Magazine recognized Daikin as an innovation leader,



putting Daikin on its list of the 100 Most Innovative companies in the world.

Source: www.forbes.com

** Complete warranty details available from your local distributor or manufacturer's representative or at www.daikincomfort.com

A full range of styles and options for every home, and every room

Daikin single and multi-zone systems are an ideal solution to displace traditional systems in primary living spaces or for refurbishing and remodeling additional spaces. They have a modern design and are extremely quiet in operation.

Our heat pumps are all-in-one heating and cooling solutions, meaning comfortably warm in winter and cool in summer.

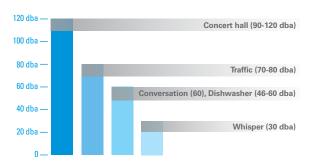
Smart Inverter Technology

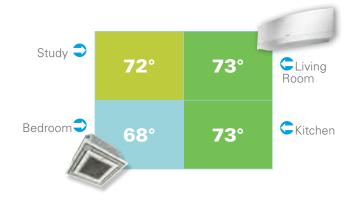
Daikin's inverter technology is a true innovation in the field of climate control. The principle is simple: inverters adjust the power used to suit the actual requirement – no more, no less! Single & multi-zone systems deliver the capacity required to maintain desired room conditions, typically reducing energy consumption by up to 30% or more compared to traditional fixed-speed ducted systems. This technology minimizes temperature fluctuations and provides continuous cooling and heating comfort.

Whisper Quiet

Daikin systems feature low indoor and outdoor operating sound pressure levels - indoor sound pressure levels as low as 19* decibels (dB(A)) and outdoor sound pressure levels as low as 43* dB(A).

*On SL fan speed in cooling mode.





Advanced Filtration

Long life, washable filters.

Heating Performance

Daikin systems provide heating performance with single and multi-zone Heating Seasonal Performance Factor's (HSPF's) as high as 13.8, making Daikin systems efficient and effective even in extreme environments.

THE NEXT GENERATION OF DAIKIN HVAC SYSTEMS USING R-32 REFRIGERANT

R-32 Refrigerant: Proven. Easy. Efficient. Available. The Right Choice to Replace R-410A.



Daikin is leading the industry with the switch to the next generation of refrigerants that have a lower Global Warming Potential (GWP) than

R-32 is the A2L refrigerant that's widely used around Perhaps most importantly, R-32's excellent the world today, making R-32 the easy choice and the proven global standard.

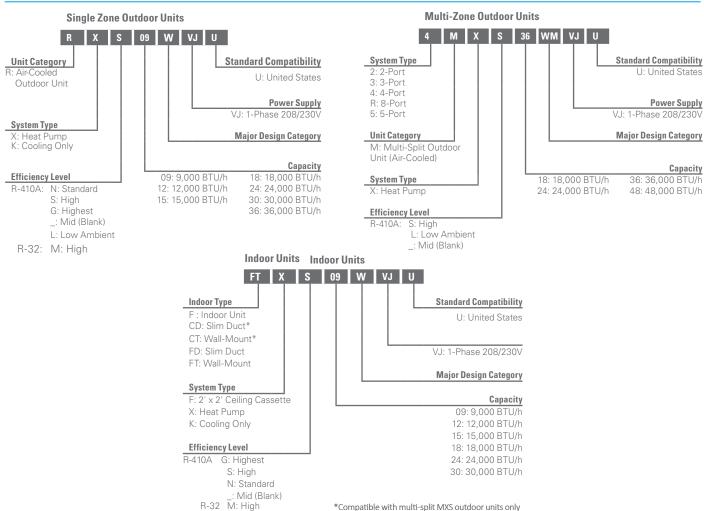
In addition, R-32 is the only pure, single-component refrigerant slated to replace the high GWP refrigerant, R-410A. Unlike blended refrigerants, which can change composition, R-32 is easy to top off or clean and reuse on-site. It's also easy to reclaim and reuse off-site with a simple cleaning process.

thermodynamic properties allow systems to be up to 12% more efficient than R-410A. Additionally, because R-32 has a GWP of 675 and requires less charge in certain systems, direct emissions from those systems can be up to 80% lower than similar R-410A systems. The result? Fewer greenhouse gas emissions that contribute to climate change, based on Daikin studies.

R-32 is focused on four main elements:


Proven	Efficient	Easy	Available
» Globally accepted	 Excellent thermodynamic properties Reduced indirect emissions vs. R-410A Can consume less electricity over the lifetime of the equipment vs. R-410A 	 » Pure, single-component refrigerant » Easy to top off, or clean and reuse on-site » Easy to reclaim and recycle 	 » Adopted in over 90 countries » A component in R-410A » Non-proprietary

Single and Multi-Zone Systems



Sky_Air

Single-Zone Systems



Key Features and Benefits

Superior Comfort Control

Indoor Unit Quiet Operation.



Sound levels are reduced by 2-3 decibels (dB) from the low fan speed for quieter and gentler heating and cooling.

Outdoor Unit Quiet Operation.



Outdoor unit sound levels can be reduced by 3dB for times when quieter operation is needed.

Intelligent Eye.



The intelligent eye is an infrared sensor with the ability to sense movement in the room. When you are in the room, the air conditioner operates normally.

If you leave the room for more than 20 minutes the air conditioner automatically changes to an energy-saving operation. Using the intelligent eye, savings of up to 20% in cooling and up to 30% in heating can be achieved compared to units without this feature.

Automatic Operation.



For unattended year-round comfort, this function allows the unit to automatically switch between heating and cooling modes as required. (heat pumps types only)

Program Dry Function.



This gives priority to reducing the level of humidity in the room rather than room temperature.

Auto Fan Speed.



To reduce operating sound and power consumption, the fan speed is automatically controlled by the micro-processor to suit the controller setting and

prevailing room temperature.

Hot Start.



When the heating operation starts or when the unit changes from cooling to heating there is no cold draft released into the room.

Hybrid Cooling.



Dehumidifies efficiently even in low cooling loads, and maintains dehumidification effect after the target temperature is reached.

Cold Climate

Daikin AURORA Models.



These systems have been designed to deliver effective heating performance to ambient conditions as low as-13°F WB (-25°C WB).

Low Ambient Cooling.



System is able to operate in cooling mode below 0°F DB (-17.7°C DB) outside temperature with field settings and/or optional accessories.

Lifestyle

Econo Mode.



Limits the maximum operating current and power consumption of the outdoor unit by approximately 30% during start-up. This saves energy and reduces the load on the electrical circuit when multiple electrical devices are used simultaneously.

Powerful Operation.



Pushing the POWERFUL button on the remote control gives you a boost in cooling or heating power for a 20-minute period, even if the unit is already operating at high capacity.

Remote Controller with Back-lit Display.



Features a back-lit LCD and luminescent control buttons, allowing for easy viewing in dimly lit rooms.

Indoor Unit On/Off Switch.



A convenient on/off switch on the indoor unit allows you to start up the system even if you have misplaced the remote control or the remote control batteries are exhausted.

Simplified Maintenance.



The indoor unit has been re-designed for easier removal of the drain pan, blower wheel, and indoor fan motor (compared to other wall-mounted units).

Comfortable Airflow

Wide Angle Louvers.



Smoothly curved wide-angle louvers provide wide airflow coverage for effective heating and cooling no matter where the indoor unit is placed within

the room.

Draft Reduction.



This system directs warm air to the floor in winter and cool air across the room in summer for optimal efficiency and comfort. The large flap governs airflow direction while the small flap (or diffuser) swings, producing fine air currents that help circulate the air around the room.

Comfort Mode.



Comfort Mode operation improves comfort. When cooling, the flap positions itself horizontally to keep cold airflow from being blown directly onto the body. When

heating, the flap turns vertically downwards to drive warm air to the bottom of the room.

Key Features and Benefits

ECO+



An intelligent feature that ensures optimum energy consumption while fulfilling basic human comfort needs. Once activated, set temperature will be adjusted

automatically to an optimum energy consumption level.

Vertical Auto-Swing (up and down).



The vertical auto swing automatically sweeps the air across the room in an up and down motion. When the unit is switched off, the louvers close automatically.

Horizontal Auto-Swing (left and right).



Automatically moves to ensure an even distribution of air throughout a room.

3-D Airflow.



Combines vertical and horizontal auto-swing to circulate cool/warm air to the corners of large spaces.

Worry Free

Auto-Restart.



The unit memorizes the operation mode, airflow and temperature settings. Should there be a power failure when the unit is in operation, it will automatically return

to the same operating conditions when the power is restored.

Self-Diagnosis.



In the event that a problem develops with the unit, malfunction codes can be displayed on the liquid crystal panel of the remote control for fast and easy

fault diagnosis.

Anti-Corrosion.



The special anti-corrosion coating on the outdoor unit heat exchanger provides resistance to salt damage and atmospheric corrosion.

Blue Fin Protection.



The hydrophilic coated fin ensures the condensate water moves easily to the drain pan — thus enhancing the cleanliness and lifespan of the cooling coil.

Comfortable and Clean

Titanium Apatite Photocatalytic Air-Purifying Filter.



This filter combines the air-purifying filter and titanium apatite photocatalytic deodorizing filter in a single highly effective unit. The filter can last for up

to three years without replacement if washed once every six months.

CLEAN Operation.



The CLEAN function dries the interior of the indoor unit to reduce the amount of condensation present. When COOL or DRY operation is performed, condensation may occur inside the air conditioner. It is recommended to dry the inside of the air conditioner using CLEAN operation.

Wipe-Clean Flat Panel.



The flat panel models can be cleaned with only the single pass of a cloth across their smooth surface. The flat panel can also be easily removed for more

thorough cleaning.

Timers

24-Hour On/Off Timer.



The timer can be preset to start and stop the air conditioner at any time within a 24-hour period. Once the times are set, the air conditioner can be operated for a period by simply pressing the ON or OFF timer buttons.

Weekly Timer.



The weekly timer function makes it easy to enter up to four settings per day for each day of the week. The weekly timer function not only allows you to program on and off time, but also the desired temperature.

Night Set Mode.



Through the use of the 'Timer-OFF Circuit', the preset room temperature gently rises in cooling or falls in heating before the unit stops. This energy-saving

feature allows you to sleep comfortably without feeling a sudden change in the room temperature, while at the same time saving energy.

Keeping Warm

Quick Warming Function.



Prevents the compressor from pumping liquid refrigerant in low-ambient conditions. (Heat pumps only)

Automatic Defrosting.



Sensor performs automatic defrosting of the outdoor heat exchanger if necessary, ensuring optimum heating performance. (Heat pumps only)

Intelligent Defrost Mode

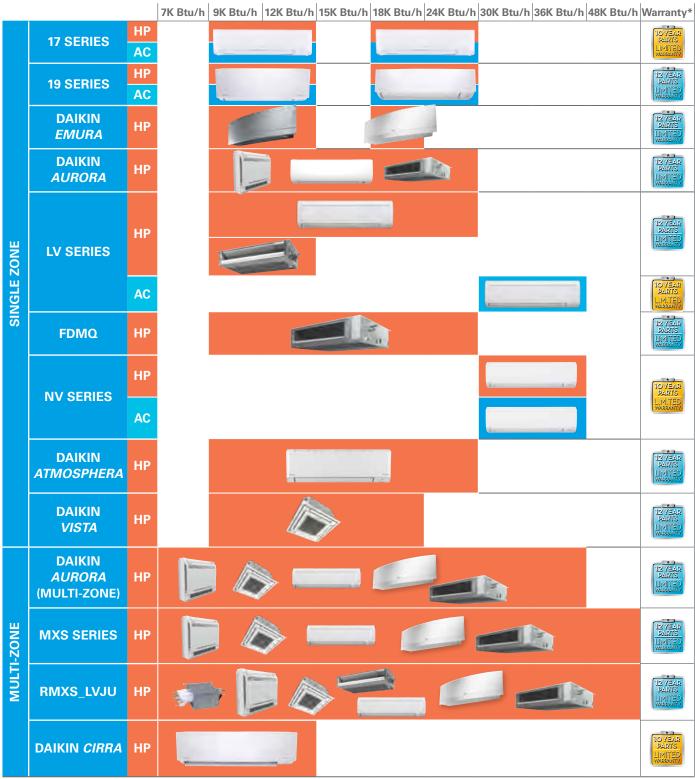


The outdoor unit will enable this mode to help prevent frost/ice from building up in cold climate conditions. It will also help with longer heating operation time for additional comfort for occupants (compared to HVAC systems without

this function).



Single and Multi-Zone System Overview



^{*} Complete warranty details available from your local dealer/contractor or at www.daikincomfort.com. To receive the 10-Year or 12-Year Parts Limited Warranty, online registration must be completed within 60 days of installation. Online registration is not required in California or Québec.

If product installed in a commercial application, limited warranty period is 5 years.

Zoned System Features

Mo	del Fa del S oor Ty	eries	FTKB_AX • 17 Series Cooling Only	FTK_AX • 19 Series Cooling Only	FTXB_AX • 17 Series HP	FTX_AX • 19 Series HP	FTX_NM AURORA • Wall-Mount	FDXS_LV LV Series Low Static Concealed	FTXS_LV LV Series Wall-Mount	FTXG_H	FTXM_V** • ATMOSPHERA	FVXS_N • Floor Mount	CDXS_LV • Multi-Zone Concealed	FDMQ_R Concealed Ducted	CTXS_LV • Multi-Zone Wall-Mount	FTXR_T • Emura	FFQ_0 • Vista Cassette	FTX_U • NV Series Wall-Mount	CTX_A CIRRA Multi Wall-Mount
3		Draft Reduction							=	-	-				-	-		-	
Comfortable Airflow	WIDE ANGLE	Wide Angle Louvers				•			•										
ble A	No.	Vertical Auto Swing (up and down)		-		-			•	-		-					-		-
orta	P	Horizontal Auto Swing (left and right)							•										
Jm o	3-D	3-D Airflow							=										
		Comfort Mode					-		-										
	7	Indoor Unit Quiet Operation		-		-	-	•	-		•	-	•						
Superior Comfort Control	6	Outdoor Unit Quiet Operation						-	=		=	=	-		=	-		-	
t Co	EYE	Intelligent Eye														-			
nfor	(<u>A</u>)	Automatic Operation				-	-		-			-	-	-			-		
S		Program Dry Function		-		-		-				-	-	-			-		-
erio	a ll	Hybrid Cooling									•								
Sup	S.	Auto Fan Speed							-					■ †			■ †		
		Hot Start				-	-	-	-			-	-	-			-		
an		Titanium Apatite Photocatalytic Air Purifying Filter		-	-	-				-		-				-			-
Comfortable and Clean		Wipe Clean Flat Panel							-		•	•							•
Son a	氚	CLEAN operation																	
		ECO+		-		-													-
	7	Econo Mode					-		=			-							
	(3)	Simplified Maintenance																	
Lifestyle	æΩs	Powerful Operation		-		-		-				-	-		•	-			-
Lifes	BACK	Remote Controller with Back-lit Display				-	-	-	-			-	-	■ †			■ †		-
	F	LCD Wireless Remote Control		-		-				•		-							•
	<u>\$</u>	Built-In Wi-Fi									-								-
		Wi-Fi with additional adaptor		-		•		-				-	-	-			-		
Š	(a)	24 Hour On/Off Timer				-		-			-	-	-	■ †	-	-			
Timers	9	Weekly Timer							=		-	-				-			
		Night Set Mode		•		-		-	-			-	-						
Worry Free	7 7 1 1 1 1 1 1 1 1 1 1 1 1 1 1 1 1 1 1	All Daikin Systems: Auto Restart, Blue Fin Protection, Self Diagnosis, Anti-Corrosion, Smart Inverter, Designed for North America"	•	•	•	•	•	•	•	•	•	•	•	•	•		•	•	•
date		Daikin <i>AURORA</i> Models																	
Cold Climate		Low Ambient Cooling*				-				-	-	-				-	-		-
	小米水	Latt. Milotott Goothing																	

[†] With wired remote controller *May require field settings and/or optional accessories. See engineering manual for specific information.

[■] When connected to Daikin AURORA Multi-Zone System



^{**}Not available in all markets. Check with local distributor

Control from Anywhere

Innovative Controls Solutions



Navigation Remote Controller (Wired) (BRC1E73)



The Navigation Remote Controller offers scalable control architecture optimized for Daikin FFQ, FDMQ single zone, multi-zone and SkyAir systems. The wall-mounted controller features a back-lit LCD display as well as intuitive menus. The menu displays are available in English, French, or Spanish languages.



Hand-held Wireless Controller

Hand-held controllers, included with most indoor units, provide flexible control of Daikin single and multi-zone systems including: temperature control, operating modes, weekly programming, and more.



Easy-to-use

User-friendly interface makes it easy to set up a personalized program, adjust settings, and make adjustments anytime, anywhere.



Nature

Save money on utility bills and reduce energy consumption (as compared to non-scheduled systems) with the weekly schedule.

DKN App for Wi-Fi control of your Single & Multi-Zone System*



It can happen to anyone. You forgot to change the temperature of your heat pump system or air conditioner before leaving the house or you will be delayed returning home and wish to avoid needlessly heating or cooling your home. What in the past would have resulted in wasted energy is no

longer a problem? With the DKN App, you are always in control. You can use your tablet or smartphone to access your Daikin system via the internet. Fault conditions can also be detected remotely, allowing a quick response to problems.



Requires AZAI6WSCDKA or AZAI6WSC DKB Wi-Fi adaptors or AZAI6WSPDKC DKN Plus Interface depending on the

Functions accessible via the DKN App



Auto Mode – Your Daikin system will change between cooling or heating to maintain the desired temperature range.



Fan Mode - The indoor unit fan will run to circulate the air in the space without cooling or heating



Heating Mode – Your Daikin system will only run in heating mode to maintain the desired heating temperature



Cooling Mode – Your Daikin system will only run in cooling mode to maintain the desired cooling temperature



Dry Mode - Your Daikin system will continually work to dry the air without affecting the temperature in the space



Schedule – Adjust or set a schedule remotely

Control from Anywhere

Innovative Control Solutions (cont'd)

Daikin One+ Smart Thermostat



The Daikin *One*+ Smart Thermostat is now available for select single and multizone indoor unit models. With the new translation adaptor, connecting the Daikin *One*+ Smart Thermostat provides several user features including remote monitoring, control and geofencing using the Daikin *One* home app, *Google*, and *Amazon* voice assistants. Learn more at www.daikinone.com.

** Note that the a handheld remote should not be used together with the Daikin *One*+ Smart Thermostat.

Daikin Madoka Remote Controller



Daikin is pleased to introduce the *Madoka* remote controller for the North American *VRV*, *SkyAir*, and Single and Multi-zone indoor units. The *Madoka* features a sleek and stylish design with an intuitive interface including touch button control. It retains advanced functions

for indoor unit control. It can be commissioned and managed with ease through a Bluetooth® configuration app or via the onboard menus. The *Madoka* provides 3 configurable display modes: Text (default), Icon, and Scale to help meet project and occupant needs. Learn more at www.daikinac.com.

Award-winning design.
Madoka earned an IF
design award and Red
Dot Product Design Award
for its innovative design.







Madoka Quick Set App Available for download on iOS and Android devices.





Coming Soon!

Daikin Adaptive Touch Controller



The Daikin Adaptive Touch Controller (ATC) is used to control FDMQ & FFQ indoor units with advanced and configurable control logic. The ATC comes in 4 different models with a built-in temperature sensor, humidity sensor, CO_2 sensor, and occupancy sensor.

The ATC will also provide analog input, analog output, digital input, and digital output terminals to monitor auxiliary sensors and control auxiliary equipment. The built-in sensors can be combined with advanced logic to create actionable tasks based upon the sensor values. The ATC controller can be integrated with a compatible building management system (BMS) using BACnetTM MS/TP.

Daikin DKN Plus Interface



The new Daikin DKN Plus Interface (AZAI6WSPDKC) enables the energy-efficient control of Daikin air conditioners by a third-party thermostat or an automation system. With this interface, third party devices or systems

can control the *SkyAir* indoor units through the DKN Cloud NA App via Wi-Fi, Cloud API, Modbus®, BACnet™ MS/TP, or thermostat relay contacts. This interface can be commissioned easily through the DKN Cloud NA app via Bluetooth® Low Energy (BLE). Learn more at www.daikinac.com.

Daikin SplitXpress Selection Tool

The new interactive *SplitXpress* mobile app and website provide a complete product selection tool to streamline system selection for single and multizone projects. Users can create equipment selections and add accessories / pricing details to quickly share quotes with customers. Available for free on the *App Store* (iOS) and *Google Play* (Android), and at https://splitxpress.daikincity.com.













Daikin 17 series

Wall-Mounted Cooling Only & Heat Pump 17 SEER | 9 HSPF

COMFORTABLE LIMITED WARRANTY* PROTECTION



* Complete warranty details available from your local dealer/contractor or at www.daikincomfort.com. To receive the 10-Year Parts Limited Warranty, online registration must be completed within 60 days of installation. Online registration is not required in California or Québec. The duration of warranty coverages in Texas differs in some cases. If product installed in a commercial application, limited warranty period is 5 years.

Daikin 17 series is available in both cooling only and heat pump configurations to offer a stylish design at an outstanding value. Wall-mounted units are simple to install and can placed subtly, high on a wall, where they do not detract from your décor and operate very quietly.

Standard Features

- » Energy Efficient 17 SEER, 9 HSPF, up to 11 EER – Variable-Speed, Inverter, Compressor
- » Cooling Range: 50° 115°F
- » Heating Range: 5° 65°F
- » Indoor Sound Pressure as low as 22 dB(A)
- » Outdoor Sound Pressure as low as 46 dB(A)
- » ECO+
- » Titanium Apatite Photocatalytic Air Purifying Filter
- » Powerful Operation Mode
- » Wireless Remote Controller
- » Auto Changeover (Heat Pump Only)
- » Auto Fan Speed Control
- » Self-Diagnostics with Digital Display
- » Auto-Restart after Power Failure
- » Anti-Corrosion Heat Exchanger Treatment
- » Quick warming function (Heat Pump)
- » Automatic defrosting (Heat Pump)



IDEAL SOLUTIONS FOR:

- > Renovations, remodeling and new construction
- Sun rooms, basements, attics, garages, hot or cold rooms, and more
- Rooms where floor space comes at a premium or is not available for other application
- > Ceiling void or attic does not allow for a viable duct run option
- Cooling Only models are an excellent value for space not requiring heating



ECO+ – An intelligent feature that ensures optimum energy consumption while fulfilling basic human comfort needs. Once activated, set temperature will be adjusted automatically to an optimum energy consumption level



Auto-Restart – The unit memorizes the operation mode, airflow and temperature settings. Should there be a power failure when the unit is in operation, it will automatically return to the same operating conditions when the power is restored.



Titanium Apatite Photocatalytic Air Purifying Filter – This filter combines the air-purifying filter and titanium apatite photocatalytic deodorizing filter in a single highly effective unit.



Blue Fin Protection – The hydrophilic coated fin ensures the condensate water moves easily to the drain pan — thus enhancing the cleanliness and lifespan of the cooling coil.



Powerful Operation Mode – Pushing the POWERFUL button on the remote control gives you a boost in cooling or heating power for a 20-minute period, even if the unit is already operating at high capacity.

Daikin 17 seriesWall-Mounted Cooling Only 17 SEER | Up to 11 EER





Model	Indoor	Unit	FTKB09AXVJU	FTKB12AXVJU	FTKB18AXVJU	FTKB24AXVJU								
Wodel	Outdoo	r Unit	RKB09AXVJU	RKB12AXVJU	RKB18AXVJU	RKB24AXVJU								
Capacity Rated		Btu/h	8,800	11,000	18,000	21,200								
(Min. ~ Max.)		Dtu/II	4,400 - 10,200	4,400 - 13,000	4,300 - 21,200	6,000 - 22,200								
Moisture Removal		gal/h	_	_	_	_								
EER Rated			11	8.5	10.5	11								
SEER					17									
	Liquid			Ø 1/4 (Ø 6.4)										
Piping Connections	Gas	in. (mm)	Ø 3/	8 (Ø 9.5)	Ø 1/2 (Ø 12.7)	Ø 5/8 (Ø 15.9)								
	Drain	1 [J	Ø 3/4 (Ø 19.0)									
Max. Interunit Piping Length			65-	5/8 (20)	98-1/2	(30)								
Max. Interunit Height Difference		ft. (m)			32-13/16 (10)									
Chargeless		1 [25 (7.6)									
Amount of Additional Charge of F	Refrigerant	oz/ft (g/m)			0.21 (20)									
Operating Range - Cooling		°F DB			50° – 115°F									
Indoo	r Unit		FTKB09AXVJU	FTKB12AXVJU	FTKB18AXVJU	FTKB24AXVJU								
	Н		330 (9.3)	360 (10.2)	430 (12.2)	555 (15.7)								
Airflow Rate	M	cfm (m³/min)	272 (7.7)	282 (8.0)	374 (10.6)	486 (13.8)								
Alfilow hate	L	1 cim (m³/min)	215 (6.1)	232 (6.6)	318 (9.0)	405 (11.5)								
	SL	1 [165 (4.7)	165 (4.7)	274 (7.8)	336 (9.5)								
Fan	Speed	Steps		5 St	teps, Quiet, Auto									
Air Direction Control			Horizontal, Downward											
Air Filter				Ti	tanium Apatite									
Dimensions		in.		35-1/16 × 8-1/4	12-5/8 × 46-1									
$(H \times W \times D)$		(mm)	(297 ×	891 × 210)	(321 × 117	2 × 241)								
Weight		lbs. (kg)	20	(9.1)	31 (1	4)								
Sound Pressure Level (H / M / L /	SL)	dB(A)	42 / 35 / 30 / 23	42 / 35 / 32 / 22	40/37/35/32	47 / 44 / 41 / 37								
Outdo	or Unit		RKB09AXVJU	RKB12AXVJU	RKB18AXVJU	RKB24AXVJU								
Compressor	Motor Output	W			_									
Defriesrent	Тур	е			R-410A									
Refrigerant	Charge	lbs. (kg)	1-5/8 (.74)	2-1/5 (1)	2-3/4 (1.3)	3-1/5 (1.5)								
A: (I D)	Н	6 / 2/ : \	900 (25.5)	730 (20.7)	1690 (47.9)	1796 (50.9)								
Airflow Rate	SL	cfm (m³/min)	_	_	_	_								
Dimensions		in.	21-5/8 × 25	-15/16 × 10-3/4	25-11/16 × 33-11/16 × 12-15/16	29-11/16 X 33-11/16 X 12-15/16								
$(H \times W \times D)$		(mm)	(549 ×	659 × 273)	(652 × 856 × 329)	(754 x 856 x 329)								
Weight		lbs. (kg)	53 (24)	57 (26)	82 (37)	97 (44)								
Sound Pressure Level	Н	dB(A)	46	48	53	52								

Unit Cor	nbination		Power Supply			Compressor	OFN	Л	IFM	
Indoor Unit	Outdoor Unit	Hz - Volts	Voltage Range	MCA	MOCP	RLA	W	FLA	W	FLA
FTKB09AXVJU	RKB09AXVJU	60 - 208	Min. 187 V Max. 253 V	6.95	15	6.75	41	0.19	18	0.20
		60 - 230								
FTKB12AXVJU	RKB12AXVJU	60 - 208 60 - 230	Min. 187 V Max. 253 V	7.7	15	7.5	41	0.19	18	0.20
FTKB18AXVJU	RKB18AXVJU	60 - 208	Min. 187 V Max. 253 V	13.2	20	13	61	0.5	40	0.24
FINDIBANVJU	NNDTOANVJU	60 - 230	IVIIII. 167 V IVIAX. 233 V	13.2	20	13	01	0.5	40	0.24
FTKB24AXVJU	RKB24AXVJU	60 - 208	Min. 187 V Max. 253 V	13.2	20	13	61	0.5	40	0.24
IIINDZ4AVVOO	TINDZ4AAVJU	60 - 230	IVIIII. 107 V IVIdX. 200 V	13.2	20	13	UI	0.0	40	0.24



Daikin 17 series

Wall-Mounted Heat Pump 17 SEER | 9 HSPF





	Indoor Unit FTXB09AXVJU FTXB12AXVJU FTXB18AXVJU FTXB24AXVJ								AXVJU						
Model	Out	door Unit	RXB09		RXB12		RXB18			AXVJU					
	Out	uoor onit	Cooling	Heating	Cooling	Heating	Cooling	Heating	Cooling	Heating					
Capacity Rated		Btu/h	8,800	9,400	11,000	11,300	18,000	17,900	21,200	21,200					
(Min. ~ Max.)		Dtu/II	4,400 - 10,200	4,400 - 13,600	4,400 - 13,000	4,400 - 16,200	4,300 - 21,200	4,000 - 22,500	6,000 - 22,200	4,100 - 27,300					
Moisture Removal		gal/h	_	_	_	_	_	_	_	_					
COP Rated			3.				.3		-	.7					
EER Rated			1	1	8	.5).5	11						
SEER							7								
HSPF	Tir er		9 Ø 1/4 (Ø 6.4)												
Distance Commentions	Liquid	in. (mm)		Ø 2./0	(O, O, E)	Ø 1/4		0(10.7)	Q F /0 /	0(100)					
Piping Connections	Gas Drain	In. (mm)		<u> </u>	(Ø 9.5)	M 2 / / /	Ø 1/2 (Ø 19.0)	0 12.7)	W 5/8 (Ø 15.9)					
Max. Interunit Piping Lo				65-5/	8 (20)	W 3/4 (D 13.0)	98_1	/2 (30)						
Max. Interunit Height D		ft. (m)		00-0/	0 (20)	32-13/	16 (10)	30-17	2 (30)						
Chargeless	71110101100	16 (,					(7.6)								
Amount of Additional C	Charge	oz/ft.					,								
of Refrigerant	9=	(g/m)				0.21	(20)								
Operating Range - Cool	ling	°F DB				50° –	115°F								
Operating Range - Hear		°F WB		5° – 65°F											
Indo	or Unit		FTXB09	AXVJU	FTXB12	AXVJU	FTXB18	AXVJU	FTXB24	AXVJU					
	Н		330	(9.3)	360	10.2)	430 (12.2)	435 (12.3)	555 (15.7)	580 (16.4)					
Airflow Rate	M	cfm (m³/min)	272		282		374 (10.6)	486	13.8)					
Allilow hate	L	CIIII (III-7111111)	215			(6.6)	318			11.5)					
	SL		165	(4.7)	165		274	(7.8)	336	(9.5)					
Fan	Speed	Steps	5 Steps, Quiet, Auto												
Air Direction Control			Horizontal, Downward												
Air Filter				44 44 (40 0)	1/10 01/1	Titanium Apatite 16 × 8-1/4 12-5/8 × 46-1/8 × 9-1/2									
Dimensions (H × W × D)		in. (mm)		11-11/16 × 38 (297 × 89	5-1/16 × 8-1/4				i-1/8 × 9-1/2 172 × 241)						
Weight		lbs. (kg)		(Z37 × 0)					(14)						
Sound Pressure Level		1 0/							Ì						
(H / M / L / SL)		dB(A)	42 / 35 /	/ 30 / 23	42 / 35	/ 32 / 22	40/37/	35 / 32	47 / 44	/ 41 / 37					
Outd	oor Unit		RXB09	AXVJU	RXB12	AXVJU	RXB18	AXVJU	RXB24	AXVJU					
Compressor	Motor Output	W				-									
Definement		Туре				R-4	10A								
Herrigerant	Refrigerant Charge lbs. (kg)		1-5/8	(.74)	2-1/	5 (1)	2-3/4	(1.3)	3-1/5	(1.5)					
Ai-fl D-4-	Н		900 (25.5)	730	(20.7)	1690	(47.9)	1796 (50.9)						
Airflow Rate	SL	cfm (m³/min)	_ _		_	_	_	_	_ _						
Dimensions	1 02	in.		21-5/8 × 25-1	5/16 × 10-3/4		25-11/16 × 33-1	1/16 × 12-15/16	29-11/16 x 33-11/16 x 12-15/1						
$(H \times W \times D)$		(mm)		(549 × 6			(652 × 85		(754 x 856 x 329)						
Weight		lbs. (kg)	53 ([24]	57	(26)	82	(37)	97	(44)					
Sound Pressure Level	Н	dB(A)	4	6	4	8	5	3	5	2					
*Applicable to heat numn	madala anlı.	oforto installation													

^{*}Applicable to heat pump models only, refer to installation manual for more details.

Unit Com	Unit Combination			Power Supply				M	IFM	
Indoor Unit	OUTDOOR UNIT	Hz - Volts	Voltage Range	MCA	MOCP	RLA	W	FLA	W	FLA
FTX09AXVJU	RX09AXVJU	60 - 208 60 - 230	Min. 187 V Max. 253 V	12.1	15	8.5	41	0.36	38	0.3
FTX12AXVJU	RX12AXVJU	60 - 208 60 - 230	Min. 187 V Max. 253 V	12.2	15	8.5	41	0.47	38	0.36
FTX18AXVJU	RX18AXVJU	60 - 208 60 - 230	Min. 187 V Max. 253 V	18.3	20	10.8	128	0.99	35	0.5
FTX24AXVJU	RX24AXVJU	60 - 208 60 - 230	Min. 187 V Max. 253 V	18.3	20	12	128	1	35	0.5



Daikin 19 series

Wall-Mounted Cooling Only & Heat Pump Up to 19 SEER | Up to 10 HSPF

COMFORTABLE LIMITED WARRANTY* PROTECTION



* Complete warranty details available from your local dealer/contractor or at www.daikincomfort.com. To receive the 12-Year Parts Limited Warranty, online registration must be completed within 60 days of installation. Online registration is not required in California or Québec. The duration of warranty coverages in Texas differs in some cases. If product installed in a commercial application, limited warranty period is 5 years.

Daikin 19 series is available in both cooling only and heat pump configuration to offer advanced features and energy savings. Wall-mounted units are simple to install and can placed subtly, high on a wall, where they do not detract from your décor and operate very quietly. Daikin 19 series is offered with an outstanding 12-year limited warranty* for additional peace of mind.

Standard Features

- » Energy Efficient Up to 19 SEER, up to 10 HSPF, up to 12.5 EER – Variable-Speed, Inverter, Compressor
- » Cooling Range: 50° 115°F (Extended operation to -4° - 115°F with facility setting and air adjustment grille)
- » Heating Range: 5° 65°F
- » Indoor Sound Pressure as Low as 19* dB(A)
- » Outdoor Sound Pressure as Low as 46 dB(A)
- » Washable Air Filter
- » Program Dry Function
- » ECO+ Mode
- » Titanium Apatite Photocatalytic Air Purifying Filter
- » Powerful Operation Mode
- » Backlit Wireless Remote Controller
- » Auto-Changeover (Heat Pump Only)
- » Auto-Fan Speed Control
- » Self Diagnostics with Digital Display
- » Auto-Restart after Power Failure
- » Anti-Corrosion Heat Exchanger Treatment
- » Quick Warming Function (Heat Pump)
- » Hot Start Function (Heat Pump)
- » Automatic Defrosting (Heat Pump)
 - *Cooling only, on SL fan speed

Optional Features

- » Wired controller
- » Compatible with DKN Residential Cloud Wi-Fi Adaptor or DKN Plus Interface

Part Number	Optional Accessories for Indoor Unit					
BRC944B2-A08	Wired Remote Controller kit					
BRCW901A08	Wired Remote Controller Cord - 8m					
DACA-BRCW901P10	Remote Controller Cable, Plenum Rated, 10 ft					
DACA-BRCW901P25	Remote Controller Cable, Plenum Rated, 25 ft					
BRCW901A03	Wired Remote Controller Cord - 3m					
DACA-CP1-1	Mini Aqua Condensate Pump					
DACA-CP4-1	Mini White Pump Kit 100-250V					
AZAI6WSCDKB	DKN Residential Cloud Wi-Fi Adaptor					
AZAI6WSPDKC	Daikin DKN Plus Interface					
Part Number	Optional Accessories for Outdoor Unit					
DACA-WB-1	Powder Coated Wall-Mounted Bracket					
KPW063B4E	Air direction adjustment grille (18 & 24)					
KPW937F4	Air direction adjustment grille (09 & 12)					
KKG067A41	Back protection wire net (09 & 12)					
KEH067A41E(A)	Drain pan Heater (09/12)					
KEH063A4EA	Drain pan Heater (18/24)					

IDEAL SOLUTIONS FOR:

- > Renovations, remodeling and new construction
- Sun rooms, basements, attics, garages, hot or cold rooms, and more
- Rooms where floor space comes at a premium or is not available for other application
- > Ceiling void or attic does not allow for a viable duct run option
- Cooling Only models are an excellent value for space not requiring heating



ECO+ – An intelligent feature that ensures optimum energy consumption while fulfilling basic human comfort needs. Once activated, set temperature will be adjusted automatically to an optimum energy consumption level.



Blue Fin Protection – The hydrophilic coated fin ensures the condensate water moves easily to the drain pan — thus enhancing the cleanliness and lifespan of the cooling coil.



Titanium Apatite Photocatalytic Air Purifying Filter – This filter combines the air-purifying filter and titanium apatite photocatalytic deodorizing filter in a single highly effective unit.



Program Dry Function – This gives priority to reducing the level of humidity in the room rather than room temperature.



Simplified Maintenance – The indoor unit has been re-designed for easier removal of the drain pan, blower wheel, and indoor fan motor (compared to other wall-mounted units).



Hot Start – (Heat Pump) When the heating operation starts or when the unit changes from cooling to heating, there is no cold draft.



Powerful Operation Mode – Pushing the POWERFUL button on the remote control gives you a boost in cooling or heating power for a 20-minute period, even if the unit is already operating at high capacity.



BRC52B63 - 19 series heat pump wireless remote shown

Daikin 19 series Wall-Mounted Cooling Only Up to 19 SEER | Up to 12.5 EER





Model	Indoor Unit		FTK09AXVJU	FTK12AXVJU	FTK18AXVJU	FTK24AXVJU		
Wiodei	Outdoor Unit		RK09AXVJU	RK12AXVJU	RK18AXVJU	RK24AXVJU		
Capacity Rated (Min. ~ Max.)		Btu/h	8,900 (4,400 ~ 10,200)	10,900 (4,400 ~ 13,300)	18,000 (5,500 ~ 20,000)	21,200 (5,500 ~ 24,000)		
Moisture Removal		gal/h	0.08	0.19	0.41	0.67		
EER Rated				12.5				
SEER			1	9	18.5 19			
	Liquid			Ø 1/4 (Ø 6.4)			
Piping Connections	Gas	in. (mm)	Ø 3/8	(Ø 9.5)	Ø 1/2 (Ø 12.7)	Ø 5/8 (Ø 15.9)		
	Drain	7 ' '		Ø 5/8 (£	0 16.0)			
Max. Interunit Piping Length	·		65-5/	/2 (30)				
Max. Interunit Height Difference		ft. (m)	49-1/	⁷ 4 (15)	65-5	5/8 (20)		
Chargeless				32-13/	16 (10)			
Amount of Additional Charge of R	efrigerant	oz/ft (g/m)		0.21	(20)			
Operating Range - Cooling				50° - 1	115°F			
Operating Range - Low-Ambient (Cooling**	°F DB		5° - 1				
Operating Range - Cooling with O				-4° - 1				
	Indoor Unit		FTK09AXVJU	FTK12AXVJU	FTK18AXVJU	FTK24AXVJU		
	Н		431 (12.2)	436 (12.3)	716 (20.3)	716 (20.3)		
Airflow Rate	M	cfm (m³/min)	322 (9.1)	316 (8.9)	605 (17.1)	605 (17.1)		
All llow hate	L		249 (7.1)	247 (7.0)	467 (13.2)	467 (13.2)		
	SL		142 (4.0)	132 (3.7)	395 (11.2)	395 (11.2)		
Fan	Speed	Steps		5 Steps, Q	uiet, Auto			
Air Direction Control				Right, Left, Horizo	ontal, Downward			
Air Filter				Removable,	Washable			
Dimensions (H × W × D)		in. (mm)		9/32 × 9-27/32 85 X 250)		39-1/2 X 11-1/3 005 X 288)		
Weight		lbs. (kg)	20 (9)	22 (10)	31 (14)	31 (14)		
Sound Pressure Level (H / M / L /	SL)	dB(A)	43 / 36 / 30 / 19	45 / 37 / 31 / 19	49 / 44 / 38 / 33	53 / 45 / 39 / 34		
	Outdoor Unit		RK09AXVJU	RK12AXVJU	RK18AXVJU	RK24AXVJU		
Compressor	Motor Output	W	-	_		_		
Defrigerent	Туре			R-41	10A			
Refrigerant	Charge	lbs. (kg)	1.54 (0.70)	2.09 (0.95)	3.20 (1.45)	3.86 (1.75)		
Airflow Rate	Н	cfm (m³/min)	1083 (30.7)	1051 (29.8)	2,005 (56.8)	1,908 (54.0)		
Dimensions (H × W × D)		in. (mm)	21-11/16 X 26-1/2 X 11-3/16 27-13/32 X 36-5/8 X 13-1 (550 × 675 × 284) (696 X 930 X 351)					
Weight		lbs. (kg)	55 (25)	62 (28)	99 (45)	106 (48)		
Sound Pressure Level	Н	dB(A)	46	49	54	55		
	1 11	(/						

^{**} Cutting a jumper or a dipswitch setting is required. Refer to installation manual.

Unit Com	bination		Power Supply		Compressor	0	FM	IF	M	
Indoor Unit	OUTDOOR UNIT	Hz - Volts	Voltage Range	MCA	MOCP	RLA	W	FLA	W	FLA
FTK09AXVJU	RK09AXVJU	60 - 208	Min. 187 V Max. 253 V	7	15	6.75	41	0.36	38	0.3
FIRUJAAVJU	HNUJANVJU	60 - 230	IVIIII. 107 V IVIdX. 200 V	/	10	0.70	41	0.30	30	0.3
FTK12AXVJU	RK12AXVJU	60 - 208	Min. 187 V Max. 253 V	7.8	15	7.5	41	0.47	38	0.36
TTKTZAXVOO	TIKTZAAVVOO	60 - 230	Willi. 107 V Widx. 200 V	7.0	10	7.0	71	0.47	30	0.50
FTK18AXVJU	RK18AXVJU	60 - 208	Min. 187 V Max. 253 V	13.4	20	13	128	0.99	35	0.5
FINIOANVJU	NKTOANVJU	60 - 230	IVIIII. 107 V IVIdX. 200 V	13.4	20	13	120	0.55	30	0.5
FTK24AXVJU	RK24AXVJU	60 - 208	Min. 187 V Max. 253 V	13.4	20	10	128	1	35	0.5
FINZ4ANVJU	NKZ4AAVJU	60 - 230	IVIIII. 107 V IVIdX. 233 V	13.4	20	13	120	'	30	0.5



Daikin 19 series

Wall-Mounted Heat Pump

Up to 19 SEER | Up to 10 HSPF





Model Capacity Rated (Min. ~ Max.) Moisture Removal COP Rated EER Rated SEER HSPF Piping Gas	Btu/h gal/h in. (mm)	RX09A Cooling 8,900 (4,400 ~ 10,200) 0.08 4.0	Heating 10,000 (4,400 ~ 13,000) —	Cooling 10,900 (4,400 ~ 13,300) 0.19	Heating 13,500 (4,400 ~ 16,400) —	RX18A Cooling 18,000 (5,500 ~ 20,000)	AXVJU Heating 21,600 (5,500 ~ 24,000)	RX24A Cooling 21,200	Heating 24,000
Capacity Rated (Min. ~ Max.) Moisture Removal COP Rated EER Rated SEER HSPF Piping Liquid Page 1	gal/h	8,900 (4,400 ~ 10,200) 0.08	10,000 (4,400 ~ 13,000) ——————————————————————————————————	10,900 (4,400 ~ 13,300) 0.19	13,500 (4,400 ~ 16,400) —	18,000 (5,500 ~ 20,000)	21,600		
(Min. ~ Max.) Moisture Removal COP Rated EER Rated SEER HSPF Piping Liquid Gen	gal/h	(4,400 ~ 10,200) 0.08	(4,400 ~ 13,000) ——————————————————————————————————	(4,400 ~ 13,300) 0.19	(4,400 ~ 16,400) —	(5,500 ~ 20,000)		21,200	24.000
COP Rated EER Rated SEER HSPF Piping Liquid Gene				3		0.41	(0,000 21,000)	(5,500 ~ 24,000)	(5,800 ~ 27,600)
EER Rated SEER HSPF Liquid Piping Goe	in. (mm)	4.0			0	0.41	_	0.67	_
SEER HSPF Piping Liquid Poping Goo	in. (mm)		1	10	.δ	3.	.6	3.4	45
HSPF Liquid Piping Gas	in. (mm)		1	12	2.5			12	
Piping Liquid Gas	in. (mm)			9		18	3.5	1	9
Piping	in. (mm)		1	0			9		
	in. (mm)			Ø 1/4 (Ø 6.4)					
			Ø 3/8 (Ø 9.5) Ø 1/2 (Ø 12.7)					Ø 5/8 (Ø 15.9)
Drain				Ø 5/8 (Ø 16.0)					
Max. Interunit Piping Length			65-5/		98-1/2 (30)				
Max. Interunit Height Difference	ft. (m)		49-1/	4 (15)			65-5/	8 (20)	
Chargeless					32-13/	- 1 - 1			
	oz/ft. (g/m)			0.21 (20)					
Operating Range - Cooling			50° - 115°F 5° - 115°F						
Operating Range - Low-Ambient Cooling**	°F DB				5° - 1	15°F			
Operating Range - Cooling with Optional Air Adjustment Grille**	1 00				-4° -	⁻ 4° - 115°F			
Operating Range - Heating*	°F WB				5° - I	65°F			
Indoor Unit		FTX09/	ULVXA	FTX12	ULVXA	FTX18/	ULVXA	FTX24	ULVXA
Н		431 (12.2)	402 (11.4)	436 (12.3)	412 (11.7)	716 (20.3)	716 (20.3)	716 (20.3)	716 (20.3)
Airflow Rate M	(cfm)	322 (9.1)	322 (9.1)	316 (8.9)	316 (8.9)	605 (17.1)	605 (17.1)	605 (17.1)	605 (17.1)
L	m³/min	249 (7.1)	249 (7.1)	247 (7.0)	247 (7.0)	467 (13.2)	467 (13.2)	467 (13.2)	467 (13.2)
SL		219 (6.2)	219 (6.2)	210 (5.9)	210 (5.9)	395 (11.2)	395 (11.2)	395 (11.2)	395 (11.2)
Fan Speed	Steps				5 Steps, O				
Air Direction Control					Right, Left, Horizo				
Air Filter					Removable	, Washable			
Dimensions (H × W × D)	in. (mm)			9/32 × 9-27/32 85 × 250)				9-1/2 × 11-1/3 05 × 288)	
Weight	lbs. (kg)	20	(9)	22	(10)		31	14)	
Sound Pressure Level (H / M / L / SL)	dB(A)	43 / 36 / 30 / 25			45 / 37 / 30 / 26		49 / 42 / 37 / 33	53 / 45 / 39 / 34	53 / 43 / 37 / 34
Outdoor Unit		RX09A	ULVX	RX12/	XVJU	RX18A	XVJU	RX24/	ULVX
Compressor Motor Output	W		-	_			-	-	
Type					R-4	10A			
Refrigerant Charge	lbs. (kg)	1.54 (0.70)	2.09 (0.95)		2.49	(1.13)	3.20	1.45)
Airflow Rate H	(cfm) m³/min	1083 (30.7)	1,103 (31.2)	1051 (29.8)	966 (27.4)	(27.4) 2,005 (56.8) 1,905 (53.9) 1,908 (54.0)			1,908 (54.0)
Dimensions (H × W × D)	in. (mm)		21-11/16 × 26 (550 × 6	-1/2 × 11-3/16 75 × 284)		27-13/32 × 36-5/8 × 13-13/16 (696 × 930 × 351)			
Weight	lbs. (kg)	57 (26)	64	64 (29) 101 (46) 106 (48)			(48)	
Sound Pressure H	dB(A)	46	48	4		5		5	5

^{**} Cutting a jumper or a dipswitch setting is required. Refer to installation manual.

Unit Con	nbination		Power Supply			Compressor	OF	M	IFM		
Indoor Unit	OUTDOOR UNIT	Hz - Volts	Voltage Range	MCA	MOCP	RLA	W	FLA	W	FLA	
FTX09AXVJU	RX09AXVJU	60 - 208 60 - 230	Min. 187 V Max. 253 V	12.1	15	8.5	41	0.36	38	0.3	
FTX12AXVJU	RX12AXVJU	60 - 208 60 - 230	Min. 187 V Max. 253 V	12.2	15	8.5	41	0.47	38	0.36	
FTX18AXVJU	RX18AXVJU	60 - 208 60 - 230	Min. 187 V Max. 253 V	18.3	20	10.8	128	0.99	35	0.5	
FTX24AXVJU	RX24AXVJU	60 - 208 60 - 230	Min. 187 V Max. 253 V	18.3	20	12	128	1	35	0.5	



Daikin EMURA

Wall-Mounted Heat Pump Up to 18 SEER | Up to 10 HSPF

COMFORTABLE LIMITED WARRANTY* PROTECTION



* Complete warranty details available from your local dealer/contractor or at www.daikincomfort.com. To receive the 12-Year Parts Limited Warranty, online registration must be completed within 60 days of installation. Online registration is not required in California or Québec. The duration of warranty coverages in Texas differs in some cases. If product installed in a commercial application, limited warranty period is 5 years.

The next generation of home air conditioning is here, offering smart technology within a sleek, curved silhouette. Daikin *EMURA* air conditioners are designed to satisfy a uniquely "Designer" sense of style.

Offering a sophisticated solution for contemporary interiors, the new Daikin *EMURA* single zone system combines form and functionality to create an icon of contemporary climate control. Available in silver or pure matte white, Daikin *EMURA* makes a modern design statement on any wall.

Standard Features

- » Energy Efficient Up to 18 SEER, up to 10 HSPF, up to 11 EER
- » Cooling Range: 50° 115°F (Extended operation to -4° - 115°F with facility setting and air adjustment grille)
- » Heating Range: 5° 65°F
- » Redesigned PCB in the outdoor unit to withstand extreme conditions
- » Indoor Sound Pressure as Low as 19* dB(A)
- » Outdoor Sound Pressure as Low as 46 dB(A)
- » Washable Air Filter
- » Program Dry Function
- » Econo Mode
- » Titanium Apatite Photocatalytic Air Purifying Filter
- » Powerful Operation Mode
- » Backlit Wireless Remote Controller
- » Outdoor Unit Quiet Operation
- » Auto-Changeover
- » Auto-Fan Speed Control
- » Self Diagnostics with Digital Display
- » Auto-Restart After Power Failure
- » Anti-Corrosion Heat Exchanger Treatment
- » Quick Warming Function
- » Hot Start Function
- » Automatic Defrosting
 - *On SL fan speed

Optional Features

- » Wired controller
- » Compatible with Daikin One+ Smart Thermostat, DKN Residential Cloud Wi-Fi Adaptor, or DKN Plus Interface

IDEAL SOLUTIONS FOR:

- Hot & cold regions where homeowners want to enjoy a reliable, energy efficient source of heating and cooling
- Cold regions where homeowners want to enjoy a reliable, energy efficient source of heat
- > Renovations, remodeling and new construction
- Sun rooms, basements, attics, garages, hot or cold rooms, and more
- Rooms where floor space comes at a premium or is not available for other application
- > Ceiling void or attic does not allow for a viable duct run option



2-Area Intelligent Eye – The two-area intelligent eye sensor controls comfort in two ways. If the room is empty for 20 minutes, it changes the set point to start saving energy. As soon as someone enters the room, it immediately returns to the original setting. The intelligent eye also directs air flow away from people in the room to avoid cold drafts.



3-D Airflow – To ensure a harmonized temperature throughout the room, the Daikin *EMURA* 3D air flow system combines vertical and horizontal auto-swing creating an even distribution of air throughout the room to the corners of even large spaces.



Comfort Mode – Draft-free operation improves comfort. When cooling, the flap positions itself horizontally to prevent cold airflow from being blown directly onto the body. When heating, the flap turns vertically downwards to drive warm air to the bottom of the room.



Night Set Mode – Rapid changes in room temperature can disturb your sleep. To avoid this, Daikin *EMURA* prevents overheating or over-cooling during the night. If the timer is switched on, the unit will automatically set the temperature to 0.9°F warmer in cooling and 3.6°F cooler in heating.



Titanium Apatite Photocatalytic Air Purifying Filter – This filter combines the air-purifying filter and titanium apatite photocatalytic deodorizing filter in a single highly effective unit.

Part Number	Optional Accessories for Indoor Unit	Part Number	Optional Accessories for Outdoor Unit	Part Number	Optional Accessories for Outdoor Unit
BRC944B2-A08	Wired Remote Controller kit	DACA-WB-1	Powder-Coated Wall-Mounted Bracket	KPS063A41	Snow hood (intake side plate) (18)
BRCW901A08	Wired Remote Controller Cord - 8m	KPW063B4	Air direction adjustment grille (18)	KPS063A44	Snow hood (intake rear plate) (18)
DACA-BRCW901P10	Remote Controller Cable, Plenum Rated, 10 ft	KPW937F4	Air direction adjustment grille (09 & 12)	KPS063A47	Snow hood (outlet) (18)
DACA-BRCW901P25	Remote Controller Cable, Plenum Rated, 25 ft	KEH067A41E(A)	Daikin BMS Drain Pan Heater Small (09 & 12)	KKP937A4	Drain Plug for OD Unit
KAF970A46	Titanium apatite photocatalytic air-purifying filter WITHOUT frame	KEH063A4E	Daikin BML Drain Pan Heater Large (18)	KPS067A42	Snow hood (intake rear plate) (09 & 12)
DACA-CP4-1	Condensate Pump	KKG067A41	Back protection wire net (09 & 12)	KPS067A44	Snow hood (outlet) (09)
DACA-CP1-1	Inline Condensate Pump	KKG063A42	Back protection wire net (18)		
DTST-ONE-ADA-A	Daikin One+ Smart Thermostat	KPS067A41	Snow hood (intake side plate) (09 & 12)		
AZAI6WSCDKB	DKN Residential Cloud Wi-Fi Adaptor	RAQAHLGD2	Rear coil guard (09 & 12)		
AZAI6WSPDKC	Daikin DKN Plus Interface	RAQAHLGD1	Rear coil guard (18)		

Daikin EMURA

Wall-Mounted Heat Pump Up to 18 SEER | Up to 10 HSPF





	Indoor Unit		FTXR09T			VJUW/S		VJUW/S	
Model	Outdoor Unit		RX09RN	/IVJU9A	RX12RM	APULVN	RX18RN	/IVJU9A	
	Outdoor Ollit		Cooling	Heating	Cooling	Heating	Cooling	Heating	
Capacity Rated		☐ Btu/h	9,000	10,000	12,000	13,500	18,000	20,000	
(Min. ~ Max.)		Dtu/II	(4,500 ~ 10,600)	(4,100 ~ 14,600)	(4,500 ~ 12,800)	(4,100 ~ 15,800)	(5,100 ~ 18,500)	(5,800 ~ 21,200)	
COP Rated				4	3.34				
EER Rated				1	1		9	.6	
SEER			1	8	1	7	14	l.5	
HSPF			9	.3		0	9	.8	
	Liquid		Ø 1/4 (Ø 6.4)						
Piping Connections	Gas	in. (mm)	Ø 3/8 (Ø 9.5) Ø 1/2 (Ø 12.7)						
	Drain					6 (Ø 18.0)			
Max. Interunit Piping Le					/8 (20)		98-1/	. ,	
Max. Interunit Height D	Difference	ft. (m)		49-1/	(4 (15)		65-5/	8 (20)	
Chargeless						[′] 16 (10)			
Amount of Additional C		oz/ft. (g/m)				(20)			
Operating Range - Cool						115°F			
Operating Range - Low		°F DB				115°F			
	perating Range - Cooling with Optional Air Adjustment Grille*					115°F			
Operating Range - Heat		°F WB				65°F			
	Indoor Unit	_	FTXR09T			VJUW/S	FTXR18T		
	Н	_	272 (7.7)	346 (9.8)	335 (9.5)	395 (11.2)	350 (9.9)	413 (11.7)	
Airflow Rate	M	cfm (m³/min)	208 (5.9)	258 (7.3)	219 (6.2)	290 (8.2)	275 (7.8)	332 (9.4)	
7 III II OW Flato	L		162 (4.6)	201 (5.7)	169 (4.8)	226 (6.4)	226 (6.4)	275 (7.8)	
	SL		134 (3.8) 117 (3.3) 131 (3.7) 131(3.7) 208 (5.9)					208 (5.9)	
Fan	Speed	Steps				Quiet, Auto			
Air Direction Control						ontal, Downward			
Air Filter						e, Washable			
Dimensions (H × W × D)		in. (mm)				9-5/16 × 8-3/8 98 × 212)			
Weight		lbs. (kg)		27	(12)	,	27	(12)	
Sound Pressure Level (I	H/M/L/SL)	dB(A)	38 / 32 / 25 / 19		45 / 34 / 26 / 20	45 / 37 / 29 / 20	46 / 40 / 35 / 30		
	Outdoor Unit		RX09RN			APJU9A	RX18RN		
D.C.	Туре				R-4	10A			
Refrigerant	Charge	lbs. (kg)	2.09 (0.95)				2.49	(1.13)	
Airflow Rate	Н	cfm (m³/min)	985 (27.9)	1130 (32)	1,105 (31.3)	1,130 (32)	2,461 (69.7)	2,553 (72.3)	
Dimensions		in.			9/16 × 11-3/16			I-1/4 × 12-5/8	
$(H \times W \times D)$		(mm)	(550 × 675 × 284)				(735 × 870 × 320)		
Weight		lbs. (kg)	60	1 /		(27)	97		
Sound Pressure Level	H	dB(A)	46	50	49	51	54	55	

^{*} Cutting a jumper or a dipswitch setting is required. Refer to installation manual.

Unit Com	bination		Power Supply		Compressor	0	FM	IFM		
Indoor Unit	OUTDOOR UNIT	Hz - Volts	Voltage Range	MCA	MOCP	RLA	W	FLA	W	FLA
FTXR09TVJUW/S	RX09RMVJU9A	60 - 208 60 - 230	Min. 187 V Max. 253 V	9	15	7.5	39	0.13	29	0.13
FTXR12TVJUW/S	RX12RMVJU9A	60 - 208 60 - 230	Min. 187 V Max. 253 V	9.1	15	7.5	39	0.15	29	0.19
FTXR18TVJUW/S	RX18RMVJU9A	60 - 208 60 - 230	Min. 187 V Max. 253 V	12.8	15	10.75	110	0.38	29	0.21



Wall-Mounted Heat Pump Up to 20.3 SEER | Up to 12.5 HSPF

COMFORTABLE LIMITED WARRANTY* PROTECTION



* Complete warranty details available from your local dealer/contractor or at www.daikincomfort.com. To receive the 12-Year Parts Limited Warranty, online registration must be completed within 60 days of installation. Online registration is not required in California or Québec. The duration of warranty coverages in Texas differs in some cases. If product installed in a commercial application, limited warranty period is 5 years.

Living in colder climates doesn't mean a heat pump isn't a viable option to heat each space in your home or business, nor does living in warmer climates preclude the use of a heat pump as a viable option for cooling. The outdoor units of this Daikin *AURORA* heat pump system have been redesigned to withstand extreme weather conditions, even when it is down to -13°FWB (-25°C WB) or up to 115°F DB (46°C DB) for year round comfort.

Standard Features

- » Energy Efficient Up to 20.3 SEER, up to 12.5 HSPF, up to 13 EER
- » Up to 100% rated cooling capacity at 104°F DB (40°C DB).
- » Cooling Range: 50° 115°F (Extended operation to -4° - 115°F with facility setting and air adjustment grille)
- » Heating Range: -13° 60°F
- » Redesigned PCB in the outdoor unit to withstand extreme conditions
- » Indoor Sound Pressure as Low as 19* dB(A)
- » Outdoor Sound Pressure as Low as 49 dB(A)
- » Washable Air Filter
- » Program Dry Function
- » Econo Mode
- » Titanium Apatite Photocatalytic Air Purifying Filter
- » Powerful Operation Mode
- » Backlit Wireless Remote Controller
- » Outdoor Unit Quiet Operation
- » Auto-Changeover
- » Auto-Fan Speed Control
- » Self Diagnostics with Digital Display
- » Auto-Restart After Power Failure
- » Anti-Corrosion Heat Exchanger Treatment
- » Quick Warming Function
- » Hot Start Function
- » Automatic Defrosting *On SL fan speed

Optional Features

- » Wired controller
- » Compatible with Daikin One+ Smart Thermostat, DKN Residential Cloud Wi-Fi Adaptor, or DKN Plus Interface

IDEAL SOLUTIONS FOR:

- Hot & cold regions where homeowners want to enjoy a reliable, energy efficient source of heating and cooling
- Cold regions where homeowners want to enjoy a reliable, energy efficient source of heat
- > Renovations, remodeling and new construction
- > Sun rooms, basements, attics, garages, hot or cold rooms, and more
- Rooms where floor space comes at a premium or is not available for other application
- > Ceiling void or attic does not allow for a viable duct run option



Daikin AURORA heat pump for extreme weather conditions – Up to 100% rated heating capacity at 5°F WB (-15°C WB) and confirmed continuous operation, as low as -13°F WB (-25°C WB) ambient temperature.



Auto-Restart – The unit memorizes the operation mode, airflow and temperature settings. Should there be a power failure when the unit is in operation, it will automatically return to the same operating conditions when the power is restored.



Titanium Apatite Photocatalytic

Air Purifying Filter – This filter combines the air-purifying filter and titanium apatite photocatalytic deodorizing filter in a single highly effective unit.



Comfort Mode – Comfort Mode operation improves comfort. When cooling, the flap positions itself horizontally to prevent cold airflow from being blown directly onto the body. When heating, the flap turns vertically downwards to drive warm air to the bottom of the room.



Hot Start – (Heat Pump) When the heating operation starts or when the unit changes from cooling to heating, there is no cold draft.



Powerful Operation Mode – Pushing the POWERFUL button on the remote control gives you a boost in cooling or heating power for a 20-minute period, even if the unit is already operating at high capacity.

Part Number	Optional Accessories for Indoor Unit	Part Number	Optional Accessories for Outdoor Unit	Part Number	Optional Accessories for Outdoor Unit
BRC944B2-A08	Wired Remote Controller kit (Adaptor Required)	DACA-WB-1	Powder-Coated Wall-Mounted Bracket	KPS063A41	Snow hood (intake side plate) (15, 18 & 24)
BRCW901A08	Wired Remote Controller Cord - 8m	KPW063B4	Air direction adjustment grille (15, 18 & 24)	KPS063A44	Snow hood (intake rear plate) (15, 18 & 24)
	Remote Controller Cable, Plenum Rated, 10 ft	KPW937F4	Air direction adjustment grille (09 & 12)	KPS063A47	Snow hood (outlet) (15, 18 & 24)
DACA-BRCW901P25	Remote Controller Cable, Plenum Rated, 25 ft		Daikin BMS Drain Pan Heater Small (09 & 12)		Drain Plug for OD Unit
KRP980B2E	Adaptor for wired remote controller (15)	KEH063A4E	Daikin BML Drain Pan Heater Large (15, 18 & 24)		
KRP067A41	Adaptor for wired remote controller (09 &12)	KKG067A41	Back protection wire net (09 & 12)		
KAF970A45	Titanium apatite photocatalytic air-purifying filter WITH frame		Back protection wire net (15, 18 & 24)		
KAF970A46	Titanium apatite photocatalytic air-purifying filter WITHOUT frame		Snow hood (intake side plate) (09 & 12)		
DACA-CP3-1	Condensate Pump (Fits inside all Daikin indoor unit heads)	KPS067A42	Snow hood (intake rear plate) (09 & 12)		
DTST-ONE-ADA-A	Daikin One+ Smart Thermostat	KPS067A44	Snow hood (outlet) (09 & 12)		
AZAI6WSCDKB	DKN Residential Cloud Wi-Fi Adaptor	RAQAHLGD2	Rear coil guard (09 & 12)		
AZAI6WSPDKC	Daikin DKN Plus Interface	RAQAHLGD1	Rear coil guard (15, 18 & 24)]	

Wall-Mounted Heat Pump Up to 20.3 SEER | Up to 12.5 HSPF









Our outdoor unit drain pans have up to 14 holes which allows for

effective drainage of condensation. In some case, this improved drain pan design eliminates the need for drain pan heaters, resulting in higher efficiencies in low ambient temperatures.

Indoor L	Jnit 💮 💮	FTX09N			MVJUA		IMVJUA	FTX18			4UVJU
Outdoor	Unit	RXL09Q			MVJU9A		2MVJUA		MVJUA		AULVML
Outdoor	UIIIL				Heating		Heating		Heating		Heating
	Rtu/h								21,600		24,000
	Dtu/II		(4,400 ~ 16,000)		(4,400 ~ 18,800)	(5,800 ~ 18,400)	(5,800 ~ 24,600)	(9,000 ~ 21,600)	(9,000 ~ 28,000)	(9,000 ~ 25,800)	(9,000 ~ 32,000
	gal/h	0.32	_	0.45	_	0.63	_	_	_	_	_
		4.2	20	3.	90	4	.00	3	.5	3	3.3
			12.5				13		12	2.5	
					20			20	0.3		20
		12	.5	1	2	1	2.5	10.3			
Liquid											
Gas	in. (mm)		Ø 3/8	Ø 9.5)	(9.5) Ø 1/2 (Ø 12.7)				Ø 5/8	(Ø 15.9)	
Drain	1 ` ′					Ø 5/8 (,			,
ıth			65-5/	8 (20)			,	98-1/2 (30)			
	ft. (m)										
51-01100	1 ' '		10 17	1 (10)		32-13/	(16 (10)	00 0, 0	(20)		
e of Refrigerant	oz/ft (g/m)			0.2	1 (20)	02 107	10 (10)		0.32	(30)	
1						50° -	115°F				
nbient Cooling*] ∘E DB					5° - '	115°F				
with Optional	1 00					- ∆ ° -	115°F				
Air Adjustment Grille* Operating Range - Heating† °F WE			0005	100	05.05				400	05.05	
	JE AAB							ETV10			411V III
											699 (19.8)
	cfm										572 (16.2)
I							470 (13.7)				445 (12.6)
SL	(111 / 111111)										403 (11.4)
Speed	Steps	111 (1.0)	210 (0.1)	1	2.0 (0.2)			1 000 (10:2)	1 000 (1110)	1 020 (0.0)	100(1111)
						Right, Left, Horiz	ontal, Downward				
						Removable	. Washable				
	in.		11-1/4 × 30-	5/16 × 8-3/4					13-3/8 × 41-5	5/16 × 10-1/4	
	(mm)		(285×77)	'0 × 223)		(295 × 9	190 × 263)		$(340 \times 1, 0)$	050 × 261)	
	lbs. (kg)										
/ L / SL)	dB(A)	43 / 36 / 30 / 19	43 / 36 / 29 / 25	45 / 37 / 30 / 19	45 / 37 / 30 / 26	45 / 41 / 36 / 33	45 / 41 / 37 / 33	46 / 41 / 36 / 33	48 / 42 / 35 / 32	51 / 44 / 37 / 34	48 / 42 / 37 / 3
or Unit				RXL120	MVJU9A	RXL150	MVJUA	RXL18U	MVJUA	RXL24l	AULVMU
Motor Output	W	7	90		1,	,100			_	_	
Type				,	R-410A				,		
	lbs. (kg)			(0.95)			(1.45)		3.53		
Charge				1,144 (32.4)	1.006 (28.5)	2.044 (57.9)	2,044 (57.9)	2.417 (68.5)	2.361 (66.9)	2,417 (68,5)	2.361 (66.9)
Н	cfm	1,105 (31.3)	922 (26.1)					1.007 (54.0)			
	cfm (m³/min)	1,105 (31.3) 865 (24.5)	777 (22.0)	865 (24.5)	777 (22.0)	1,762 (49.9)	1,585 (44.9)	1,907 (54.0)	2,134 (60.4)	1,907 (54.0)	2,134 (60.4)
Н	cfm (m³/min) in.		777 (22.0) 21-5/8 × 26-9	865 (24.5) 9/16 × 11-3/16				28-15/16 × 34-	2,134 (60.4) -1/4 × 12-5/8		
Н	cfm (m³/min)	865 (24.5)	777 (22.0) 21-5/8 × 26-9	865 (24.5) 3/16 × 11-3/16 75 × 284)		1,762 (49.9)			2,134 (60.4) -1/4 × 12-5/8 0 × 320)		
	Liquid Gas Drain pth prence ge of Refrigerant hibient Cooling* with Optional or Unit H M L SL Speed	Liquid Gas Drain in. (mm) ge of Refrigerant object Cooling* with Optional H M Cfm L M Cfm L M Cfm (m³/min) SL Speed Steps in. (mm) Ibs. (kg) or Unit	Btu/h 9,000 (4,400~10,900) gal/h 0.32 4.	Btu/h 9,000 10,900 10,900 4,400 ~ 16,000 4,400 ~ 16,000 4,400 ~ 16,000 4,400 ~ 16,000 4,20 — 12.5 12.5 12.5	Btu/h	Btu/h Goling Heating Goling Heating 13,400 14,400 ~ 13,300 14,400 ~ 18,800 12.5	Btu/h	Btu/h Btu/	Btu/h 9,000 10,900 10,900 10,600 13,400 15,000 18,	Bttt/h Gooding Heating Cooling Cooli	Btu/h Goling Heating Cooling Heating Heating

^{**}Cutting a jumper or a dipswitch setting is required. Refer to installation manual.

* The installation of an optional drain-pan is recommended in areas where ambient temperature may fall below 5°F (-15°C) or in areas of heavy snowfall or high levels of wintertime humidity.

Unit Co	ombination		Power Supply			Compressor	OF	M	IFM		
INDOOR UNIT	OUTDOOR UNIT	Hz - Volts	Voltage Range	MCA	MOCP	RLA	W	FLA	W	FLA	
FTX09NMVJUA	RXL09QMVJUA	60 - 208 60 - 230	Min. 187 V Max. 253 V	9.5	15	8.5	18	0.15	21	0.20	
FTX12NMVJUA	RXL12QMVJU9A	60 - 208 60 - 230	Min. 187 V Max. 253 V	13	15	12	20	0.17	28	0.23	
FTX15NMVJU	RXL15QMVJUA	60 - 208 60 - 230	Min. 187 V Max. 253 V	13	15	11.8	71	0.47	33	0.23	
FTX18UVJU	RXL18UMVJUA	60 - 208 60 - 230	Min. 187 V Max. 253 V	18.7	20	18.25	76	0.47	48	0.37	
FTX24UVJU	RXL24UMVJUA	60 - 208 60 - 230	Min. 187 V Max. 253 V	18.9	20	18.25	76	0.47	48	0.57	



Floor-Mounted Heat Pump Up to 20 SEER | Up to 11.7 HSPF

COMFORTABLE LIMITED WARRANTY* PROTECTION



* Complete warranty details available from your local dealer/contractor or at www.daikincomfort.com. To receive the 12-Year Parts Limited Warranty, online registration must be completed within 60 days of installation. Online registration is not required in California or Québec. The duration of warranty coverages in Texas differs in some cases. If product installed in a commercial application, limited warranty period is 5 years.

Daikin *AURORA* floor-mounted units are simple to install and can be setup in various configurations, on the floor or hanging low on a wall. Its low height enables the unit to fit perfectly beneath a window. The airflow distribution pattern of Daikin's floor-mounted unit is ideal for heating or cooling a space, and is a perfect replacement to traditional radiant systems. For all regions, the outdoor units of this Daikin *AURORA* heat pump system have been redesigned to withstand extreme weather conditions, even when it is down to -13°F WB (-25°C WB) or up to 115°F DB (46°C DB) for year round comfort.

Standard Features

- » Energy Efficient Up to 20 SEER, 11.7 HSPF, 12.5 EER
- » Up to 100% rated cooling capacity at 104°F DB (40°C DB).
- » Cooling Range: 50° 115°F (Extended operation to -4° - 115°F with facility setting and air adjustment grille)
- » Heating Range: -13° 60°F
- » Redesigned PCB in the outdoor unit to withstand extreme conditions
- » Indoor Sound Pressure as Low as 23* dB(A)
- » Outdoor Sound Pressure as Low as 49 dB(A)
- » Washable Air Filter
- » Program Dry Function
- » Econo Mode
- » Titanium Apatite Photocatalytic Air Purifying Filter
- » Powerful Operation Mode
- » Backlit Wireless Remote Controller
- » Outdoor Unit Quiet Operation
- » Auto-Changeover
- » Auto-Fan Speed Control
- » Self Diagnostics with Digital Display
- » Auto-Restart After Power Failure
- » Anti-Corrosion Heat Exchanger Treatment
- » Quick Warming Function
- » Hot Start Function
- » Automatic Defrosting *On SL fan speed

Optional Features

- » Wired controller
- » Compatible with Daikin One+ Smart Thermostat, DKN Residential Cloud Wi-Fi Adaptor, or DKN Plus Interface

IDEAL SOLUTIONS FOR:

- Hot & cold regions where homeowners want to enjoy a reliable, energy efficient source of heating and cooling
- Cold regions where homeowners want to enjoy a reliable, energy efficient source of heat
- > Renovations, remodeling and new construction
- Sun rooms, basements, garages, hot or cold rooms, attics where the walls tend to be lower, or wherever wall space is at a premium
- > Ceiling void or attic does not allow for a viable duct run option



Daikin AURORA heat pump for extreme weather conditions – Up to 100% rated heating capacity at 5°F WB (-15°C WB) and confirmed continuous operation, as low as -13°F WB (-25°C WB) ambient temperature.



Auto-Restart – The unit memorizes the operation mode, airflow and temperature settings. Should there be a power failure when the unit is in operation, it will automatically return to the same operating conditions when the power is restored.



Titanium Apatite Photocatalytic Air Purifying Filter – This filter combines the air-purifying filter and titanium apatite photocatalytic deodorizing filter in a single highly effective unit.



Comfort Mode – Comfort Mode operation improves comfort. When cooling, the flap positions itself horizontally to prevent cold airflow from being blown directly onto the body. When heating, the flap turns vertically downwards to drive warm air to the bottom of the room.



Hot Start – (Heat Pump) When the heating operation starts or when the unit changes from cooling to heating, there is no cold draft.



Powerful Operation Mode – Pushing the POWER-FUL button on the remote control gives you a boost in cooling or heating power for a 20-minute period, even if the unit is already operating at high capacity.

Part Number	Optional Accessories for Indoor Unit	Part Number	Optional Accessories for Outdoor Unit	Part Number	Optional Accessories for Outdoor Unit
BRC944B2-A08	Wired Remote Controller kit (Adaptor Required)	DACA-WB-1	Powder-Coated Wall-Mounted Bracket	KPS067A41	Snow hood (intake side plate) (09 & 12)
	Wired Remote Controller Cord - 8m	KPW063B4	Air direction adjustment grille (15)	KPS067A42	Snow hood (intake rear plate) (09 & 12)
	Remote Controller Cable, Plenum Rated, 10 ft	KPW937F4			Snow hood (outlet) (09 & 12)
DACA-BRCW901P25	Remote Controller Cable, Plenum Rated, 25 ft	KEH067A41E(A)	Daikin BMS Drain Pan Heater Small (09 & 12)	KPS063A41	Snow hood (intake side plate) (15)
KAF968B42	Titanium apatite photocatalytic air-purifying filter WITH frame	KEH063A4E	Daikin BML Drain Pan Heater Large (15)	KPS063A44	Snow hood (intake rear plate) (15)
DACA-CP3-1	Condensate Pump (Fits inside all Daikin indoor unit heads)	KKG067A41	Back protection wire net (09 & 12)	KPS063A47	Snow hood (outlet) (15)
DTST-ONE-ADA-A	Daikin One+ Smart Thermostat	KKG063A42	Back protection wire net (15)	KKP937A4	Drain Plug for OD Unit
AZAI6WSCDKB	DKN Residential Cloud Wi-Fi Adaptor	RAQAHLGD2	Rear coil guard (09 & 12)		·
AZAI6WSPDKC	Daikin DKN Plus Interface	RAQAHLGD1	Rear coil guard (15)		

Floor-Mounted Heat Pump Up to 20 SEER | Up to 11.7 HSPF









Our outdoor unit drain pans have up to 14 holes which allows for

effective drainage of condensation. In some case, this improved drain pan design eliminates the need for drain pan heaters, resulting in higher efficiencies in low ambient temperatures.

	Indoor Unit		FVXS09NVJU RXL09QMVJUA		FVXS1	2NVJU	FVXS15NVJU			
Model	Outdoor Unit	RXL12QMVJU9A			RXL15QMVJUA					
	Outdoor Unit		Cooling	Heating	Cooling	Heating	Cooling	Heating		
Capacity Rated (Min. ~ Max.)		Btu/h	9,000 (4,400 ~ 10,200)	10,100 (4,400 ~ 14,300)	10,200 (4,400 ~ 12,300)	13,000 (4,400 ~ 17,100)	15,000 (5,800 ~ 17,100)	18,000 (5,800 ~ 24,000)		
Moisture Removal		gal/h	0.32	_	0.45	_	0.63	_		
COP Rated		J		10	4,1	00	3.76			
EER Rated			12	2.5	12.0		12.5			
SEER					2	0				
HSPF			11	1.7	11	.4	11.3			
	Liquid		Ø 1/4 (Ø 6.4)							
Piping Connections	Gas	in. (mm)		Ø 3/8	Ø 1/2 (Ø 12.7)					
	Drain	1 ` ′			Ø 13/16	(Ø 20.0)				
Max. Interunit Piping Length					(8 (20)		98-1/2 (30)			
	Max. Interunit Height Difference			49-1/	[′] 4 (15)		65-5/8 (20)			
	Chargeless			32-13/16 (10)						
	Amount of Additional Charge of Refrigerant		0.21 (20)							
Operating Range - Cooling			50° - 115°F							
Operating Range - Low-A	°F DB	5° - 115°F								
Operating Range - Cooling with Optional Air Adjustment Grille*			⁻ 4° - 115°F							
Operating Range - Heating [†]		°F WB	-13°	- 60°F	-13 ° -	- 65 °F	-13° - 60°F			
	Indoor Unit		FVXS0	ULVNe	FVXS1:	2NVJU	FVXS15NVJU			
	Н		290 (8.2)	311 (8.8)	300 (8.5)	332 (9.4)	378 (10.7)	417 (11.8)		
Airflow Rate	M	cfm (m³/min)	230 (6.5)	244 (6.9)	237 (6.7)	258 (7.3)	325 (9.2)	357 (10.1)		
All llow lidte	L		169 (4.8)	177 (5.0)	173 (4.9)	184 (5.2)	275 (7.8)	300 (8.5)		
	SL		145 (4.1)	155 (4.4)	159 (4.5)	166 (4.7)	233 (6.6)	251 (7.1)		
	Fan Speed Step:									
Air Direction Control			Right, Left, Horizontal, Downward							
Air Filter			Removable, Washable							
Dimensions		in.	23-5/8 × 27-9/16 × 8-1/4							
$(H \times W \times D)$ (mm)			(600 × 700 × 210) 31 (14)							
Weight		lbs. (kg)	00 /00 /00 /00					1= / 10 / 10 / 100		
Sound Pressure Level (H		dB(A)	38 / 32 / 26 / 23	38 / 32 / 26 / 23	39 / 33 / 27 / 24	39 / 33 / 27 / 24	44 / 40 / 36 / 32	45 / 40 / 36 / 32		
0	Outdoor Unit	147		MVJUA	RXL12QI		RXL15Q	MVJUA		
Compressor Motor Output		W	790		D .		100			
Refrigerant Type Charge		lbs. (kg)	2.00		R-410A		3.20 (1.45)			
<u> </u>	unarge	1 3/	1,106 (31.3)	922 (26.1)	1,114 (32.4)	2,045 (57.9)	2,044 (57.9)	2,044 (57.9)		
	Ц	cfm (m³/min)		JZZ (ZU. I)	[1,114 (JZ.4)					
Airflow Rate	H	cfm (m³/min)		777 (22 0)	865 (24 5)	777 (22 በ)	1 762 (49 9)	1 585 (AA Q)		
	H SL		865 (24.5)	777 (22.0) 21-5/8 × 26-	865 (24.5) 9/16 × 11-3/16	777 (22.0)	1,762 (49.9) 28-15/16 × 3/	1,585 (44.9) -1/4 × 12-5/8		
Dimensions		in.		21-5/8 × 26-	9/16 × 11-3/16	777 (22.0)	28-15/16 × 34	-1/4 × 12-5/8		
Dimensions (H × W × D)		in. (mm)	865 (24.5)	21-5/8 × 26- (550 × 6	9/16 × 11-3/16 675 × 284)	,	28-15/16 × 34 (735 × 87	-1/4 × 12-5/8 '0 × 320)		
Dimensions		in.	865 (24.5)	21-5/8 × 26-	9/16 × 11-3/16	(32)	28-15/16 × 34	-1/4 × 12-5/8 '0 × 320)		

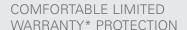
^{*} Cutting a jumper or a dipswitch setting is required. Refer to installation manual.

The installation of an optional drain-pan is recommended in areas where ambient temperature may fall below 5°F(-15°C) or in areas of heavy snowfall or high levels of wintertime humidity.

Unit Con	nbination	Power Supply			Compressor	OFM		IFM		
Indoor Unit	Outdoor Unit	Hz - Volts	Voltage Range	MCA	MOCP	RLA	W	FLA	W	FLA
FVXS09NVJU	RXL09QMVJUA	60 - 208 60 - 230	Min. 187 V Max. 253 V	9.5	15	8.5	18	0.15	12	0.21
FVXS12NVJU	RXL12QMVJU9A	60 - 208 60 - 230	Min. 187 V Max. 253 V	13	15	12	20	0.17	13	0.22
FVXS15NVJU	RXL15QMVJUA	60 - 208 60 - 230	Min. 187 V Max. 253 V	13	15	11.8	71	0.47	23	0.29



Single Zone FDMQ Ducted Concealed Heat Pump Up to 19.4 SEER | Up to 10.8 HSPF



12 YEAR PARTS LIMITED WARRANTY

* Complete warranty details available from your local dealer/contractor or at www.daikincomfort.com. To receive the 12-Year Parts Limited Warranty, online registration must be completed within 60 days of installation. Online registration is not required in California or Québec. The duration of warranty coverages in Texas differs in some cases. If product installed in a commercial application, limited warranty period is 5 years.

The Daikin AURORA FDMQ ducted concealed ceiling unit provides a completely concealed installation, minimizing the impact on decor. Easily incorporate longer duct runs and high MERV filters with available external static pressures of up to .6 in. WG (150 Pa). For all regions, the outdoor units of this Daikin AURORA heat pump system have been redesigned to withstand extreme weather conditions, even when it is down to -13°F WB (-25°C WB) or up to 115°F DB (46°C DB) for year round comfort.

Standard Features

- » Energy Efficient Up to 19.4 SEER, up to 10.8 HSPF, up to 12.7 EER
- » Up to 95% rated cooling capacity at 104°F DB (40°C DB) and efficient operation as high as 115°F DB (46°C DB) ambient temperature
- » Up to 100% rated heating capacity at 5°F WB (-15°C WB) and efficient operation as low as -13°F WB (-25°C WB) ambient temperature
- » Cooling Range 50° 115°F (10° 46°C) (Extended operation to -4° - 115°F (-20° - 46°C) with facility setting and air adjustment grille)
- » Heating Range -13° 65°F WB (-25° 18°C WB)
- » Outdoor Sound Pressure as Low as 50 dB(A)
- » Auto Changeover
- » Auto-Fan Speed control (with wired controller)
- » Self-Diagnostics with digital display
- » Drain Pan Inspection Port
- » Integral Lift Mechanism
- » Auto Restart After Power Failure
- » Anti-Corrosion Heat Exchanger Treatment
- » Quick Warming Function
- » Hot Start Function
- » Automatic Defrosting
- » Compatible with Daikin One+ Smart Thermostat, DKN Cloud Wi-Fi Adaptor, or Daikin DKN Plus Interface

Part Number	Uptional Accessories for Indoor Unit
BRC1E73	Wired Remote Controller
BRC082A43	Wireless hand held controller (sensor included)
DACA-CP2-1	Maxi Orange Condensate Pump
AZAI6WSCDKA	DKN Cloud Wi-Fi Adaptor
DACA-CP3-1	Mini Condensate Pump
DFBS27A13	MERV 13 Filter Kit for FDMQ 12
DFBS39A13	MERV 13 Filter Kit for FDMQ 18 & 24
DTST-ONE-ADA-A	Daikin One+ Smart Thermostat
BRC1H71W	Madoka Remote Controller
KRCSH2018-01	Button Sensor Kit
AZAI6WSPDKC	Daikin DKN Plus Interface
Part Number	Optional Accessories for Outdoor Unit
DACA-WB-1	Powder-Coated Wall-Mounted Bracket
KEH067A41E(A	Drain Pan Heater (12 MBH)
KEH063A4E	Drain Pan Heater (18 & 24 MBH)
KKP937A4	Drain Plug for OD Unit
KPW937F4	Low Ambient Wind Baffle / Air Adjustment Grille (12 MBH)
KPW063B4	Low Ambient Wind Baffle / Air Adjustment Grille (18 & 24 MBH)
KKG067A41	Back protection wire net (12 MBH)
KKG063A42	Back protection wire net (18 & 24 MBH)
KPS067A41	Snow hood (intake side plate) (12 MBH)
KPS063A41	Snow hood (intake side plate) (18 & 24 MBH)
KPS067A42	Snow hood (intake rear plate) (12 MBH)
KPS063A44	Snow hood (intake rear plate) (18 & 24 MBH)
KPS067A44	Snow hood (outlet) (12 MBH)
KPS063A47	Snow hood (outlet) (18 & 24 MBH)
RAQAHLGD2	Rear coil guard (12)
RAQAHLGD1	Rear coil guard (18 & 24)

IDEAL SOLUTIONS FOR:

- > Renovations, remodeling and new construction
- Sun rooms, basements, garages, hot or cold rooms, attics where the walls tend to be lower, or wherever wall space is at a premium
- Ceiling void or attics which allow for a ducted solution with longer duct runs
- > Homeowners' requiring higher level of filtration
- Homeowners' reluctance to use a visible wall or a floor mounted unit



Daikin AURORA heat pump for extreme weather conditions – Up to 100% rated heating capacity at 5°F WB (-15°C WB) and confirmed continuous operation, as low as -13°F WB (-25°C WB) ambient temperature.



Auto-Restart – The unit memorizes the operation mode, airflow and temperature settings. Should there be a power failure when the unit is in operation, it will automatically return to the same operating conditions when the power is restored.



Hot Start – (Heat Pump) When the heating operation starts or when the unit changes from cooling to heating, there is no cold draft.





- » Increases the flexibility of the FDMQ systems in both residential and commercial applications by adding a Zoning Box to an indoor unit fan coil
- » Allows several separate ducts to supply air to different individually-controlled zones.
- » The DZK BACnet™ Interface will work with any BACnet/IP compatible Building Management System



Wired* Thermostat



Wireless* Thermostat *for DZK Kit



Wireless Lite* Thermostat

Daikin AURORA

Single Zone FDMQ Ducted Concealed Heat Pump Up to 19.4 SEER | Up to 10.8 HSPF







Our outdoor unit drain pans have up to 14 holes which allows for effective drainage of

condensation. In some case, this improved drain pan design eliminates the need for drain pan heaters, resulting in higher efficiencies in low ambient temperatures.

	Indoor	Unit	FDMQ1			18RVJU	FDMQ24RVJU		
Model	Outdoo	r Unit	RXL12Q			JMVJUA		MVJUA	
0 '- 0 - 1	Outubb.	Ollic	Cooling	Heating	Cooling	Heating	Cooling	Heating	
Capacity Rated (Min. ~ Max.)		Btu/h	10,800	13,600	17,600	21,600	21,200	24,000	
Moisture Removal		gal/h	N/A	_	N/A	_	N/A	_	
COP Rated			3	.7		3.8	3.8		
EER Rated			11	.7	1	2.7	12	2.5	
SEER			1	8	1	9.4	18	3.6	
HSPF			10).8	1	0.3	1	0	
	Liquid				Ø 1/	4 (Ø 6.4)			
Piping Connections	Gas	in. (mm)	Ø 3/8	3 (9.5)		2 (12.7)	Ø 5/8	(15.9)	
, 5	Drain	1 ' ′			Ø 1	(25.0)	,		
Max. Interunit Piping Len	qth		65-5/	8 (20)		98-1/	/2 (30)		
Max. Interunit Height Dif	ference	ft. (m)	49-1/	4 (15)			/8 (20)		
Chargeless				, -7	32	.8 (10)	- 1 -7		
Amount of Additional Ch	arge of Refrigerant	oz/ft (g/m)	0.21	(20)		0.32	2 (30)		
Operating Range - Coolin					- 115°F				
Operating Range - Low-A		°F DB	5° - 115°F						
Operating Range - Coolin Air Adjustment Grille*	1 00			-4°	- 115°F				
Operating Range - Heatir	ıg†	°F WB			-13	°- 65 °F			
	Indoor Unit		FDMQ1	2RVJU	FDMQ	18RVJU	FDMQ	24RVJU	
External Static Pressure		"Wg(Pa)			0.0	6 (150)			
	Н		392 (11.1)	392 (11.1)	675 (19.1)	675 (19.1)	798 (22.6)	798 (22.6)	
Airflow Rate	M	cfm	332 (9.4)	332 (9.4)	572 (16.2)	572 (16.2)	678 (19.2)	678 (19.2)	
AII IIOW HUIG	L	(m³/min)	275 (7.8)	275 (7.8)	473 (13.4)	473 (13.4)	558 (15.8)	558 (15.8)	
T	SL	C+	_	_		_	_		
an Air Filter	Speed	Steps							
		1 .	0.5/0.07.0	14.0 04.4.10		0.5/0.00	0.10 04.4.10		
Dimensions 'H × W × D)		in. (mm)	9-5/8 × 27-9 (245 × 70		9-5/8 × 39-3/8 × 31-1/2 (245 × 1,000 × 800)				
Weight		lbs. (kg)	64	,			(37)		
Sound Pressure Level (H.	/ M / I / SI \	dB(A)	33	33	35	35	40	40	
Sound Fressure Level (FF	Outdoor Unit	(ID(A)	RXL12Q			JMVJUA	.0	MVJUA	
Compressor	Motor Output	W		100	HALIOC		320	WIVOUA	
Refrigerant	Туре	e			F	R-410A			
nemyerant	Charge	lbs. (kg)		(0.95)			3 (1.60)		
Airflow Rate	Н	cfm	1,144 (32.4)	1,006 (28.5)	2,418 (68.5)	2,361 (66.9)	2,418 (68.5)	2,361 (66.9)	
	SL	(m³/min)	_						
Dimensions in.			9/16 × 11-3/16			34-1/4 × 12-5/8			
,	$H \times W \times D$) (mm)		,	75 × 284)			370 × 320)		
/eight lbs. (kg)			70 (32)		54	130 55) (59) 		
Sound Pressure Level	Н	dB(A)		50					

^{*} Cutting a jumper or a dipswitch setting is required. Refer to installation manual.

[†] The installation of an optional drain-pan is recommended in areas where ambient temperature may fall below 5°F (-15°C) or in areas of heavy snowfall or high levels of wintertime humidity.

Unit Co	ombination		Power Supply			Compressor	Compressor OFM			IFM		
INDOOR UNIT	OUTDOOR UNIT	Hz - Volts	Voltage Range	MCA	MOCP	RLA	W	FLA	W	FLA		
FDMQ12RVJU	RXL12QMVJU9A	60 - 208 60 - 230	Min. 187 V Max. 253 V	13	15	12	20	0.17	130	0.73		
FDMQ18RVJU	RXL18UMVJUA	60 - 208 60 - 230	Min. 187 V Max. 253 V	19.5	20	18.25	76	0.47	230	1.22		
FDMQ24RVJU	RXL24UMVJUA	60 - 208 60 - 230	Min. 187 V Max. 253 V	19.8	20	18.25	76	0.47	230	1.54		



Daikin VISTA

Ceiling Cassette Heat Pump Up to 20.9 SEER | Up to 11.7 HSPF





* Complete warranty details available from your local dealer/contractor or at www.daikincomfort.com. To receive the 12-Year Parts Limited Warranty, online registration must be completed within 60 days of installation. Online registration is not required in California or Québec. The duration of warranty coverages in Texas differs in some cases. If product installed in a commercial application, limited warranty period is 5 years.

Daikin VISTA ceiling cassette heat pumps are a remarkable blend of iconic design and engineering excellence with an elegant white or a silver and white finish. Fitting within the ceiling grid and discreetly mounted to the ceiling itself, VISTA ceiling cassette is stylish, low profile, and compact. High-Efficiency and comfort is delivered through the combined use of floor and presence sensors (optional). It is also possible to close individual louvers via the wired remote control for personalized comfort.

via the wired remote co

- » Seamless integration in standard architectural ceiling tiles, leaving only 5/16"
- » High efficiencies with up to 20.9 SEER and up to 11.7 HSPF
- » Cooling Range: 50° 115°F (Extended operation to -4° - 115°F with facility setting and air adjustment grille)
- » Heating Range: 5° 65°F
- » Energy efficient thanks to specially developed small tube heat exchanger, DC fan motor and two optional intelligent sensors
- » Remarkable blend of iconic design and engineering excellence with an elegant finish in white or a combination of silver and white
- » No optional adaptor needed for DIII-connection, link your unit into the wider building management system
- » Outside air integration possible of up to 2-3% of the nominal indoor air volume
- » 12-Year Parts Limited Warranty*

Optional Features

- » Wired controller
- » Fresh air integration possible
- » Presence and Floor Sensor
- » Compatible with Daikin *One*+ Smart Thermostat, DKN Cloud Wi-Fi adaptor or Daikin DKN Plus Interface.

Part Number	Optional Accessories for indoor onit
BRYQ60A2S	Sensor kit (Silver) Intelligent Eye, and Floor Sensor
BRYQ60A2W	Sensor kit (White) Intelligent Eye, and Floor Sensor
BDBHQ44C60	Sealing member of air discharge outlet
KAF441C60	Long life filter
BYFQ60C2W1S	Low Profile Decoration Panel (Silver) - $1-\frac{13}{16} \times 24-\frac{7}{16} \times 24-\frac{7}{16}$
AZAI6WSCDKA	DKN Cloud Wi-Fi Adaptor
BYFQ60C2W1W	Low Profile Decoration Panel (White) - 1-13/16 × 24-7/16 × 24-7/16
DTST-ONE-ADA-A	Daikin One+ Smart Thermostat
AZAI6WSPDKC	Daikin DKN Plus Interface
KRCHS2018-01	Button Sensor Kit
BRC1H71W	Madoka Remote Controller
BRC1E73	Navigation Remote Controller
Part Number	Optional Accessories for Outdoor Unit
DACA-WB-1	Powder-Coated Wall-Mounted Bracket
KPW937F4	Air direction adjustment grille (09 & 12)
KPW063B4	Air direction adjustment grille (15 & 18)
KEH067A41E(A)	Daikin BMS Drain Pan Heater Small (09 & 12)
KEH063A4E	Daikin BML Drain Pan Heater Large (15 & 18)
KKG067A41	Back protection wire net (09 & 12)
KKG063A42	Back protection wire net (15 & 18)
KPS067A41	Snow hood (intake side plate) (09 & 12)
KPS067A42	Snow hood (intake rear plate) (09 & 12)
KPS067A44	Snow hood (outlet) (09 & 12)
KPS063A41	Snow hood (intake side plate) (15& 18)
KPS063A44	Snow hood (intake rear plate) (15 & 18)
KPS063A47	Snow hood (outlet) (15 & 18)
KKP937A4	Drain Plug for OD Unit
RAQAHLGD2	Rear coil guard (09 & 12)
RAQAHLGD1	Rear coil guard (15 & 18)



Draft Reduction – This system directs warm air to the floor in winter and cool air across the room in summer for optimal efficiency and comfort. The large flap governs airflow direction while the small flap (or diffuser) swings, producing fine air currents that help circulate the air around the room.




Individual Louver Control – The new louver changes the delivery angle to horizontal for cooling and vertical for heating operation, to keep cold or warm air from blowing directly onto your body.



Included in the optional sensor kit:

Presence and Floor Sensor (optional part #BRYQ60A2W or BRYQ60A2S) –

The presence and floor sensors are infrared sensors with the ability to sense movement in the room. When you are in the room, the system operates normally. If you leave the room for more than 20 minutes the system automatically changes to an energy-saving operation. Using the intelligent eye, savings of up to 20% in cooling and up to 30% in heating can be achieved. The floor sensor detects the average floor temperature and ensures even temperature distribution between ceiling and floor.



The VISTA Ceiling Cassette fits within a 2'x 2' ceiling grid and can be installed in close proximity to other building accessories.

38

Daikin VISTA

Ceiling Cassette Heat Pump Up to 20.9 SEER | Up to 11.7 HSPF







	Indoor	Unit	FFQ09	D2VJU	FFQ12	Q2VJU	FFQ15	Q2VJU	FFQ18	Q2VJU	
Model	Outdoo	o Hoda	RX09RN	IVJU9A	RX12RM	APULVI\	RX15RI	AULVIN	RX18RN	APJU9A	
	Outaoo	runit	Cooling	Heating	Cooling	Heating	Cooling	Heating	Cooling	Heating	
Capacity Rated (Min. ~ Max.)		Btu/h	9,100 (4,600 ~ 11,000)	10,000 (4,600 ~ 14,000)	10,800 (4,600 ~ 13,300)	13,500 (4,600 ~ 16,800)	14,400 (5,100 ~ 16,200)	16,200 (5,200 ~ 16,300)	17,400 (5,100 ~ 18,800)	21,600 (5,400 ~ 21,800)	
Moisture Removal		gal/h	N/A	_	N/A	-	N/A	-	N/A	-	
COP Rated	COP Rated			58	4.	02	3.	86	3.	36	
EER Rated			13	.0			12	2.5			
SEER			20	1.9	20	0.2	20).7	19	3.3	
HSPF			11	.7	11	1.2	11	.0	10).1	
Piping Connections	Liquid					Ø 1/4	(Ø 6.4)				
i iping outilications	Gas	in. (mm)		Ø 3/8	(Ø 9.5)			Ø 1/2 (Ø 12.7)		
	Drain	1				Ø1-1/32	(Ø 26.0)				
Max. Interunit Piping Length				65-5/	8 (20)			98-7/	16 (30)		
Max. Interunit Height Differen	ce	ft. (m)		49-1/	4 (15)			65-5/	(8 (20)		
Chargeless]				32-13/	['] 16 (10)				
Amount of Additional Charge	of Refrigerant	oz/ft (g/m)				0.21	(20)				
Operating Range - Cooling			50° - 115°F								
Operating Range - Low-Ambient Cooling*		°F DB				14° -	115°F				
Operating Range - Cooling wit Air Adjustment Grille*	Operating Range - Cooling with Optional					-4° -	115°F				
Operating Range - Heating		°F WB				5° -	65°				
Ind	oor Unit		FFQ09Q2VJU FFQ12Q2VJU			Q2VJU	FFQ15	Q2VJU	FFQ18	Q2VJU	
	Н		378 (10.7)	399 (11.3)	406 (11.5)	427 (12.1)	420 (11.9)	441 (12.5)	448 (12.7)	498 (14.1)	
Airflow Rate	M	cfm (m³/min)	339 (9.6)	357 (10.1)	353 (10.0)	371 (10.5)	367 (10.4)	385 (10.9)	378 (10.7)	420 (11.9)	
Allilow hate	L	Cilii (iii-7iiiiii)	268 (7.6)	282 (8.0)	268 (7.6)	282 (8.0)	293 (8.3)	307 (8.7)	275 (7.8)	307 (8.7)	
	SL		_	_	_	_	_	_	_	_	
Fan	Speed	Steps	Turbo Fan, 3 Steps, Quiet, Auto								
Air Direction Control							ontal, Downward				
Air Filter						Removable	, Washable				
Dimensions (H × W × D)		in. (mm)	10-1/4 × 22-5/8 × 22-5/8 (260 × 575 × 575)								
Weight		lbs. (kg)			36	(16)			39 (17.5)	
Sound Pressure Level (H / M /	' L / SL)	dB(A)	38/3	5 / 29	39 / 3	86 / 30	40 / 3	7 / 31	44 / 4	0/32	
Outo	door Unit		RX09RN	NJU9A	RX12RN	APJU9A	RX15RI	MVJUA	RX18RN	/IVJU9A	
Compressor	Motor Output	W		79	90		1,1	00	1,1	00	
Dofrigoront	Тур	эе				R-4	10A				
Refrigerant Charge		lbs. (kg)		2.09				2.49	(1.13)		
Airflow Rate	Н	cfm (m³/min)	985 (27.9)	1,105 (31.3)	1,105 (31.3)	1,105 (31.3)	2,314 (65.53)	2,108 (59.7)	2,461 (69.7)	2,553 (72.3)	
Dimensions (H × W × D)		in. (mm)	21-5/8 × 26-9/16 × 11-3/16 (550 × 675 × 284)				28-15/16 × 34-1/4 × 12-5/8 (735 × 870 × 320)				
Weight		lbs. (kg)		60	(27)			97	(44)		
Sound Pressure Level	Н	dB(A)	46	50	49	51	50	51	54	55	
C. 441 1		-64-1-4-11-41									

^{*} Cutting a jumper or a dipswitch setting is required. Refer to installation manual.

Unit Con	nbination		Power Supply			Compressor	OFM		IFM	
INDOOR UNIT	OUTDOOR UNIT	Hz - Volts	Voltage Range	MCA	MOCP	RLA	W	FLA	W	FLA
FFQ09Q2VJU	RX09RMVJU9A	60 - 208 60 - 230	Min. 187 V Max. 253 V	9.0	15	7.5	39	0.13	50	0.28
FFQ12Q2VJU	RX12RMVJU9A	60 - 208 60 - 230	Min. 187 V Max. 253 V	9.1	15	7.5	39	0.13	50	0.28
FFQ15Q2VJU	RX15RMVJUA	60 - 208 60 - 230	Min. 187 V Max. 253 V	9.7	15	8.0	91	0.31	50	0.28
FFQ18Q2VJU	RX18RMVJU9A	60 - 208 60 - 230	Min. 187 V Max. 253 V	12.8	15	10.75	110	0.38	50	0.28



Daikin LV seriesWall-Mounted Heat Pump

Up to 24.5 SEER | Up to 12.5 HSPF



12 YEAR PARTS LIMITED WARRANTY

* Complete warranty details available from your local dealer/contractor or at www.daikincomfort.com. To receive the 12-Year Parts Limited Warranty, online registration must be completed within 60 days of installation. Online registration is not required in California or Québec. The duration of warranty coverages in Texas differs in some cases. If product installed in a commercial application, limited warranty period is 5 years.

LV series is a feature-packed, intelligent wall-mounted system that includes intelligent eye for energy savings and horizontal auto swing outlet fins for 3-D airflow comfort. With up to 24.5 SEER level.

Standard Features

- » Energy Efficient Up to 24.5 SEER, 12.5 HSPF, up to 15.3 EER – Variable-Speed, Inverter, Compressor
- » Cooling Range: 50° 115°F (Extended operation to 0° - 115°F with facility setting and air adjustment grille)
- » Heating Range: 5° 65°F
- » Indoor Sound Pressure as Low as 22* dB(A)
- » Outdoor Sound Pressure as Low as 43 dB(A)
- » Intelligent Eye
- » Power airflow dual flaps and 3-D Airflow
- » Titanium Apatite Photocatalytic Air Purifying Filter
- » Weekly timer
- » Program Dry Function
- » Econo Mode
- » Powerful Operation Mode
- » Backlit Wireless Remote Controller
- » Auto-Changeover
- » Auto-Fan Speed Control
- » Self Diagnostics with Digital Display
- » Auto-Restart After Power Failure
- » Anti-Corrosion Heat Exchanger Treatment
- » Quick Warming Function
- » Hot Start Function
- » Automatic Defrosting *On SL fan speed

Optional Features

- » Wired controller
- » Compatible with Daikin One+ Smart Thermostat, DKN Residential Cloud Wi-Fi Adaptor, or DKN Plus Interface

Fart Number	Optional Accessories for induor onli
BRC944B2-A08	Wired Remote Controller
BRCW901A08	Wired Remote Controller Cord - 8m
DACA-BRCW901P10	Remote Controller Cable, Plenum Rated, 10 ft
DACA-BRCW901P25	Remote Controller Cable, Plenum Rated, 25 ft
DACA-ARCW901P10	IR Receiver Cable, Plenum Rated, 10ft
DACA-ARCW901P25	IR Receiver Cable, Plenum Rated, 25ft
DACA-CP3-1	Condensate Pump (Fits inside all Daikin indoor unit heads)
DTST-ONE-ADA-A	Daikin One+ Smart Thermostat
AZAI6WSCDKB	DKN Residential Cloud Wi-Fi Adaptor
AZAI6WSPDKC	Daikin DKN Plus Interface
Part Number	Optional Accessories for Outdoor Unit
DACA-WB-3	Powder Coated Wall-Mounted Bracket
KEH041A41	Drain Pan Heater (09x12)
KEH041A42	Drain Pan Heater (15x18)
KEH041A43	Drain Pan Heater (24)
KKP937A4	Drain Plug (9,12,15,18)
KKP945A4	Drain Plug (24)
KPW937F4	Air Direction Adjustment Grille (09, 12)
KPW945B4	Air Direction Adjustment Grille (15,18,24)
RAQAHLGD3	Rear coil guard (09 & 12)
RAQAHLGD4	Rear coil guard (15 & 18)
TIV CONTINUED T	Rear coil guard (24)

IDEAL SOLUTIONS FOR:

- > Renovations, remodeling and new construction
- Sun rooms, basements, garages, hot or cold rooms, attics where the walls tend to be lower, or wherever wall space is at a premium
- Ceiling void or attic does not allow for a viable duct run option
- Homeowners desiring advanced features for comfort and savings



3-D Airflow – Combines vertical and horizontal auto-swing to circulate cool/warm air to the corners of large spaces.



Intelligent Eye – The intelligent eye is an infrared sensor with the ability to sense movement in the room. When you are in the room, the air conditioner operates normally. If you leave the room for more than 20 minutes the air conditioner automatically changes to an energy-saving operation. Using the intelligent eye, savings of up to 20% in cooling and up to 30% in heating can be achieved compared to units without this feature.



Auto-Restart – The unit memorizes the operation mode, airflow and temperature settings. Should there be a power failure when the unit is in operation, it will automatically return to the same operating conditions when the power is restored.



Titanium Apatite Photocatalytic Air Purifying Filter – This filter combines the air-purifying filter and titanium apatite photocatalytic deodorizing filter in a single highly effective unit.



Hot Start – (Heat Pump) When the heating operation starts or when the unit changes from cooling to heating, there is no cold draft.



Powerful Operation Mode – Pushing the POWERFUL button on the remote control gives you a boost in cooling or heating power for a 20-minute period, even if the unit is already operating at high capacity.



Daikin LV seriesWall-Mounted Heat Pump Up to 24.5 SEER | Up to 12.5 HSPF





	Indoor Un	it	FTXS0	9LVJU	FTXS1	2LVJU	FTXS1	5LVJU	FTXS1	8LVJU	FTXS2	4LVJU	
Model	Outdoor U	a i é	RXS0		RXS12		RXS1!		RXS1	8LVJU		4LVJU	
	Outuoor O	IIIL	Cooling	Heating	Cooling	Heating	Cooling	Heating	Cooling	Heating	Cooling	Heating	
Capacity Rate	d	Btu/h	9,000	12,000	12,000	14,400	15,000	18,000	18,000	21,600	21,500	25,400	
(Min. ~ Max.)		Blu/n	(4,400 ~ 9,000)	(4,400 ~ 12,000)	(4,800 ~ 12,000)	(4,800 ~ 14,400)	(5,800 ~ 15,000)	(5,800 ~ 18,000)	(5,800 ~ 18,000)	(5,800 ~ 21,600)	$(7,800 \sim 21,500)$	(7,800 ~ 25,400)	
Moisture Rem	noval	gal/h	0.3	_	0.5	_	0.8	_	1	_	1.2	_	
COP Rated				46	4.3	35	4.0			.70	3.	37	
EER Rated				5.3		2.8		1.4		2.7		2.5	
SEER			24		23		20			0.3		0.0	
HSPF			12	12.5 12.5 11.6 11.0					10	0.6			
Piping	Liquid	in.					<u>Ø 1</u>	/4 (6.4)					
Connections	Gas	(mm)		Ø 3/8	8 (9.5)			Ø 1/2	(12.7)		Ø 5/8	(15.9)	
COHIECTIONS	Drain	(111111)					Ø 5/	/8 (16.0)					
Max. Interunit	Piping Length			65.6	6 (20)				98.4	(30)			
Max. Interunit	Height Difference	ft. (m)		49.2	2 (15)				65.6	(20)			
Chargeless	3				1 -7		32	8 (10)		1 -7			
	ditional Charge	oz/ft					0.0	24 (00)					
of Refrigerant		(g/m)					U.2	21 (20)					
Operating Ran	ge Cooling						50	- 115°F					
Operating Ran	ide -	1						44505					
Low-Ambient		°F DB					14°	- 115°F					
	ge - Cooling with	1 . 55											
Operating Han	djustment Grille*						0° -	- 115°F					
Operating Rar		°F WB					F0	CEOE					
operating har	Indoor Unit	FVVD	FTXS0	OLV III	FTXS1	217/111		5°-65°F TXS15LVJU FTXS18LVJU FTXS24LVJ					
	indoor Unit		381 (10.8)	420 (11.9)	403 (11.4)	438 (12.4)	568 (16.1)	593 (16.8)	583 (16.5)	625 (17.7)	643 (18.2)	699 (19.8)	
	M	cfm	279 (7.9)	321 (9.1)	307 (8.7)	335 (9.5)	477 (13.5)	505 (14.3)	484 (13.7)	526 (14.9)	494 (14.0)	572 (16.2)	
Airflow Rate	te IVI	(m³/min)	194 (5.5)	233 (6.6)	205 (5.8)	240 (6.8)	385 (10.9)	417 (11.8)	385 (10.9)	431 (12.2)	350 (9.9)	445 (12.6)	
	SL	(111 / 111111)	145 (4.1)	219 (6.2)	155 (4.4)	212 (6.0)	360 (10.2)	371 (10.5)	360 (10.2)	399 (11.3)	328 (9.3)	403 (11.4)	
Fan	Speed	Steps	1.0(,	210 (0.2)	100 (11.1)	212 (0.0)		Quiet, Auto	000 (10.2)	000 (11.0)	020 (0.0)	100 (111.17	
Air Direction (Оторо						izontal, Downwa	rd				
Air Filter	Joint of						Removabl	e / Washable					
Dimensions		in.		11-5/8 × 31-	-1/2 × 8-7/16		TTOTTO TOTAL	o, rradiabio	13-3/8 × 41-	5/16 × 9-3/4			
$(H \times W \times D)$		(mm)			00 × 215)					050 × 248)			
Weight		lbs. (kg)	20	(9)	22	(10)				(14)			
Sound Pressure	e Level (H / M / L / S)		41 / 33 / 25 / 22	42 / 35 / 28 / 25			45 / 40 / 35 / 32	43 / 38 / 33 / 30	46 / 41 / 36 / 33	45 / 40 / 35 / 32	51 / 44 / 37 / 34	48 / 42 / 37 / 34	
	Outdoor Unit		RXS0		RXS12		RXS1			8LVJU		4LVJU	
Compressor	Motor Output	W			600				100			320	
'	Type						F	R-410A			1,0		
Refrigerant	Charge	lbs. (kg)	2.43	3 (1.1)	2.65	(1.2)			7 (1.8)		5.07	(2.3)	
A : (1 D	H	cfm	1,102 (31.2)	992 (28.1)	1,183 (33.5)	992 (28.1)	1,713 (48.5)	1,405 (39.8)	1,780 (50.4)	1,444 (40.9)	1,924 (54.5)	1,854 (52.5)	
Airflow Rate	SL	(m³/min)	989 (28.0)	840 (23.8)	989 (28.0)	840 (23.8)	1,469 (41.6)	1,306 (37.0)	1,494 (42.3)	1,328 (37.6)	1,624 (46.0)	1,624 (46.0)	
Dimensions		in.		21-5/8 × 30-1/8 × 11-1/4 28-15/16 × 32-1/2 × 11-13/16						30-5/16 × 35-	-7/16 × 12-5/8		
$(H \times W \times D)$		(mm)		(550 × 765 × 285)					(25 × 300)			00 × 320)	
Weight		lbs. (kg)		75 (34)			104 (47)				159 (72)		
Sound		(Rg/		7.0	,,,,,			10-	/		100	1, -1	
Pressure	H/L	dB(A)	47 / 43	48 / 44	49 / 44	49 / 45	47 / 44	48 / 45	49 / 46	49 / 46	52 / 49	52 / 49	
Level	17/2	(10)	1,, 13	107 11	107 11	107.10	'''	10, 10	107.10	107.10	02, 10	02,10	
	I	 	D (

^{*} Cutting a jumper or a dipswitch setting is required. Refer to installation manual.

Unit Con	nbination		Power Supply			Compressor	Compressor OFM			IFM		
Indoor Unit	OUTDOOR UNIT	Hz - Volts	Voltage Range	MCA	MOCP	RLA	W	FLA	W	FLA		
FTXS09LVJU	RXS09LVJU	60 - 208 60 - 230	Min. 187 V Max. 253 V	8.00	15	3.2 2.9	23	0.22	23	0.15		
FTXS12LVJU	RXS12LVJU	60 - 208 60 - 230	Min. 187 V Max. 253 V	8.75	15	4.4 3.9	23	0.22	23	0.15		
FTXS15LVJU	RXS15LVJU	60 - 208 60 - 230	Min. 187 V Max. 253 V	13.75	20	4.7 4.2	53	0.32	48	0.31		
FTXS18LVJU	RXS18LVJU	60 - 208 60 - 230	Min. 187 V Max. 253 V	13.75	20	6.6 5.9	53	0.32	48	0.32		
FTXS24LVJU	RXS24LVJU	60 - 208 60 - 230	Min. 187 V Max. 253 V	17.50	20	7.9 7.1	66	0.40	48	0.57		



Daikin LV series

Slim-Duct Concealed Ceiling Units

Up to 15.5 SEER | Up to 10.4 HSPF

COMFORTABLE LIMITED WARRANTY* PROTECTION



* Complete warranty details available from your local dealer/contractor or at www.daikincomfort.com. To receive the 12-Year Parts Limited Warranty, online registration must be completed within 60 days of installation. Online registration is not required in California or Québec. The duration of warranty coverages in Texas differs in some cases. If product installed in a commercial application, limited warranty period is 5 years.

LV series is offered in a slim-ducted concealed ceiling unit providing an extremely unobtrusive, compact solution, where only the discharge and intake grilles are visible. In addition, they free up the maximum amount of floor and wall space to minimize the impact on decor. Also, their new low consumption DC fan motor offers energy saving.

Standard Features

- » Energy Efficient Up to 15.5 SEER, 10.4 HSPF, up to 11.2 EER – Variable-Speed, Inverter, Compressor
- » Cooling Range: 50° 115°F (Extended operation to 0° - 115°F with facility setting and air adjustment grille)
- » Heating Range: 5° 65°F
- » Indoor Sound Pressure as Low as 31 dB(A)
- » Outdoor Sound Pressure as Low as 43 dB(A)
- » Program Dry Function
- » Econo Mode
- » Powerful Operation Mode
- » Backlit Wireless Remote Controller
- » Auto-Changeover
- » Auto-Fan Speed Control
- » Self Diagnostics with Digital Display
- » Auto Restart After Power Failure
- » Anti-Corrosion Heat Exchanger Treatment
- » Quick Warming Function
- » Hot Start Function
- » Automatic Defrosting

Optional Features

- » Wired controller
- » Compatible with Daikin One+ Smart Thermostat, DKN Residential Cloud Wi-Fi Adaptor, or DKN Plus Interface

Part Number	Optional Accessories for Indoor Unit
BRC944B2-A08	Wired Remote Controller
BRCW901A08	Wired Remote Controller Cord - 8m
DACA-BRCW901P10	Remote Controller Cable, Plenum Rated, 10 ft
DACA-BRCW901P25	Remote Controller Cable, Plenum Rated, 25 ft
DACA-ARCW901P10	IR Receiver Cable, Plenum Rated, 10ft
DACA-ARCW901P25	IR Receiver Cable, Plenum Rated, 25ft
DACA-CP3-1	Condensate Pump (Fits inside all Daikin indoor unit heads)
DTST-ONE-ADA-A	Daikin One+ Smart Thermostat
AZAI6WSCDKB	DKN Residential Cloud Wi-Fi Adaptor
AZAI6WSPDKC	Daikin DKN Plus Interface
Part Number	Optional Accessories for Outdoor Unit
DACA-WB-3	Powder Coated Wall-Mounted Bracket
KEH041A41	Drain Pan Heater (09x12)
KKP937A4	Drain Plug
KPW937F4	Air Adjustment grille (09x12)
RAQAHLGD3	Rear coil guard (09 & 12)

IDEAL SOLUTIONS FOR:

- > Renovations, remodeling and new construction
- Sun rooms, basements, garages, hot or cold rooms, attics where the walls tend to be lower, or wherever wall space is at a premium
- Ceiling void or attic does not allow for a viable standard ducted solution
- Homeowners' reluctance to use a visible wall or a floor mounted unit



Auto-Restart – The unit memorizes the operation mode, airflow and temperature settings. Should there be a power failure when the unit is in operation, it will automatically return to the same operating conditions when the power is restored.



Hot Start – (Heat Pump) When the heating operation starts or when the unit changes from cooling to heating, there is no cold draft.



Powerful Operation Mode – Pushing the POWERFUL button on the remote control gives you a boost in cooling or heating power for a 20-minute period, even if the unit is already operating at high capacity.

Daikin LV series Slim-Duct Concealed Ceiling Units Up to 15.5 SEER | Up to 10.4 HSPF



	Indoor Unit			9LVJU		2LVJU		
Model	0.1.11.1		RXSO	9LVJU	RXS1	2LVJU		
	Outdoor Unit		Cooling	Heating	Cooling	Heating		
Capacity Rated (Min.~Max.)		Btu/h	8,500 (4,400 ~ 8,500)	10,000 (4,400 ~ 10,000)	11,500 (4,800 ~ 11,500)	11,500 (4,800 ~ 11,500		
Moisture Removal		gal/h	2.5		4.0			
COP Rated		947.1		.45	-	51		
EER Rated				1.2		.1		
SEER			1!	5.1	15	5.5		
HSPF			11	0.3	10	0.4		
	Liquid			Ø 1/4	1 (6.4)			
Piping Connections	Gas	in. (mm)		Ø 3/8				
	Drain	- · · · · · · · · · · · · · · · · · · ·	Ø 25/32 (20.0)					
Max. Interunit Piping L				65.6				
Max. Interunit Height D		ft. (m)		49.2				
Chargeless		i ' '		32.8				
Amount of Additional C	Charge of Refrigerant	oz/ft (g/m)		0.21				
Operating Range - Cool		10 ,	50 - 115°F					
Operating Range - Low	-Ambient Cooling*	°F DB		14° -	115°F			
	ling with Optional Air Adjustment Grille*	-		0° - 1	I15°F			
Operating Range - Hea		°F WB		5° -	65°F			
J	Indoor Unit		FDXS	09LVJU	FDXS1	2LVJU		
External Static Pressure		"Wg (Pa)		0.12				
	Н	0.7		305	(8.6)			
	M	1	280 (7.9)					
Airflow Rate	L	cfm (m³/min)	260 (7.4)					
	SL	7	235 (6.7)					
Fan	Speed	Steps	5 Steps, Quiet, Auto					
Air Filter	.,		Removable / Washable					
Dimensions		in.		7-7/8 × 27-9/	/16 × 24-7/16			
$(H \times W \times D)$		(mm)	(200 × 700 × 620)					
Weight		lbs. (kg)	47 (21)					
Sound Pressure Level (H/M/L)	dB(A)	35 / 33 / 31					
,	Outdoor Unit		RXS0	9LVJU	RXS1	2LVJU		
Compressor	Motor Output	W		60	00			
D (;)	Type			R-4	10A			
Refrigerant	Charge	lbs. (kg)				(1.2)		
A:			1,102	(31.2)	1,183	(33.5)		
Airflow Rate L		cfm (m³/min)	989 (28.0)	840 (23.8)	989 (28.0)	840 (23.8)		
Dimensions		in.	21-5/8 × 30-1/8 × 11-1/4					
$(H \times W \times D)$		(mm)	(550 × 765 × 285)					
Weight		lbs. (kg)		75	(34)			
vveigni								

^{*} Cutting a jumper or a dipswitch setting is required. Refer to installation manual.

Unit Com	bination		Power Supply				OFM		IFM	
INDOOR UNIT	OUTDOOR UNIT	Hz - Volts	Voltage Range	MCA	MOCP	RLA	W	FLA	W	FLA
FDXS09LVJU	RXS09LVJU	60 - 208	Min. 187 V Max. 253 V	8.00	15	4.1	22	0.22	62	0.52
LDV202FA20	UV903FA10	60 - 230	IVIIII. 107 V IVIdX. 200 V	0.00	10	3.7	23	0.22	UZ	0.52
FDXS12LVJU	RXS12LVJU	60 - 208	Min. 187 V Max. 253 V	8 75	15	5.9	22	0.22	62	0.52
LDV915FA10	nas izlvju	60 - 230	IVIIII. 107 V IVIdX. 203 V	0.75	10	5.3	Z3	U.ZZ	UZ	0.02



Daikin FDMQ

Ducted Concealed Indoor Unit

Up to 20.2 SEER | Up to 10.6 HSPF

COMFORTABLE LIMITED WARRANTY* PROTECTION



* Complete warranty details available from your local dealer/contractor or at www.daikincomfort.com. To receive the 12-Year Parts Limited Warranty, online registration must be completed within 60 days of installation. Online registration is not required in California or Québec. The duration of warranty coverages in Texas differs in some cases. If product installed in a commercial application, limited warranty period is 5 years.

A ducted concealed ceiling unit provides a completely concealed installation, minimizing the impact on decor. Easily incorporate longer duct runs and high MERV filters with available external static pressures of up to 0.6.

Standard Features

- » Energy Efficient Up to 20.2 SEER, up to 10.6 HSPF, up to 12.7 EER – Variable-Speed, Inverter, Compressor
- » Cooling Range 50° 115°F (Extended operation to -4° - 115°F with facility setting and air adjustment grille)
- » Heating Range 5° 65°F
- » Indoor Sound Pressure as low as 32 dB(A)
- » Outdoor Sound Pressure as Low as 46 dB(A)
- » Auto Changeover
- » Auto-Fan Speed control (with wired controller)
- » Self-Diagnostics with digital display
- » Drain Pan Inspection Port
- » Integral Lift Mechanism
- » Auto Restart After Power Failure
- » Anti-Corrosion Heat Exchanger Treatment
- » Quick Warming Function
- » Hot Start Function
- » Automatic Defrosting
- » Compatible with Daikin One+ Smart Thermostat, DKN Cloud Wi-Fi Adaptor, or Daikin DKN Plus Interface

Part Number	Uptional Accessories for Indoor Unit
BRC1E73	Wired Remote Controller
BRC082A43	Wireless hand held controller (sensor included)
DACA-CP2-1	Maxi Orange Condensate Pump
AZAI6WSCDKA	DKN Cloud Wi-Fi Adaptor
DACA-CP3-1	Mini Condensate Pump
DFBS27A13	MERV 13 Filter Kit for FDMQ 09 & 12
DFBS39A13	MERV 13 Filter Kit for FDMQ 15, 18 & 24
DTST-ONE-ADA-A	Daikin <i>One</i> + Smart Thermostat
AZAI6WSPDKC	Daikin DKN Plus Interface
KRCHS2018-01	Button Sensor Kit
BRC1H71W	Madoka Remote Controller
Part Number	Optional Accessories for Outdoor Unit
DACA-WB-1	Powder-Coated Wall-Mounted Bracket
KEH067A41E(A)	Drain Pan Heater (09/12 MBH)
KEH063A4E	Drain Pan Heater (15/18/24 MBH)
KKP937A4	Drain Plug for OD Unit
KPW937F4	Low Ambient Wind Baffle / Air Adjustment Grille (09/12 MBH)
KPW063B4	Low Ambient Wind Baffle / Air Adjustment Grille (15/18 /24 MBH)
KKG067A41	Back protection wire net (09/12 MBH)
KKG063A42	Back protection wire net (15/18/24 MBH)
KPS067A41	Snow hood (intake side plate) (09/12 MBH)
KPS063A41	Snow hood (intake side plate) (15/18/24 MBH)
KPS067A42	Snow hood (intake rear plate) (09/12 MBH)
KPS063A44	Snow hood (intake rear plate) (15/18/24 MBH)
KPS067A44	Snow hood (outlet) (09/12 MBH)
KPS063A47	Snow hood (outlet) (15/18/24 MBH)
RAQAHLGD2	Rear coil guard (09 & 12)
RAQAHLGD1	Rear coil guard (15, 18 & 24)

IDEAL SOLUTIONS FOR:

- > Renovations, remodeling and new construction
- Sun rooms, basements, garages, hot or cold rooms, attics where the walls tend to be lower, or wherever wall space is at a premium
- Ceiling void or attics which allow for a ducted solution with longer duct runs
- > Homeowners' requiring higher level of filtration
- Homeowners' reluctance to use a visible wall or a floor mounted unit



Auto-Restart – The unit memorizes the operation mode, airflow and temperature settings. Should there be a power failure when the unit is in operation, it will automatically return to the same operating conditions when the power is restored.



Hot Start – (Heat Pump) When the heating operation starts or when the unit changes from cooling to heating, there is no cold draft.





- » Increases the flexibility of the FDMQ systems in both residential and commercial applications by adding a Zoning Box to an indoor unit fan coil
- » Allows several separate ducts to supply air to different individually-controlled zones.
- » The DZK BACnet™ Interface will work with any BACnet/IP compatible Building Management System



Wired* Thermostat



Wireless*
Thermostat
*for DZK Kit



Wireless Lite Thermostat

Daikin FDMQ

Ducted Concealed Indoor Unit

Up to 20.2 SEER | Up to 10.6 HSPF





	Indoor L	Jnit		09RVJU		12RVJU		Q15RVJU	FDMQ1		FDMQ2		
Model	Outdoor	Unit		APJU9A	RX12RN			RMVJUA	RX18RN		RX24RI		
	Outdoor	Ollit	Cooling	Heating	Cooling	Heating	Cooling	Heating	Cooling	Heating	Cooling	Heating	
Capacity Rated		Btu/h	9,000	10,900	10,800	13,600	14,400	18,000	17,600	21,600	21,800	24,000	
Moisture Removal		gal/h	N/A	_	N/A	_	N/A	_	N/A	_	N/A	_	
COP Rated			4	.1	3	.7		3.8	3	.8	3.	8	
EER Rated			11	1.1	11	1.6		12.7		12	2.5		
SEER			17	7.8	19	9.4		20.2	18	3.5	18	1.6	
HSPF			10	0.3			10.6		10).3	1	0	
Piping Connections	Liquid						Ø 1/-	4 (Ø 6.4)					
Triping connoctions	Gas	in. (mm)		Ø 3/8	(Ø 9.5)			Ø 1/2 (Ø 1	2.7)		Ø 5/8 (15.9)		
	Drain	1					Ø 1	(25.0)					
Max. Interunit Piping L	ength			65.6	(20)				98.4 (30				
Max. Interunit Height I	Difference	ft. (m)		49.2	(15)				65.6 (20)				
Chargeless]					32	.8 (10)					
Amount of Additional of Refrigerant	Charge	oz/ft (g/m)					0.2	21 (20)					
Operating Range - Coo	lina						50 -	- 115°F					
Operating Range - Low		05.00					14°	- 115°F					
Operating Range - Coo Air Adjustment Grille*	ling with Optional	- °F DB					-4°	- 115°F					
Operating Range - Hea	nting	°F WB					5°	- 65°F					
	ndoor Unit		FDMQ	FDMQ09RVJU FDMQ12RVJU			FDM	Q15RVJU	FDMQ1	I8RVJU	FDMQ2	4RVJU	
External Static Pressur	e	"Wg(Pa)					0.6	6 (150)					
	Н		343 (9.7)	343 (9.7)	392 (11.1)	392 (11.1)	516 (14.6)	516 (14.6)	675 (19.1)	675 (19.1)	798 (22.6)	798 (22.6)	
A: 0 D .	M	1	290 (8.2)	290 (8.2)	332 (9.4)	332 (9.4)	438 (12.4)	438 (12.4)	572 (16.2)	572 (16.2)	678 (19.2)	678 (19.2)	
Airflow Rate	L	cfm (m³/min)	240 (6.8)	240 (6.8)	275 (7.8)	275 (7.8)	360 (10.2)	360 (10.2)	473 (13.4)	473 (13.4)	558 (15.8)	558 (15.8)	
	SL	1	-	-	-	-	-	-	-	-	-	-	
Fan	Speed	Steps					-						
Air Filter							-						
Dimensions (H × W × D)		in. (mm)			/16 × 31-1/2 00 × 800)			g	3-5/8 × 39-3/8 : (245 × 1,000 :				
Weight		lbs. (kg)		64	(29)			77 (35)		82	(37)		
Sound Pressure Level		dB(A)	32	32	33	33	34	34	35	35	40	40	
0	utdoor Unit		RX09RI	/IVJU9A	RX12RN	/IVJU9A	RX15	RMVJUA	RX18RN	/IVJU9A	RX24RI	AULVN	
Compressor	Motor Output	W			90				1,100				
	Туре						R-410A						
Refrigerant	Charge	lbs. (kg)		2.09	(0.95)			2.49 (1.1	3)		3.20	1.45)	
Airflow Rate	Н	cfm (m³/min)	985 (27.9)	1,105 (31.3)	1,105 (31.3)	1,105 (31.3)	2,313 (65.5)	2,108 (59.7)	2,461 (69.7)	2,553 (72.3)	2,642 (74.8)	2,642 (74.8)	
Dimensions (H × W × D)		in. (mm)			/16 × 11-3/16 75 × 284)			28	-15/16 × 34-1/4 (735 × 870 ×				
Weight		lbs. (kg)		60	(27)			97 (44)			108	(49)	
Sound Pressure Level	Н	dB(A)	46	50	49	51	50	51	54	55	56	58	

^{*} Cutting a jumper or a dipswitch setting is required. Refer to installation manual.

Unit Com	Unit Combination		Power Supply			Compressor	mpressor OFM			M
Indoor Unit	OUTDOOR UNIT	Hz - Volts	Voltage Range	MCA	MOCP	RLA	W	FLA	W	FLA
FDMQ09RVJU	RX09RMVJU9A	60 - 208 60 - 230 60 - 208	Min. 187 V Max. 253 V	9	15	7.5	39	0.13	130	0.63
FDMQ12RVJU	RX12RMVJU9A	60 - 230	Min. 187 V Max. 253 V	9.1	15	7.5	39	0.13	130	0.73
FDMQ15RVJU	RX15RMVJUA	60 - 208 60 - 230	Min. 187 V Max. 253 V	9.7	15	8	91	0.31	230	0.87
FDMQ18RVJU	RX18RMVJU9A	60 - 208 60 - 230	Min. 187 V Max. 253 V	12.8	15	10.75	110	0.38	230	1.22
FDMQ24RVJU	RX24RMVJUA	60 - 208 60 - 208	Min. 187 V Max. 253 V	16.9	20	14.5	125	0.43	230	1.54



Daikin NV series

Wall-Mounted Heat Pump & Cooling Only Up to 17.5 SEER Up to 9.3 HSPF | Up to 9.85 EER

COMFORTABLE LIMITED WARRANTY* PROTECTION



* Complete warranty details available from your local dealer/contractor or at www.daikincomfort.com. Warranty registration not required to receive the 10-Year Parts Limited Warranty for residential or commercial installations. The duration of warranty coverages in Texas differs in some cases.

Daikin NV series is available in both cooling only and heat pump configurations. This feature-packed wall-mount unit offers extended capacity in an elegant design. Comfort Airflow, 3-D Air-flow and Wide Angle Louvers are just a few of the features used in the new NV series to improve comfort in a room.

Standard Features

- » Energy Efficient Up to 17.5 SEER, 9.3 HSPF, up to 9.85 EER – Variable-Speed, Inverter, Compressor
- » Cooling Range: 50° 115°F (Extended operation to -22° -115°F with facility setting and air adjustment grille)
- » Heating Range: 5° 65°F
- » Indoor Sound Pressure as Low as 35 dB(A)
- » Outdoor Sound Pressure as Low as 56 dB(A)
- » Intelligent Eye
- » Power airflow dual flaps and 3-D Airflow
- » Titanium Apatite Photocatalytic Air Purifying Filter
- » Weekly timer
- » Program Dry Function
- » Econo Mode
- » Powerful Operation Mode
- » Backlit Wireless Remote Controller
- » Auto-Changeover
- » Auto-Fan Speed Control
- » Self Diagnostics with Digital Display
- » Auto-Restart After Power Failure
- » Anti-Corrosion Heat Exchanger Treatment
- » Quick Warming Function
- » Hot Start Function
- » Automatic Defrosting
- » Compatible with Daikin One+ Smart Thermostat, DKN Residential Cloud Wi-Fi Adaptor, or DKN Plus Interface

Part Number	Optional Accessories for Indoor Unit
BRC944B2-A08	Wired Remote Controller (Requires 1 cord below)
BRCW901A03	Wired Remote Controller Cord (Shielded wire) 9.8 ft
BRCW901A08	Wired Remote Controller Cord (Shielded wire) 26.3 ft
KAF970A48	Titanium Apatite Deodorizing Filter (Without frame) Standard
KKF910AA4	Remote Controller Loss Prevention with Chain
DTST-ONE-ADA-A	Daikin One+ Smart Thermostat
AZAI6WSCDKB	DKN Residential Cloud Wi-Fi Adaptor
AZAI6WSPDKC	Daikin DKN Plus Interface
Part Number	Outland Assessmins for Outdoor Unit
Part Number	Optional Accessories for Outdoor Unit
KPW063B4	Air Direction Adjustment Grille
	<u> </u>
KPW063B4	Air Direction Adjustment Grille
KPW063B4 KKG063A42	Air Direction Adjustment Grille Back Protection Wire Net
KPW063B4 KKG063A42 KKP937A4	Air Direction Adjustment Grille Back Protection Wire Net Drain Plug - Standard
KPW063B4 KKG063A42 KKP937A4 KEH063A4E	Air Direction Adjustment Grille Back Protection Wire Net Drain Plug - Standard Drain Pan Heater
KPW063B4 KKG063A42 KKP937A4 KEH063A4E KPS063A41	Air Direction Adjustment Grille Back Protection Wire Net Drain Plug - Standard Drain Pan Heater Snow Hood (Intake side panel)

IDEAL SOLUTIONS FOR:

- > Renovations, remodeling and new construction
- Sun rooms, basements, garages, hot or cold rooms, attics where the walls tend to be lower, or wherever wall space is at a premium
- Ceiling void or attic does not allow for a viable duct run option
- Homeowners desiring advanced features for comfort and savings



Low Ambient Cooling – System is able to operate in cooling mode below 0°F (-17.7°C) outside temperature with field settings and/or optional accessories.



3-D Airflow – Combines vertical and horizontal auto-swing to circulate cool/warm air to the corners of large spaces.



Intelligent Eye – The intelligent eye is an infrared sensor with the ability to sense movement in the room. When you are in the room, the air conditioner operates normally. If you leave the room for more than 20 minutes the air conditioner automatically changes to an energy-saving operation. Using the intelligent eye, savings of up to 20% in cooling and up to 30% in heating can be achieved compared to units without this feature.



Auto-Restart – The unit memorizes the operation mode, airflow and temperature settings. Should there be a power failure when the unit is in operation, it will automatically return to the same operating conditions when the power is restored.



Titanium Apatite Photocatalytic Air Purifying Filter – This filter combines the air-purifying filter and titanium apatite photocatalytic deodorizing filter in a single highly effective unit.



Hot Start – (Heat Pump) When the heating operation starts or when the unit changes from cooling to heating, there is no cold draft.



Daikin NV series

Wall-Mounted Cooling Only Up to 17.5 SEER | Up to 9.85 EER





Model	Indoor		FTX30NVJU	FTX36NVJU
	Outdoo	or Unit	RK30NMVJUA	RK36NMVJUA
Capacity Rated		Btu/h	31,400	34,400
(Min. ~ Max.)		Btu/n	(10,200 ~ 31,400)	(10,200 ~ 34,400)
Moisture Removal		gal/h	N/A	N/A
EER Rated			9.85	9.1
SEER			17.5	15.9
	Liquid		Ø 1/4 (Ø	16.4)
Piping Connections	Gas	in. (mm)	Ø 5/8 (Ø	16.0)
	Drain	7 ' '	Ø 5/8 (Ø	16.0)
Max. Interunit Piping Length			98-3/8 (:	
Max. Interunit Height Difference	e	ft. (m)	65-5/8	
Chargeless	-	T	32-13/16	
Amount of Additional Charge o	f Refrigerant	oz/ft. (g/m)	0.32 (3	<u> </u>
Operating Range - Cooling		527 ta (g/111)	50° – 1	
Operating Range - Enhanced Co	nolina*	⊣ ⊢	14° - 11	
Operating Range - Low Ambier		→ °F DB ⊢	-4° - 11	
Operating Range - Ultra Low A			-22° - 1	
operating hange of the Low A	Indoor Unit		FTX30NVJU	FTX36NVJU
	Н		890 (25.2)	915 (25.9)
	M		727 (20.6)	742 (21.0)
Airflow Rate	I	cfm (m³/min)	572 (16.2)	572 (16.2)
	SL	\dashv \vdash	512 (14.5)	512 (14.5)
Fan	Speed	Steps	5 Steps, Qui	
Air Direction Control	Ореец	Oteps	Right, Left, Horizon	
Air Filter			Removable, \	
Dimensions		in.	13-3/8 x 47-1/-	
(H × W × D)		(mm)	13-3/6 x 4/-1/-	
Weight		lbs. (kg)	38 (1	
Sound Pressure Level (H / M / I	/ CI \	dB(A)	53 / 47 / 40 / 37	54 / 47 / 40 / 37
Souria Pressure Level (Fi / IVI / I	Outdoor Unit	UD(A)	RK30NMVJUA	RK36NMVJUA
Compressor	Motor Output	W	KKSUNIVIVJUA 1,92	
Compressor	Typ		1,92 R-410	
Refrigerant		lbs. (kg)	3.64 (1.65)	3.64 (1.65)
	Charge H	IDS. (Kg)	2,528 (71.6)	2,811 (79.6)
Airflow Rate	SL	cfm (m³/min)	۷,۵۷۵ (۱۱.۵)	2,811 (79.0)
Dii] JL	in	- 20 45/40 04/	1/412.5/0
Dimensions (H × W × D)		in.	28-15/16 x 34-1 (735 x 870	
1		(mm)	<u> </u>	
Weight	T 11	lbs. (kg)	133 (60)	133 (60)
Sound Pressure Level	H	dB(A)	56	59

Unit Com	bination		Compressor	OFM		IF.	M			
Indoor Unit	OUTDOOR UNIT	Hz - Volts	Voltage Range	MCA	MOP	RLA	W	FLA	W	FLA
FTX30NVJU	RK30NMVJUA	60 - 208 60 - 230	Min. 187 V Max. 253 V	17	20	16.25	93	0.62	64	0.37
FTX36NVJU	RK36NMVJUA	60 - 208 60 - 230	Min. 187 V Max. 253 V	17	20	16.25	123	0.83	64	0.37



^{*}Activated with a dipswitch setting. Refer to installation manual for more details.

**Activated with a dipswitch setting and use of air direction adjustment grille (KPW063B4). Refer to installation manual for more details.

***Activated with additional dipswitch setting and notes per **. Refer to installation manual for more details.

Daikin NV series

Wall-Mounted Heat Pump Up to 17.5 SEER | Up to 9.3 HSPF

COMFORTABLE LIMITED WARRANTY* PROTECTION



* Complete warranty details available from your local dealer/contractor or at www.daikincomfort.com. Warranty registration not required to receive the 10-Year Parts Limited Warranty for residential or commercial installations. The duration of warranty coverages in Texas differs in some cases.





	Indoor	Unit		NVJU		INVJU		
Model	Outdoor	Unit	RX30N			MVJUA		
	Outdoor	Oilit	Cooling	Heating	Cooling	Heating		
Capacity Rated		Btu/h	31,400	34,800	34,400	36,000		
(Min. ~ Max.)		Dtu/11	(10,200 ~ 31,400)	(10,200 ~ 34,800)	(10,200 ~ 34,400)	(10,200 ~ 36,000		
Moisture Removal		gal/h	N/A	_	N/A	_		
COP Rated			2.	92	2.	78		
EER Rated			9.	85	9	.1		
SEER			17	7.5	15	5.9		
HSPF			9	.3	9	.2		
	Liquid			Ø 1/4	(Ø 6.4)			
Piping Connections	Gas	in. (mm)		Ø 5/8 (Ø 16.0)			
	Drain	1 ` ' [Ø 5/8 (Ø 16.0)			
Max. Interunit Piping Length					3 (29.8)	-		
Max. Interunit Height Differenc	e	ft. (m)		65-5/		-		
Chargeless	-	1,		32-13/				
		oz/ft						
Amount of Additional Charge o	f Refrigerant	(g/m)		0.32	? (30)			
Operating Range - Cooling		13. /		50° –	115°F			
Operating Range - Enhanced Co	nolina**	°F DB			115°F			
Operating Range - Low Ambien		1 '55			115°F			
Operating Range - Low Ambien Operating Range - Heating*	it cooling	°F WD		5° -				
	door Unit	T WVD	ETV20	NVJU		ULVN		
	H		890 (25.2)	960 (27.2)	915 (25.9)	960 (27.2)		
	M	1	727 (20.6)	791 (22.4)	742 (21.0)	791 (22.4)		
Airflow Rate	IVI	cfm (m³/min)	572 (16.2)	629 (17.8)	572 (16.2)	629 (17.8)		
	SL	-	512 (14.5)	544 (15.4)	512 (14.5)	544 (15.4)		
			312 (14.3)			344 (13.4)		
-an	Speed	Steps		5 Steps, C	luiet, Auto			
Air Direction Control				Right, Left, Horiz	ontal, Downward			
Air Filter				Removable	, Washable			
Dimensions		in.		13-3/8 x 47-	1/4 x 10-3/16			
$(H \times W \times D)$		(mm)		(340 x 1,2	200 x 259)			
Weight		lbs. (kg)		38	(17)			
Sound Pressure Level (H / M / L	_ / SL)	dB(A)	53 / 47 / 40 / 37	53 / 46 / 38 / 35	54 / 47 / 40 / 37	53 / 46 / 38 / 35		
	tdoor Unit		RX30N	MVJUA	RX36N	MVJUA		
Compressor	Motor Output	W	1,9	320	1,9	920		
D. C.: .	Туре			R-4	10A			
Refrigerant	Charge	lbs. (kg)	3.64	(1.65)	3.64 (1.65)			
	Н		2,528 (71.6)	2,274 (64.4)	2,811 (79.6)	2,352 (66.6)		
Airflow Rate	SL	cfm (m³/min)						
Dimensions		in.		28-15/16 v 3/	1-1/4 x 12-5/8	1		
		(mm)			70 x 320)			
		1 (111111)						
$(H \times W \times D)$			123		· · · · · · · · · · · · · · · · · · ·	(60)		
	—————————————————————————————————————	lbs. (kg)	133 56	(60)	133	(60)		

^{*}Applicable to heat pump models only, refer to installation manual for more details.

^{***} Activated with a dipswitch setting and use of air direction adjustment grille (KPW063B4). Refer to installation manual for more details.

Unit Combination			Compressor	OFM		IFM				
Indoor Unit	OUTDOOR UNIT	Hz - Volts	Voltage Range	MCA	MOP	RLA	W	FLA	W	FLA
FTX30NVJU	RX30NMVJUA	60 - 208 60 - 230	Min. 187 V Max. 253 V	19.8	20	18.25	93	0.62	64	0.37
FTX36NVJU	RX36NMVJUA	60 - 208 60 - 230	Min. 187 V Max. 253 V	19.8	20	18.25	123	0.83	64	0.37

^{**} Activated with a dipswitch setting. Refer to installation manual for more details.



Daikin LV 30/36 Wall-Mount Cooling Only Up to 19.3 SEER | 10.7 EER

COMFORTABLE LIMITED WARRANTY* PROTECTION



* Complete warranty details available from your local dealer/contractor or at www.daikincomfort.com. Warranty registration not required to receive the 10-Year Parts Limited Warranty for residential or commercial installations. The duration of warranty coverages in Texas differs in some cases

Daikin's LV 30/36 Wall-Mount offers Cooling Only solutions for larger capacity applications. With the optional Ultra Low Ambient Kit, cooling range can be extended to -40°F which is perfect for process cooling applications. The LV 30/36 also has some great features for comfort cooling applications like Comfort Airflow, 3-D Airflow, and an Intelligent Eye for room occupancy sensing.

Standard Features

- » Energy Efficient Up to 19.3 SEER, up to 10.7 EER Variable-Speed, Inverter, Compressor
- » Cooling Range: 50° 115°F (Extended operation to 0° - 115°F with facility setting and air adjustment grille)
- » Heating Range: 5° 65°F
- » Indoor Sound Pressure as Low as 37 dB(A)
- » Outdoor Sound Pressure as Low as 51 dB(A)
- » Intelligent Eye
- » Power airflow dual flaps and 3-D Airflow
- » Titanium Apatite Photocatalytic Air Purifying Filter
- » Weekly timer
- » Program Dry Function
- » Econo Mode
- » Powerful Operation Mode
- » Backlit Wireless Remote Controller
- » Auto-Fan Speed Control
- » Self Diagnostics with Digital Display
- » Auto-Restart After Power Failure
- » Anti-Corrosion Heat Exchanger Treatment
- » Compatible with Daikin One+ Smart Thermostat, DKN Residential Cloud Wi-Fi Adaptor, or DKN Plus Interface

Part Number	Optional Accessories for Indoor Unit
BRC944B2-A08	Wired Remote Controller
BRCW901A08	Wired Remote Controller Cord (Shielded Wire) 26.3 ft
KAF970A48	Titanium Apatite Deodorizing Filter (Without frame) Standard
KKF910AA4	Remote Controller Loss Prevention with Chain
DTST-ONE-ADA-A	Daikin One+ Smart Thermostat
AZAI6WSCDKB	DKN Residential Cloud Wi-Fi Adaptor
AZAI6WSPDKC	Daikin DKN Plus Interface
Part Number	Optional Accessories for Outdoor Unit
KPW5G112	Air Adjustment Grille
KKG063A42	Back protection wire net
2F018535-1	Ultra Low Ambient Kit (30)
2F018535-2	Ultra Low Ambient Kit (36)

IDEAL SOLUTIONS FOR:

- > Renovations, remodeling and new construction
- Sun rooms, basements, garages, rooms with poor airflow
- Ceiling void or attic does not allow for a viable standard ducted solution
- > Mechanical Rooms
- > Server Rooms



Intelligent Eye – The intelligent eye is an infrared sensor with the ability to sense movement in the room. When you are in the room, the air conditioner operates normally. If you leave the room for more than 20 minutes the air conditioner automatically changes to an energy-saving operation. Using the intelligent eye, savings of up to 20% in cooling and up to 30% in heating can be achieved compared to units without this feature.



Titanium Apatite Photocatalytic

Air Purifying Filter – This filter combines the air-purifying filter and titanium apatite photocatalytic deodorizing filter in a single highly effective unit.



3-D Airflow – Combines vertical and horizontal auto-swing to circulate cool/warm air to the corners of large spaces.



Daikin LV 30/36 Wall-Mount Cooling Only Up to 19.3 SEER | 10.7 EER





Model	Indoor Unit		FTXS30LVJU	FTXS36LVJU			
Model	Outdoor Unit		RKS30LVJU	RKS36LVJU			
Capacity Rated		Btu/h	30,000	36,000			
(Min. ~ Max.)		Blu/n	(10,200 ~ 30,000)	(10,200 ~ 36,000)			
Moisture Removal		gal/h	1.5	1.8			
EER Rated			10.71	8.37			
SEER			19.3	17.9			
	Liquid		Ø 3/8	(Ø 9.5)			
Piping Connections	Gas	in. (mm)	Ø 5/8	(Ø 16.0)			
	Drain	7	Ø 5/8	(Ø 16.0)			
Max. Interunit Piping Length			98-1	/2 (30)			
Max. Interunit Height Difference		ft. (m)	65-5	/8 (20)			
Chargeless		7	32-13	/16 (10)			
Amount of Additional Charge of F	Refrigerant	oz/ft. (g/m)	0.2	1 (20)			
Operating Range - Cooling	-		50° -	- 115°F			
Operating Range - Low-Ambient (Cooling*	7	14° -	- 115°F			
Operating Range - Cooling with O	Iptional Air Adjustment Grille*	°F DB	0° –	115°F			
Operating Range - Cooling with U Optional Air Adjustment Grille			-40° – 115°F				
Special Control of the Control of th	Indoor Unit		FTXS30LVJU	FTXS36LVJU			
	Н		706 (20)	770 (21.8)			
A: (I D .	M		611 (17.3)	635 (18.0)			
Airflow Rate	L	cfm (m³/min)	519 (14.7)	519 (14.7)			
	SL	7	473 (13.4)	473 (13.4)			
Fan	Speed	Steps	5 Steps,	Quiet, Auto			
Air Direction Control			Right, Left, Horiz	zontal, Downward			
Air Filter			Removable	e, Washable			
Dimensions		in.	13-3/8 x 47	-1/4 x 9-7/16			
$(H \times W \times D)$		(mm)	(340 x 1,	200 x 240)			
Weight		lbs. (kg)	38	(17)			
Sound Pressure Level (H / M / L /	SL)	dB(A)	47/45/40/37	49/45/40/37			
	Outdoor Unit		RKS30LVJU	RKS36LVJU			
Compressor	Motor Output	W	2,	030			
D (:	Type		R-4	410A			
Refrigerant	Charge	lbs. (kg)	6.17	7 (2.8)			
A: (1 D .	Н			7 (74.4)			
Airflow Rate	SL	cfm (m³/min)	2,316 (65.6)	2,316 (35.6)			
Dimensions	-	in.		37 × 12-5/8			
		(mm)		340 x 320)			
		\ \ \ \	(JJU A 3	140 V 2701			
(H × W × D) Weight		lbs. (kg)	<u> </u>	3 (81)			

 $[\]hbox{* Cutting a jumper or a dipswitch setting is required. Refer to installation manual.}$

Unit Co	Unit Combination		Power Supply					FM		FM
Indoor Unit	OUTDOOR UNIT	Hz - Volts	VOLTAGE RANGE	MCA	MOP	RLA	W	FLA	W	FLA
FTXS30LVJU	RKS30LVJU	60 - 208	Min 107 \/ May 252 \/	19.5	20	13.5	200	0.39	64	0.37
FTX530LVJU	HK930FA10	60 - 230	Min. 187 V Max. 253 V	19.5	20	12.2	200	0.35	04	0.34
FTXS36LVJU	RKS36LVJU	60 - 208	Min. 187 V Max. 253 V	19.5	20	18.9	200	0.39	64	0.37
LIV930FA10	UV930FA10	60 - 230	IVIIII. 107 V IVIAX. 200 V	19.5	20	18.4	200	0.35	04	0.34



Daikin ATMOSPHERA

Single Zone Heating and Cooling System

Up to 27.4 SEER | Up to 13.8 HSPF





* Complete warranty details available from your local dealer/contractor or at www.daikincomfort.com. To receive the 12-Year Parts Limited Warranty, online registration must be completed within 60 days of installation. Online registration is not required in California or Québec. The duration of warranty coverages in Texas differs in some cases. If product installed in a commercial application, limited warranty period is 5 years.

The Daikin ATMOSPHERA Single Zone System is ideal for spot cooling and heating needs in residential and commercial spaces that require heating and cooling even in extreme ambient temperatures. In addition, Daikin ATMOSPHERA is an effective source of heat to offset old, inefficient furnaces or boiler systems.

Standard Features

- » Energy Efficient Up to 27.4 SEER / Up to 13.8 HSPF / Up to 16.3 EER for ultra-efficient cooling and heating operation and reduced operating costs compared to conventional lower-efficiency systems.
- » Enhanced Capacity -
 - Up to 100% rated heating capacity at 5°F WB (-15°C WB) and confirmed continuous operation as low as -13°F WB (-25°C WB) ambient temperature
 - Up to 100% rated cooling capacity at 115°F (46°C)
- » Aligning with Goals of -
 - Decarbonization and Electrification moving towards clean energy: An effective source of heat to comfortably offset older or inefficient sources of heat using fossil fuels
 - Lower GWP refrigerant reduce emissions at the source: Utilizing a refrigerant with lower Global Warming Potential (GWP) compared to conventional refrigerants



Hybrid Cooling – Dehumidifies efficiently even in low cooling loads, and maintains dehumidification effect after the target temperature is reached. Temperature is controlled by mixing the room air



Dehumidification

partially cooling the

effect continues by

Hybrid Cooling after target



CLEAN Operation – The CLEAN function dries the interior of the indoor unit to reduce the amount of condensation present. When COOL or DRY operation is performed, condensation may occur inside the air conditioner. It is recommended to dry the inside of the air conditioner using CLEAN operation.

IDEAL SOLUTIONS FOR:

- > Primary living areas (for example, master bedrooms and living rooms)
- > Hot or cold rooms
- > Rooms with poor air flow



Daikin Comfort Control – With the Daikin Comfort Control app you are always in control. You can use your tablet or smart-phone to access your Daikin ATMOSPHERA system via the internet, no adaptor required.



3-D Airflow – Combines vertical and horizontal auto-swing to circulate cool/warm air to the corners of large spaces.



Simplified Maintenance –The indoor unit has been re-designed for easier removal of the drain pan (compared to other wall-mounted units).



Powerful Operation – Pushing the POWERFUL button on the remote control gives you a boost in cooling or heating power for a 20-minute period, even if the unit is already operating at high capacity.



Comfort Mode – When cooling, the flap positions itself horizontally to keep cold airflow from being blown directly onto the body. When heating, the flap turns vertically downwards to drive warm air to the bottom of the room.



Intelligent Eye – An infrared sensor with the ability to sense movement in the room. If the room is empty for 20 minutes, it changes the set point to start saving energy.



Increased Factory Charge and piping allowances. - Daikin ATMOSPHERA is precharged to serve piping lengths up to 49 ft. (15m), a 50% increase in pre-charge coverage compared to previous models.

Part Number	Optional accessories for Indoor Unit	Part Number	Optional Accessories for Outdoor Unit
BRC944B2-A08*	Wired Remote Controller kit	DACA-WB-1	Powder-Coated Wall-Mounted Bracket
BRCW901A08	Wired Remote Controller Cord - 8m	KPW937F4E	Air Direction Adjustment Grille (09 & 12)
DACA-BRCW901P10	Remote Controller Cable, Plenum Rated, 10 ft	KPW063B4	Air Direction Adjustment Grille (18 & 24)
DACA-BRCW901P25	Remote Controller Cable, Plenum Rated, 25 ft	KEH094A41E	Drain Pan Heater Small (09 & 12)
KAF970A46	Titanium Apatite Deodorizing filter (without frame)	KEH063A4E(A)	Daikin BML Drain Pan Heater Large (18 & 24)
DACA-CP4-1	Condensate Pump	KKG020A41	Back Protection Wire Net (09 & 12)
DACA-CP1-1	Inline Condensate Pump	KKG063A42	Back Protection Wire Net (18 & 24)
DTST-ONE-ADA-A*	Daikin One+ Smart Thermostat	KPS034A41	Snow hood (intake side plate) (09 & 12)
AZAI6WSCDKB*	DKN Residential Cloud Wi-Fi Adaptor	KPS063A41	Snow hood (intake side plate) (18 &24)
AZAI6WSPDKC*	Daikin DKN Plus Interface	KPS034D42	Snow hood (intake rear plate) (09 & 12)
		KPS063A44	Snow hood (intake rear plate) (18 & 24)
* requires KER087A41 s21	conversion connector	KPS034A43	Snow hood (outlet) (09 & 12)
		KPS063A47	Snow hood (outlet) (18& 24)
		KKP937A4	Drain Plug

Daikin ATMOSPHERA

Single Zone Heating and Cooling System Up to 27.4 SEER | Up to 13.8 HSPF





Model	Indoor	Unit		09VVJU		12VVJU 2VVJU		8AA7N 18AA7N		24VVJU 24VVJU
Model	Outdoor	Unit	Cooling		Cooling	Heating	Cooling	Heating	Cooling	Heating
Capacity Rated			9,000	11,000	12,000	13.600	18.000	21,600	21,600	24.000
(Min. ~ Max.)		Btu/h		(4,400 ~ 19,500)						
Max Heating Capacity at 5°F (-15°C)			(4,400 ~ 12,500)	11.000	- 10,000	13,600	(3,000 ~ 22,000)	21.600	(3,000 ~ 20,000)	24.000
Max Heating Capacity at 5 F (-15 C)			-	10,000	-	10,700	-	16,200	-	18.000
COP Rated				4.6		.4		1.8		1.54
COP at 5°F (-15°C)				2		2		.8		1.8
EER Rated				6.3		3.2			2.5	
SEER			2	7.4		5.2	22	2.7		22
HSPF	I 1114	1	1	3.8	1	0.1/4	(Ø 6.4)	1	2.5	
Piping Connections	Liquid Gas	in. (mm)		Ø 3/8 ((V 0 E)	<u>Ø</u> 1/4		(Ø 12.7)	Λ E /0	(Ø 15.9)
Piping Connections	Drain	111. (111111)		<u>W</u> 3/0	<u>M 3.5)</u>	0/5/8/	0 16.0)	(Ø 1Z.7)	J 2/6	(8.51 0)
Max. Interunit Piping Length	Didili			82-1/6	64 (25))0 0/0	10.07	98-1	/2 (30)	
Max. Interunit Height Difference		ft. (m)		65-5/					/64 (25)	
Chargeless		- 11. (111)		03-3/1	0 (20)	40.3	2 (15)	UZ-1/	104 (23)	
Amount of Additional Charge of Refrigerant		oz/ft. (g/m					1 -1			
		02/11. (g/m					2 (20)			
Operating Range - Cooling		°F DB					F (10 ° - 46 °C)			
Operating Range - Low-Ambient Cooling*		(°C DB)					(-10 ° - 46 °C)			
Operating Range - Cooling with Optional Air Ac	djustment Grille*	, - /				-4 ° - 114.8 °F	(-20 ° - 46 °C)			
Operating Range - Heating†		°F WB (°C WB)				-13 ° - 64.4 °F	(-25 °C - 18 °C)			
Indoor Unit			FTXM	09VVJU	FTXM1	I2VVJU	FTXM1	I8VVJU	FTXM	24VVJU
	Н		515 (14.6)	515 (14.6)	557 (15.8)	557 (15.8)	776 (22.0)	776 (22.0)	845 (23.9)	845 (23.9)
Airflow Rate	M	cfm (m³/	340 (9.6)	370 (10.5)	394 (11.2)	412 (11.7)	583 (16.5)	559 (15.8)	652 (18.5)	606 (17.2)
Allilow hate	L	min)	249 (7.1)	304 (8.6)	292 (8.3)	340 (9.6)	482 (13.7)	467 (13.2)	498 (14.1)	498 (14.1)
	SL		219 (6.2)	249 (7.1)	225 (6.4)	255 (7.2)	360 (10.2)	399 (11.3)	451 (12.8)	451 (12.8)
Fan	Speed	Steps				5 Steps, C	Quiet, Auto			
Air Direction Control						Right, Left, Horiz	ontal, Downward	d		
Air Filter						Removable	, Washable			
Dimensions		in.		11-3/4 × 36-1	/4 × 10-13/16			11-3/4 × 43-5	5/16 × 10-13/16	
$(H \times W \times D)$		(mm)		(299 × 92					,100 × 275)	
Weight		lbs. (kg)		29 (3 (15)	
Sound Pressure Level (H / M / L / SL)			45 / 22 / 25 / 22	43 / 35 / 30 / 25		15 / 20 / 22 / 26	10 / 11 / 26 / 22			51 / /2 / 27 / 2/
Outdoor Unit		(UD(A)		19 VVJU		2VVJU		RVVJUA		24VVJU
	Type		IIAIVI	134490	IIVIALI		32	VVJUA	IIAW	24770
Refrigerant	Charge	lbs. (kg)		2.16 (U 88)	11	1	2 98	3 (1.35)	
	H	cfm (m ³ /	1,317 (37.3)	1,296 (36.7)	1,487 (42.1)	1,487 (42.1)	2,119 (60.0)	2,062 (58.4)	2,179 (61.7)	2,119 (60.0)
Airflow Rate	SL	min)	1,183 (33.5)	922 (26.1)	1,317 (37.3)	922 (26.1)	1,833 (51.9)	1.773 (50.2)	1,833 (51.9)	1,833 (51.9)
Dimensions		in.	.,	23-7/16 × 33-1		, 522 (20.7)	.,000 (01.0)	1 1 - (- 1	34-1/4 × 12-5/8	, ,,,,,,,,,,,,,,,,,,,,,,,,,,,,,,,,,,,,,
$(H \times W \times D)$		(mm)		(595 × 84					870 × 320)	
Weight		lbs. (kg)		96 (2 (60)	
Sound Pressure Level	Н	dB(A)	47	49	49	52	54	55	55	56
Somin i leggnin frakti	П	UD(A)	4/	43	43	JZ.	J4	J 00	J 00	JU

^{*} Cutting a jumper or a dipswitch setting is required. Refer to installation manual.

† The installation of an optional drain-pan is recommended in areas where ambient temperature may fall below 5 °F (-15 °C) or in areas of heavy snowfall or high levels of wintertime humidity.

Unit Com	bination	Power Supply			Compressor OFM			IFM		
Indoor Unit	OUTDOOR UNIT	Hz - Volts	Voltage Range	MCA	MOCP	RLA	W	FLA	W	FLA
FTXM09VVJU	RXM09VVJU	60 - 208 60 - 230	Min. 187 V Max. 253 V	12.3	15	12	37	0.31	27	0.25
FTXM12VVJU	RXM12VVJU	60 - 208 60 - 230	Min. 187 V Max. 253 V	12.3	15	12	37	0.31	27	0.25
FTXM18VVJU	RXM18VVJU	60 - 208 60 - 230	Min. 187 V Max. 253 V	18.8	20	18.25	123	0.58	61	0.46
FTXM24VVJU	RXM24VVJU	60 - 208 60 - 230	Min. 187 V Max. 253 V	19.8	20	18.25	123	0.58	61	0.46

[•] Daikin ATMOSPHERA not available in all markets. Contact your local distributor for regional needs and authorized sales of this product.







Multi-Zone Systems

0
Y

Ideal Solutions for:	Wall- Mounted	Ducted	DAIKIN VISTA Cassette	Floor- Mounted
Primary living areas (master bedrooms and living rooms)	✓	✓	✓	✓
Hot or cold rooms	\checkmark	\checkmark	✓	\checkmark
Rooms with poor air flow	\checkmark	\checkmark	✓	\checkmark
New construction	\checkmark	\checkmark	✓	\checkmark
Renovations and remodeling	\checkmark	\checkmark		\checkmark
Secondary bedrooms, offices, garages, basements, attics, and sun rooms	✓	✓		✓
Rooms with soffit ceilings and areas that require short duct runs		✓		
Units can be installed in conditioned spaces or in unconditioned spaces if unit is properly insulated.		✓		
Desire of innovative design and features	✓		✓	



Zoned comfort control

Homeowners fight over temperatures in their homes and have rooms that go unused for long periods. Now they can save energy and control temperatures independently in up to eight separate zones with a single outdoor unit. With available wall-mounted, concealed slim-duct, ceiling cassette, and floor-mounted indoor options, Daikin Multi-Zone Systems offer multiple indoor unit styles to meet all home comfort needs.

Heat or cool multiple spaces independently with 1 outdoor unit

- » Great installation flexibility and a wide choice of styles.
- » Wide range of outdoor units, to which up to 8 indoor units can be connected.
- » All indoor units can be individually controlled.
- » The discrete, robust outdoor unit can easily be mounted onto a roof or terrace, or simply to the outside wall.
- » It is possible to combine different types of indoor units.

Compatible Indoor Units:



Daikin *EMURA* - Designed to perfectly balance technological capability and the beauty of aerodynamics

- » Iconic award winning design and engineering excellence
- » Elegant finish in pure matte white or modern silver
- » Two-area intelligent eye sensor controls comfort and allows for energy savings during unoccupied periods
- » Titanium apatite photo-catalytic air purification



Daikin VISTA - Unique design that integrates seamlessly into the ceiling

- » Iconic award wining design and engineering excellence
- » Elegant finish in white or silver / white combination
- » DC fan motor and two optional intelligence sensors for energy efficiency
- » Outside air integration possible of up to 2-3% of the nominal indoor air volume



FTXS - Discreet wall-mounted unit providing High-Efficiency and comfort

- » Discreet, stylish front panel blends easily with the wall, and matches all interior decors
- » Dry program allows humidity levels to be reduced without variations in room temperature
- » Intelligent Eye function reduces heating or cooling operation during unoccupied periods



FVXS - Floor mounted unit for optimal heating comfort thanks to dual airflow

- » Its low height enables the unit to fit beneath a window
- » Can be installed against a wall or recessed
- » Vertical auto swing moves the louver up and down for efficient air and temperature distribution



FDMQ - Ducted concealed unit capable of up to .6 esp

- » Higher external static pressure capabilities allow for longer duct runs and easily implementing up to MERV 13 filters (compared to units with lower static pressure)
- » Drain Pan inspection port makes it easy to observe drain pan conditions
- » Rear or bottom return air configurations for installation flexibility
- » Outside air integration possible



FDXS/CDXS - Slim duct concealed ceiling unit capable of up to 0.18 esp

- » External static pressure facilitates unit's use with minimal length of duct runs
- » Discretely concealed in the ceiling: only the suction and discharge grills are visible
- » DC fan motor for low energy consumption



Multi-Zone Systems **OUTDOOR UNITS** Daikin AURORA Up to 20 SEER2 | Up to 9.7 HSPF2

* Complete warranty details available from your local dealer/contractor or at www.daikincomfort.com. To receive the 12-Year Parts Limited Warranty, online registration must be completed within 60 days of installation. Online registration is not required in California or Québec.

The duration of warranty coverages in Texas differs in some cases. If product installed in a commercial application, limited warranty period is 5 years.

The Daikin AURORA multi-zone system is a flexible solution for individual zone comfort. Connecting up to 4 indoor units to a single outdoor unit reduces installation space and costs while maximizing comfort and energy efficiency. With a choice of 6 indoor unit types in a wide range of capacities, For all regions, the outdoor units of the multi-zone AURORA heat pump system have been redesigned to withstand extreme weather conditions with excellent energy efficiency ratings.

Standard Features

- » Multi-Zone comfort: One outdoor unit connects up to four separate fan coils individually controlled
- » Energy Efficient Up to 20 SEER2; up to 9.7 HSPF2; Up to 12 EER2 – Variable-Speed, Inverter, Compressor
- » Cooling Range 14° 115°F
- » Heating Range -13° 60°F
- » Up to 100% rated heating capacity at 5°F WB (-15°C WB) with confirmed continuous operation down to -13°F WB (-25°C WB)
- » Quick and easy installation
- » Precision temperature control for individual rooms
- » Space-saving design
- » Quiet operation
- » Fully optimized for R-410A refrigerant
- » World renowned Daikin Inverter "Variable-Speed" compressor technology
- » Add Bullet point 100% cooling capacity at 115F

Part Number	Optional Accessories for Outdoor Unit
KPW063B4	Air Direction Adjustment grille (2/3MXL)
KKG063A42	Back protection wire net (2/3MXL)
KKP937A4	Drain plug (2/3MXL)
KEH063A41E	Drain pan heater (2/3MXL)
KPS063A41	Snow hood (intake side plate) (2/3MXL)
KPS063A44	Snow hood (intake rear plate) (2/3MXL)
KPS063A47	Snow hood (outlet) (2/3MXL)
KEH082A41A	Drain pan heater (4MXL)
KPW082A41	Air Direction Adjustment grille (4MXL)
KKG082A41	Back protection wire net (4MXL)
RAQAHLGD1	Rear coil guard (2/3MXL)

IDEAL SOLUTIONS FOR:

- > Primary living area (master bedrooms and living rooms)
- > Hot or cold rooms
- > Rooms with poor air flow
- > Renovations and remodeling

COMFORTABLE LIMITED

WARRANTY* PROTECTION

- > Basements, attics and garages
- > New construction



Daikin AURORA heat pump for extreme weather conditions – Up to 100% rated heating capacity at 5°F WB (-15°C WB) and confirmed continuous operation, as low as -13°F WB (-25°C WB) ambient temperature.



Outdoor Unit Quiet Operation – can reduce sound levels by 3dB for times when guieter operation is needed.



Auto-Restart – The unit memorizes the operation mode, airflow and temperature settings. Should there be a power failure when the unit is in operation, it will automatically return to the same operating conditions when the power is restored.



Intelligent Defrost Mode* – The outdoor unit will enable this mode to help prevent frost/ice from building up in cold climate conditions. It will also help with longer heating operation time for additional comfort for occupants (compared to HVAC systems without this function).*available on 4MXL only



2/3MXL outdoor unit drain pans have up to 14 holes which allows for effective drainage of condensation. In some case, this improved drain pan

design eliminates the need for drain pan heaters, resulting in higher efficiencies in low ambient temperatures.



New Drain Pan – 4MXL newly designed drain pan on outdoor unit to help prevent condensate from freezing and causing damage to the fan and coil.







Multi-Zone Systems OUTDOOR UNITS Daikin AURORA Up to 20 SEER2 | Up to 9.7 HSPF2

	Madel		2MXL18	WMVJU9	3MXL24V	VMVJU9	4MXL36WVJU9		
	Model		Cooling	Heating	Cooling	Heating	Cooling	Heating	
Capacity Rated		Btu/h	17,800	18,500	24,000	24,000	34,000	36,600	
COP Rated (Min.	- Max.)		_	4.2	_	4.4	_	4.26	
EER2 Rated (Min	Max.)		12	_	11.7	_	11.7	_	
SEER2 / HSPF2					See Performa	nce Table below			
Compressor	Motor Output	W		1,9	20		3,0	000	
Defrigerent	Туре				R-	410A			
Refrigerant	Charge	lbs. (kg)		6.17	2.8)		8.60	(3.9)	
	Н	-6	2,151 (60.9)	2,180 (61.7)	2,094 (59.3)	2,094 (59.3)	3,684 (104.3)	3,356 (95)	
Airflow Rate	M	cfm (m³/min)	2,151 (60.9)	2,180 (61.7)	2,094 (59.3)	1,979 (56.0)	3,029 (85.8)	3,138 (88.9)	
	L	(1119/111111)	1,950 (55.2)	1,118 (31.6)	1,977 (56.0)	1,118 (31.6)	2,756 (78.0)	1,500 (42.5)	
	Motor Output	W	7	78	8	9	1:	26	
Fan	Running Current	А	H: 0.29 / M: 0.29 / L: 0.22	H: 0.30 / M: 0.30 / L: 0.05	H: 0.27 / M: 0.27 / L: 0.23	H: 0.27 / M: 0.23 / L: 0.05	H: 0.76 / M: 0.45 / L: 0.35	H: 0.59 / M: 0.49 / L: 0.17	
	Power Consumption	W	H: 60.1 / M: 60.1 / L: 46.1	H: 62.3 / M: 62.3 / L: 11.1	H: 55.8 / M: 55.8 / L: 48	H: 55.8 / M: 48 / L: 11.1	H: 158.5 / M: 93.3 / L: 73.2	H: 122.9 / M: 102.5 / L: 34.9	
Starting Current	ng Current A		1:	5.5	17	.5	27	7.0	
Dimension		in.		28-15/16 × 34	-1/4 × 12-5/8		34-1/4 x 43-	43-5/16 x 18-1/8	
$(H \times W \times D)$		(mm)		(735 × 87	0 × 320)		(870 x 1,1	100 x 460)	
Weight		lbs. (kg)	1	42	14	13	214 (97)		
Sound Pressure I	_evel	dB(A)	50	51	52	54	53	55	
	Liquid		Ø 1/4×2	(Ø 6.4 × 2)	Ø1/4×3(Ø 6.4×3)	Ø1/4×4	(Ø 6.4 × 4)	
Piping Connections	Gas	in. (mm)	Ø 3/8 × 1, Ø 1/2 × 1	(Ø 9.5 × 1, Ø 12.7 × 1)	Ø 3/8 × 1, Ø 1/2 × 2 (Ø 9.5 × 1, Ø 12.7 × 2)		2, Ø 5/8 × 1(Ø 9.5 × 2, Ø 15.9 × 1)	
	Drain			Ø 5/8 (Ø) () 15.9)			Ø 25)	
14 L. '. D'		6. ()	164 (50) (for Tot	al of Each Room)	,	230 (70) (for T	otal of Each Room)	,	
Max. Interunit Piping Length ft. (m)		82 (25) (for (One Room)		98 (30) (for	One Room)			
Amount of Addit of Refrigerant	ional Charge	oz/ft (g/m)	0.21 (20) (98-7/16	6 ft (30 m) or more)	0.21 (20) (131-5/8 ft (40 m) or more)			,	
May Installation	Height Difference	ft. (m)							
					24-5/8 (7.5) (bet	ween Indoor Units)			
Operating Range		°F DB	14 ° - 115 °F						
Operating Range	- Heating	°F WB			-13 °	° - 60 °F			

0.41 11.75		Power Supply			Comp	ressor	OFM	
Outdoor Unit	Hz - Volts	Voltage Range	MCA	MOCP	MSC	RLA	W	FLA
2MXL18WMVJU9	60 - 208 60 - 230	Min. 187 V Max. 253 V	17	20	15.5	15.5	78	0.43
3MXL24WMVJU9	60 - 208 60 - 230	Min. 187 V Max. 253 V	20.1	25	17.5	17.5	89	0.49
4MXL36WVJU9	60 - 208 60 - 230	Min. 187 V Max. 253 V	30.2	35	27	27	126	0.76

Performance						
	Model	Connected to	SEER2	EER2	HSPF2	
	2MXL18WMVJU9	Non-Ducted	16	12	8.7	
	2MXL18WMVJU9	Ducted	14.3	9	7.7	
	2MXL18WMVJU9	Mixed	15.15	10.5	8.2	
	3MXL24WMVJU9	Non-Ducted	18	11.7	9.7	
Daikin AURORA Performance	3MXL24WMVJU9	Ducted	14.9	8.5	7.8	
	3MXL24WMVJU9	Mixed	16.45	10.1	8.75	
	4MXL36WVJU9	Non-Ducted	20	11.7	9	
	4MXL36WVJU9	Ducted	15.9	9.3	8.1	
	4MXL36WVJU9	Mixed	17.95	10.5	8.55	



4MXL



Multi-Zone Systems OUTDOOR UNITS Daikin MXS series Up to 20.6 SEER2 | up to 9.7 HSPF2

COMFORTABLE LIMITED WARRANTY* PROTECTION



* Complete warranty details available from your local dealer/contractor or at www.daikincomfort.com. To receive the 12-Year Parts Limited Warranty, online registration must be completed within 60 days of installation. Online registration is not required in California or Québec. The duration of warranty coverages in Texas differs in some cases. If product installed in a commercial application, limited warranty period is 5 years.

The Daikin Multi-Zone System is a flexible solution for individual zone comfort. Connecting up to 5 indoor units to a single outdoor unit, without the use of branch provider (BP) boxes, reduces installation space and costs while maximizing comfort and energy savings. With a choice of six indoor unit types in a wide range of capacities, Daikin Multi-Zone Systems allow mixed and matched combinations.

IDEAL SOLUTIONS FOR:

- > Entire homes or floors of homes
- > Multiple zones
- > New construction
- Primary living areas (master bedrooms and living rooms)
- > Basements



2/3/4MXS series models feature an enhanced drain pan with optimal drainage for reduced ice build-up in extreme conditions.



New Drain Pan – 5MXS newly designed drain pan on outdoor unit to help prevent condensate from freezing and causing damage to the fan and coil.

Standard Features

- » Multi-Zone comfort: One outdoor unit connects up to five separate fan coils individually controlled
- » Energy Efficient up to 20.6 SEER2; up to 9.7 HSPF2; up to 11.8 EER2 — Variable-Speed, Inverter, Compressor
- » Cooling Range 14° 115°F
- » Heating Range 5° 60°F
- » Quick and easy installation
- » Precision temperature control for individual rooms
- » Space-saving design
- » Quiet operation
- » Fully optimized for R-410A refrigerant
- » World renowned Daikin Inverter "Variable-Speed" compressor technology
- » Intelligent Defrost Mode*: The outdoor unit will enable this mode to help prevent frost/ice from building up in cold climate conditions. It will also help with longer heating operation time for additional comfort for occupants (compared to HVAC systems without this function). *available on 5MXS only

Part Number	Optional Accessories for Outdoor Unit
KPW063B4	Air direction adjustment grille
KKG063A42	Back protection wire net
KKP937A4	Drain plug
FTDBHML, KEH063A4E	Drain pan heater
KPS063A41	Snow hood (intake side plate)
KPS063A44	Snow hood (intake rear plate)
KPS063A47	Snow hood (outlet)



2/3/4MXS



Multi-Zone Systems OUTDOOR UNITS Daikin MXS series Up to 20.6 SEER2 | up to 9.7 HSPF2

	Model 2MXS18WMVJU9 3MXS24WMVJU9 4MXS36WMVJU9		5MXS48WVJU9								
	Model		Cooling	Heating	Cooling	Heating	Cooling	Heating	Cooling	Heating	
Capacity Rat	ed	Btu/h	17,500	18,500	24,000	24,000	36,000	36,000	47,000	48,500	
COP Rated (N	Vin Max.)		_	3.1~4.0	_	3.0~4.4	_	3.1~4.5	_	3.0~3.9	
EER2 Rated (Min Max.)		8.8~11.8	_	8.5~11.7	_	8.0~9.2	_	8.2~10.5	-	
SEER2 / HSP	F2					See Perform	nance Table below				
Compressor	Motor Output	W	1,10	00		1,9	320		3,0	000	
Refrigerant	Туре						R-410A				
nemyerani	Charge	lbs. (kg)	3.86 (*				(2.8)			(3.9)	
	Н	cfm	2,151 (60.9)	2,180 (61.7)	2,094 (59.3)	2,094 (59.3)	2,611 (73.9)	2,352 (66.6)	3,684 (104.3)	3,356 (95)	
Airflow Rate	M	(m³/min)	2,151 (60.9)	2,180 (61.7)	2,094 (59.3)	1,979 (56.0)	2,438 (69.0)	2,209 (62.5)	3,029 (85.8)	3,138 (88.9)	
	L	, ,	1,950 (55.2)	1,118 (31.6)	1,979 (56.0)	1,118 (31.6)	2,094 (59.3)	1,118 (31.6)	2,756 (78)	1,500 (42.5)	
	Motor Output	W	55		5			39		26	
	Running Current	А	H: 0.37 / M: 0.37 /	H: 0.38 / M: 0.38 /		H: 0.34 / M: 0.29 /	H: 0.49 / M: 0.41 /	H: 0.37 / M: 0.31 /	H: 0.76 / M: 0.45 /	H: 0.59 / M: 0.49 /	
Fan	_		L: 0.28	L: 0.06	L: 0.29	L: 0.06	L: 0.27	L: 0.05	L: 0.35	L: 0.17	
	Power	W	H: 75.9 / M: 75.9 /	H: 78.9 / M: 78.9 /					H: 158.5 / M: 93.3 /	H: 122.9 / M: 102.5 /	
	Consumption		L: 57.2	L: 12.6	L: 59.7	L: 12.6	/ L: 55.8	L: 11.1	L: 73.2	L: 34.9	
Starting Curr	ent	А	14		15		17	7.5	2	,	
Dimension		in.			28-15/16 × 34-				34-1/4 x 43-5/16 x 18-1/8		
$(H \times W \times D)$		(mm)			(735 × 870	· · · · · · · · · · · · · · · · · · ·			(870 x 1,100 x 460)		
Weight		lbs. (kg)	12	-	14			44	216 (98)		
	Liquid		Ø 1/4 × 2 (Ø 6.4 × 2)	Ø 1/4×3	(Ø 6.4 × 3)	Ø 1/4×4	(Ø 6.4×4)	Ø 1/4×5	(Ø 6.4 × 5)	
Piping	Gas	in (mm)	Ø 3/8 × 1, Ø 1/2 × 1 (Ø	705 2 7 7 127 21	Ø 3/8 × 1,	Ø 1/2 × 2		'2×2, Ø 5/8×1	Ø 3/8 × 1, Ø 1/	2 × 2, Ø 5/8 × 2	
Connections	uas	111. (111111)	0 3/0 × 1, 0 1/2 × 1 ()	J J.J X Z, 10 1Z.7 X 1)	(Ø 9.5×1,	Ø 12.7 × 2)	(Ø 9.5 × 1, Ø 12.	7×2 , Ø 15.9 × 1)	(Ø 9.5 × 1, Ø 12.	7 × 2, Ø 15.9 × 2)	
	Drain		Ø 11/16	Ø 18.0)		Ø 11/16	i (Ø 17.5)		Ø 1 (Ø 25)	
May Intarun	Max. Interunit Piping Length ft. (m)		164 (50) (for Tota	l of Each Room)		230 (70) (for Tota	al of Each Room)	of Each Room)		al of Each Room)	
		ft. (m)	82 (25) (for 0	One Room)	82 (25) (for One Room)				98 (30) (for	One Room)	
Amount of Additional Charge oz/ft. (g/m) 0.21 (20) (98-3/8 ft (30 m) or mon			. (00	The state of the s							
oz/ft. (g/m) 0.21 (20) (98-3/8 ft (30 m) or r				ft (30 m) or more) 0.21 (20) (131-1/4 ft (40 m) or more)							
May Installation Height			49-1/4 (15) (between Indoor Unit and Outdoor Unit)								
Difference	icion morgine	ft. (m) 43-174 (15) (between Indoor Units) 24-5/8 (7.5) (between Indoor Units)									
Operating Ra	ange - Cooling	°F DB						1			

Outdoor Unit	Power Supply						OFM	
Outdoor Onit	Hz - Volts	TS VOLTAGE RANGE		MOCP	MSC	RLA	W	FLA
2MXS18WMVJU9	60 - 208 60 - 230	Min. 187 V Max. 253 V	15.5	20	14	14	55	0.38
3MXS24WMVJU9	60 - 208 60 - 230	Min. 187 V Max. 253 V	18.1	25	15.5	15.5	50	0.34
4MXS36WMVJU9	60 - 208 60 - 230	Min. 187 V Max. 253 V	20.9	25	17.5	17.5	89	0.49
5MXS48WVJU9	60 - 208 60 - 230	Min. 187 V Max. 253 V	30.8	35	27	27	126	0.76

Performance							
	Model	Connected to	SEER2	EER2	HSPF2		
	2MXS18WMVJU9	Non-Ducted	16	11.8	8.7		
	2MXS18WMVJU9	Ducted	14.3	8.8	7.7		
	2MXS18WMVJU9	Mixed	15.15	10.3	8.2		
	3MXS24WMVJU9	Non-Ducted	18	11.7	9.7		
	3MXS24WMVJU9	Ducted	14.9	8.5	7.8		
MXS series Performance	3MXS24WMVJU9	Mixed	16.45	10.1	8.75		
IVIAS Series Performance	4MXS36WMVJU9	Non-Ducted	18.1	9.2	9.4		
	4MXS36WMVJU9	Ducted	14.9	8	7.8		
	4MXS36WMVJU9	Mixed	16.5	8.6	8.6		
	5MXS48WVJU9	Non-Ducted	20.6	10.5	9.3		
	5MXS48WVJU9	Ducted	14.5	8.2	7.8		
	5MXS48WVJU9	Mixed	17.55	9.35	8.55		



5MXS

Multi-Zone Systems Daikin *CIRRA* 17 SEER2 | 9 HSPF2 | 10 EER2

COMFORTABLE LIMITED WARRANTY* PROTECTION



Complete warranty details available from your local dealer/contractor or at www.daikincomfort.com. To receive the 10-Year Parts Limited Warranty, online registration must be completed within 60 days of installation. Online registration is not required in California or Québec. The duration of warranty coverages in Texas differs in some cases.

If product installed in a commercial application, limited warranty period is 5 years.

Daikin's Multi-Zone Systems are ideal for multi-room applications desiring individual room comfort in a space-saving design. With the ability to connect two wall-mounted indoor units to a single outdoor unit, this compact and simple solution can provide additional comfort to spaces where other solutions may not be viable. In addition, with a small outdoor unit footprint, the Daikin CIRRA Multi-Zone unit takes up less space on a patio or balcony (compared to other Daikin Multi-Zone outdoor units). Suitable for new build and renovation projects, Daikin Multi-Zone Systems are an innovative, reliable solution for your home or space.

IDEAL SOLUTIONS FOR:

- Multiple zones
- > Primary living areas (master bedrooms and living rooms)



Anti-Corrosion Treatment on Heat Exchanger



Quick Warming Function – Preheats the compressor to shorten the time required to discharge warm air.



Automatic Defrosting – Sensor performs automatic defrosting of the outdoor heat exchanger if necessary, ensuring optimum heating performance.



ECO+ – An intelligent feature that ensures optimum energy consumption while fulfilling basic human comfort needs. Once activated, set temperature will be adjusted automatically to an optimum energy consumption level.



Blue Fin Protection – The hydrophilic coated fin ensures the condensate water moves easily to the drain pan — thus enhancing the cleanliness and lifespan of the cooling coil.



Daikii

Simplified Maintenance – The indoor unit has been re-designed for easier removal of the drain pan, blower wheel, and indoor fan motor (compared to other wall-mounted units).

Reduced size and footprint compared to other Daikin Multi-Zone outdoor units.





Daikin 2MXS

0	utdoor Unit Dimensions (HxWxD)
in <i>CIRRA</i>	21-11/16 x 26-1/2 x 11-3/16
in 2MXS	28-15/16 × 34-1/4 × 12-5/8

Standard Features

» Energy Efficient – 17 SEER2; 9 HSPF2; 10 EER2 — Variable-Speed, Inverter, Compressor

» Cooling Range: 50° - 115°F» Heating Range: 5° - 65°F

Outdoor Unit	Optional Accessories
KPW937F4	Air Direction Adjustment grille
KKG067A41E	Back protection wire net
KEH067A41E	Drain pan heater



Outdoor II	n is		Power Supply					OFM	
Outdoor Unit		Hz - Volts	VOLTAGE RANGE	MCA	MOCP	MSC	RLA	W	FLA
2MX18AXV	JU	60 - 208	Min. 187 V	10.9	15	9.5	9.5	64	0.44
		60 - 230	Max. 253 V						

Cooling operation Heating operation





Cool Air Out

Warm Air Out

Multi-Zone Systems Daikin *CIRRA* 17 SEER2 | 9 HSPF2 | 10 EER2





	Model		CTX07	AXVJU	CTX09	ULVXA	CTX12AXVJU			
	Monei		Cooling	Heating	Cooling	Heating	Cooling	Heating		
Nominal Capacity			7 kBtu/	h Class	9 kBtu/	h Class	12 kBtu/h Class			
Front Panel Color			W	nite	Wh	nite	Wh	nite		
A: 0	Н		310 (8.7)	310 (8.7)	350 (9.9)	350 (9.9)	430 (12.2)	430 (12.2)		
Airflow Rate	M	cfm (m3/min)	280 (7.9)	280 (7.9)	300(4.5)	300(4.5)	340 (9.6)	340 (9.6)		
nate	L	CIIII (IIIO/IIIIII)	249 (7.0)	249 (7.0)	249(7.1)	249(7.1)	249 (7.1)	249 (7.1)		
	SL		142 (4.02)	195 (5.5)	142 (4.02)	195 (5.5)	142 (4.02)	195 (5.5)		
Fan	Motor Output	W		53						
rall	Speed	Steps	3 Steps, Quiet, Auto							
Air Direction Control			Right, Left, Horizontal, Downward							
Air Filter			Removable, Washable							
Power Consumption (Rate	d)	W	38							
Dimensions		in.	11-1/3 x 30-29/32 x 9-27/32							
(H x W x D)		(mm)	(288 x 785 x 250)							
Weight (Mass)		lbs. (kg)	20 (9)							
Sound Pressure Level	H/M/L/SL	dB(A)	37 / 33 / 30 / 19	36 / 32 / 29 / 24	42 / 36 / 30 / 19	41 / 35 / 29 / 24	46 / 39 / 30 / 19	45 / 38 / 29 / 24		
Dii	Liquid				Ø 1/4	(Ø 6.4)				
Piping Connections	Gas	in.(mm)			Ø 3/8	(Ø 9.5)				
	Drain				Ø 3/4	(Ø 19)				

	Model		2MX18	AXVJU	
	Model		Cooling	Heating	
Capacity Rated		kW	17,000	17,000	
COP Rated (Min Max.)			_	3.5	
EER2 Rated (Min Max.)			10	_	
SEER2 / HSPF2				9	
Compressor	Motor Output	W			
Refrigerant	Туре		R-4	10A	
nemgerani	Charge	lbs. (kg)	2.65	(1.2)	
Airflow Rate	Н	cfm (m³/min)	1170 (33.1)	1,300 (36.8)	
	Motor Output	W	2	25	
Fan	Running Current	А	0.37	0.44	
	Power Consumption	W	51	64	
Starting Current		А	9.5		
Dimension		in.	21-11/16 × 26-1/2 × 11-3/16		
$(H \times W \times D)$		(mm)	$(550 \times 675 \times 284)$		
Weight		lbs. (kg)	77	(35)	
Sound Pressure Level		dB(A)	50	51	
	Liquid		Ø 1/4 (Ø 6.4) Ø 3/8 (Ø 9.5)		
Piping Connections	Gas	in. (mm)			
- IFG	Drain	,			
Max. Interunit Piping Length	,	ft. (m)		otal of Each Room) One Room)	
Amount of Additional Charge of Refrigerant		oz/ft. (g/m)	(0	
Max. Installation Height Difference		ft. (m)		oor Unit and Outdoor Unit) veen Indoor Units)	
Operating Range - Cooling		°F DB	50 ° - 115 °F		
Operating Range - Heating		°F WB	5° - 65 °F		



Multi-Zone Systems OUTDOOR UNITS Daikin RMXS_LVJU and BPMKS_A Up to 18.8 SEER | Up to 11.3 HSPF

COMFORTABLE LIMITED WARRANTY* PROTECTION



* Complete warranty details available from your local dealer/contractor or at www.daikincomfort.com. To receive the 12-Year Parts Limited Warranty, online registration must be completed within 60 days of installation. Online registration is not required in California or Québec. The duration of warranty coverages in Texas differs in some cases. If product installed in a commercial application, limited warranty period is 5 years.

The 8-Zone Multi-Zone system is the ultimate, flexible solution for individual zone comfort. Connecting up to eight indoor units to a single outdoor unit reduces installation space and costs while maximizing comfort and energy savings. With a choice of six indoor unit types in a wide range of capacities, the 8-Zone Multi-Zone allows mixed and matched combinations for absolute comfort in almost any residential or light commercial application.


Space Saving Design

- » More than 60% in physical space savings versus a traditional cube style outdoor unit
- » More than 80% in total (including clearances) space savings versus a traditional cube style outdoor unit

Standard Features

- » Multi-Zone comfort: one outdoor unit connects up to eight separate units
- » Energy Efficient up to 18.8 SEER, up to 11.3 HSPF, up to 10.3 EER
- » Cooling Range 23° 115°F
- » Heating Range 5° 60°F
- » Up to 130% connection ratio
- » Long piping lengths up to 633 ft. total
- » Spacing-saving design

Part Number	Optional Accessories for Outdoor Unit
KKPJ5F180	Drain plug
KHRP26Δ22T	BEENET joint





Multi-Zone Systems OUTDOOR UNITS Daikin RMXS_LVJU and BPMKS_A Up to 18.8 SEER | Up to 11.3 HSPF

Longer Refrigerant Piping

Longer refrigerant piping capabilities offers much more flexibility in the choice of installation positions for the indoor units, and greatly simplifies system layout.

Piping Requirements			Allowable Length Details				
	Between outdoor and BP units	Total piping	Piping length between outdoor and BP units \leq 180 ft (55 m) - [Example] a+b+c+d+e \leq 180 ft				
Maximum allow- able length	Between BP and indoor units	length	Piping length between BP and indoor units: 262 ft (80 m) - [Example] f+g+h+i+j+k+l ≤ 262ft				
	Between BP and indoor unit	1 room length	Piping length between BP and indoor unit \leq 49 ft (15 m) - [Example] f, g, h, i, j, k, l \leq 49 ft				
	Between outdoor and indoor units		Difference in height between outdoor and indoor units (H1) ≤ 98 ft (30 m)				
Allancabla baiaba	Between outdoor and BP units	Difference in	Difference in height between outdoor and BP units (H2) ≤ 98 ft (30 m)				
Allowable height	Between BP and BP units	height	Difference in height between BP and BP units (H3) ≤ 49 ft (15 m)				
	Between indoor and indoor units		Difference in height between indoor and indoor units (H4) \leq 49 ft (15 m)				
Minimum allowable	e length	Piping length	Pipe length between outdoor unit and first refrigerant branch kit (<i>REFNET</i> joint) \geq 16.4 ft [Example] a \geq 16.4 ft				
Allowable length af	fter the <i>REFNET</i> branch		Piping length from first refrigerant branch kit (<i>REFNET</i> joint) to indoor unit \leq 131 ft (40 m) [Example] unit 6: b+c+k \leq 131 ft [Example] unit 5: b+e+j \leq 131 ft [Example] unit 3: d+h \leq 131 ft				
Additional refrigerant calculation			R= (Total length (ft/m) of liquid piping size at Ø 3/8 inch (Ø 9.5 mm)) x 0.036 lb./ft (0.054 kg/m) + (Total length (ft/m) of liquid piping size at Ø 1/4 inch (Ø 6.4 mm))				

BPMKS

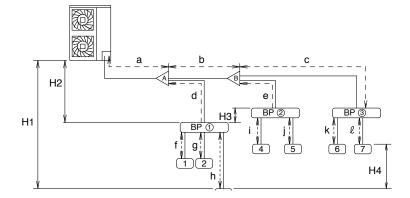
- » Branch Provider Unit
- » Varies the refrigerant volume to meet the cooling or heating requirements of each room connected to the system.
- » Facilitates zone on/off and capacity control to operate rooms individually via zone temperature controls
- » Simple installation with flare nut connections

REFNET joint

» Reduces the amount of work involved in installation and increases the reliability of the system.



REFNET Joint





Multi-Zone Systems OUTDOOR UNITS Daikin RMXS_LVJU and BPMKS_A Up to 18.8 SEER | Up to 11.3 HSPF

	Model	RMXS4	48LVJU			
	Model		Cooling	Heating		
Capacity		Btu/h	48,000	54,000		
COP Rated*			3.	.9		
EER Rated			Can Darfarman	ce Table below		
SEER / HSPF			See renomian	ce lable below		
Compressor	Motor Output	kW	3	3		
Refrigerant	Туре		R-410A			
nemyerani	Charge	lbs. (kg)	8.8 (4.0)			
Fan	Motor Output	kW	0.070 x 2			
rdii	Airflow rate	cfm	3740			
Dimension		in.	52-15/16 x 35-7/16 x 12-5/8			
$(H \times W \times D)$		(mm)	(1,345 x 900 x 320)			
Weight		lbs. (kg)	283	(129)		
Piping	Liquid	in (mm)	3/8 (9.5) C1220T (Flare Connection)		
Connections	Gas	in. (mm)	3/4 (19.1) C1220T (Brazing Connection)			
Operating Range - Cooling		°F DB	23° - 115°F			
Operating Range	- Heating	°F WB	5° - 60°F			

^{*} With non-ducted indoor units

	Mod	el	BPMKS048A2U	BPMKS049A3U		
Power Consumption	1		W	10	10	
Running Current			А	0.05	0.05	
Refrigerant Type				R-410A		
Heat insulation				Both Liquid and Gas Pipes		
Min. Combination			Btu/h	7,0	000	
Max. Combination			Btu/h	48,000 62,000		
Dimension			in.	7-1/16 x 11-9/16 [26-11/16]*		
$(H \times W \times D)$			(mm)	13-3/4 (180 x 294 [678]* x 350)		
Weight			lbs. (kg)	18 (8)	20 (9)	
	Liquid	O.U. side		Ø 3/8 (Ø	1 9.5) x 1	
Piping	Liquid	I.U. side	in (mm)	Ø 1/4 (Ø 6.4) x 2	Ø 1/4 (Ø 6.4) x 3	
Connections	Gas	O.U. side	in. (mm)	Ø 5/8 (Ø	15.9) x 1	
		I.U. side		Ø 5/8 (Ø 15.9) x 2	Ø 5/8 (Ø 15.9) x 3	





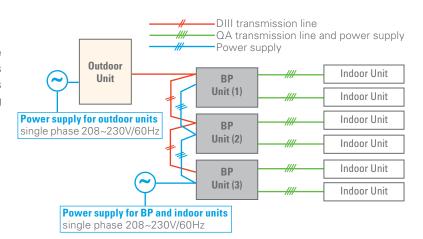
 $[\]^*$:including auxiliary piping length

Unit Combination		Power Supply							OF	M
OUTDOOR UNIT	Hz - Volts	z - Volts Voltage Range		Max	MCA	MOCP	MSC	RLA	W	FLA
DMAYC40IVIII CO		208	187	229	27.0	30	23.7	22.7	70 x 2	0.3 x 2
RMXS48LVJU	60	230	207	253	27.0	30	21.5	20.5	70 x 2	0.3 x 2

MXS series Per	MXS series Performance				
	Non-Ducted	18.8	10.3	11.3	
RMXS48LVJU	Ducted	14.1	9.3	9.6	
	Mixed	16.45	9.8	10.45	

Simplified Electrical Wiring

The outdoor unit and BP units operate from separate 208/230V single-phase power supplies. Indoor units are powered from the BP unit and wired as Daikin's current 4 wire single split systems reducing the wiring size and easing installation





Multi-Zone Systems INDOOR UNITS Daikin *EMURA* Wall-Mounted FTXR_WVJU(W/S)9

COMFORTABLE LIMITED WARRANTY* PROTECTION



* Complete warranty details available from your local dealer/contractor or at www.daikincomfort.com. To receive the 12-Year Parts Limited Warranty, online registration must be completed within 60 days of installation. Online registration is not required in California or Québec. The duration of warranty coverages in Texas differs in some cases.

If product installed in a commercial application, limited warranty period is 5 years.

The Daikin *EMURA* wall-mounted units, are the next generation of home air conditioning is available for Multi-Zone combinations, offering smart technology within a sleek, curved silhouette. Daikin *EMURA* is designed to satisfy a uniquely "Designer" sense of style.

Offering sophisticated solutions for contemporary interiors, the new Daikin *EMURA* combines form and functionality to create an icon of contemporary climate control. Available in silver or pure matte white, Daikin *EMURA* makes a modern design statement on any wall.

Standard Features

- » Indoor Sound Pressure as low as 19* dB(A)
- » 2-Area Intelligent Eye
- » Power airflow dual flaps and 3-D Airflow
- » Titanium Apatite Photocatalytic Air Purifying Filter
- » Weekly Timer
- » Program Dry Function
- » Econo Mode
- » Comfort Mode
- » Powerful Operation Mode
- » Backlit Wireless Remote Controller *On SL fan speed

Optional Features

- » Wired controller
- » Compatible with Daikin One+ Smart Thermostat, DKN Residential Cloud Wi-Fi Adaptor, or DKN Plus Interface

Part Number	Optional Accessories for Outdoor Unit
BRC944B2-A08	Wired Remote Controller kit
DACA-BRCW901P10	Remote Controller Cable, Plenum Rated, 10 ft (For BRC944B2)
DACA-BRCW901P25	Remote Controller Cable, Plenum Rated, 25 ft (For BRC944B2)
DTST-ONE-ADA-A	Daikin One+ Smart Thermostat
AZAI6WSCDKB	DKN Residential Cloud Wi-Fi Adaptor
AZAI6WSPDKC	Daikin DKN Plus Interface
DACA-CP1-1	Condensate Pump (Fits inside all Daikin indoor unit heads - 33 ft head - 22dB)
KAF970A46	07, 15, 18 Class Air-purifying filter with photocatalytic deodorizing function (without frame)
KRP928BB2S	Interface adaptor for DIII-NET



IDEAL SOLUTIONS FOR:

- > Renovations, remodeling and new construction
- Sun rooms, basements, garages, hot or cold rooms, attics where the walls tend to be lower, or wherever wall space is at a premium
- Ceiling void or attic does not allow for a viable duct run option
- Homeowners desiring advanced features for comfort, savings, and a "Designer" sense of style



3-D Airflow – Combines vertical and horizontal auto-swing to circulate cool/warm air to the corners of large spaces.



Comfort Mode – Comfort Mode operation improves comfort. When cooling, the flap positions itself horizontally to prevent cold airflow from being blown directly onto the body. When heating, the flap turns vertically downwards to drive warm air to the bottom of the room.



2-Area Intelligent Eye – The two-area intelligent eye sensor controls comfort in two ways. If the room is empty for 20 minutes, it changes the set point to start saving energy. As soon as someone enters the room, it immediately returns to the original setting. The intelligent eye also directs air flow away from people in the room to avoid cold drafts.



Titanium Apatite Photocatalytic Air Purifying Filter – (Option) This filter combines the air-purifying filter and titanium apatite photocatalytic deodorizing filter in a

single highly effective unit.



Night Set Mode – Rapid changes in room temperature can disturb your sleep. To avoid this, Daikin *EMURA* prevents overheating or overcooling during the night. If the timer is switched on, the unit will automatically set the temperature to 3°F warmer.



Auto-Restart – The unit memorizes the operation mode, airflow and temperature settings. Should there be a power failure when the unit is in operation, it will automatically return to the same operating conditions when the power is restored.

Multi-Zone Systems INDOOR UNITS Daikin *EMURA* Wall-Mounted FTXR_WVJU(W/S)9







Model				UW9 (White) IUS9 (Silver)		UW9 (White) IUS9 (Silver)	FTXR18WVJUW9 (White) FTXR18WVJUS9 (Silver)		
			Cooling	Heating	Cooling	Heating	Cooling	Heating	
Nominal Capacity			9 kBtu/	h Class	12 kBtu	/h Class	18 kBtu/h Class		
Front Panel Color			White (or Silver	White	or Silver	White of	or Silver	
v . u	Н		272 (7.7)	346 (9.8)	335 (9.5)	395 (11.2)	350(9.9)	413 (11.7)	
Airflow Rate	M	cfm (m3/min)	208 (5.9)	258 (7.3)	219 (6.2)	290 (8.2)	275 (7.8)	332 (9.4)	
nate	L	CIIII (III3/IIIIII)	162 (4.6)	201 (5.7)	169 (4.8)	226 (6.4)	226 (6.4)	275 (7.8)	
	SL		134 (3.8)	117 (3.3)	131 (3.7)	131 (3.7)	208 (5.9)	208 (5.9)	
Fan	Motor Output	W	29						
rdii	Speed	Steps	5 Steps, Quiet, Auto						
Air Direction Control			Right, Left, Horizontal, Downward						
Air Filter			Removable, Washable						
Power Consumption (Rate	ed)	W	13	26	26	38	28	42	
Dimensions		in.	11-15/16 x 39-5/16 x 8-3/8						
(H x W x D)		(mm)	(303 x 998 x 212)						
Weight (Mass)		lbs. (kg)			27	(12)			
Sound Pressure Level	H/M/L/SL	dB(A)	38 / 32 / 25 / 19	41 / 34 / 28 / 19	45 / 34 / 26 / 20	45 / 37 / 29 / 20	46 / 40 / 35 / 30	47 / 41 / 35 / 30	
Dining	Liquid				Ø 1/4	(Ø 6.4)			
Piping Connections	Gas	in.(mm)		Ø 3/8	(Ø 9.5)		Ø 1/2 (Ø 12.7)	
Jonnections	Drain				Ø 11/1	6 (Ø 18)			



Multi-Zone Systems INDOOR UNITS Wall-Mounted CTXS07WVJU9 and FTXS WVJU9

COMFORTABLE LIMITED WARRANTY* PROTECTION



* Complete warranty details available from your local dealer/contractor or at www.daikincomfort.com. To receive the 12-Year Parts Limited Warranty, online registration must be completed within 60 days of installation. Online registration is not required in California or Québec. The duration of warranty coverages in Texas differs in some cases. If product installed in a commercial application, limited warranty period is 5 years.

CTXS/FTXS series is a feature-packed, intelligent wall-mounted system that includes intelligent eye for energy savings and horizontal auto swing outlet fins for 3-D airflow comfort.

Standard Features

- » Indoor Sound Pressure as low as 22* dB(A)
- » Intelligent Eye
- » Power airflow dual flaps and 3-D Airflow
- » Titanium Apatite Photocatalytic Air Purifying Filter
- » Weekly Timer
- » Program Dry Function
- » Econo Mode
- » Powerful Operation Mode
- » Backlit Wireless Remote Controller
- » Auto-Changeover
- » Auto-Fan Speed Control *On SL fan speed

Optional Features

- » Wired controller
- » Compatible with Daikin One+ Smart Thermostat, DKN Residential Cloud Wi-Fi Adaptor, or DKN Plus Interface

Part Number	Optional Accessories for Outdoor Unit				
BRC944B2-A08	Wired Remote Controller kit				
DACA-BRCW901P10	Remote Controller Cable, Plenum Rated, 10 ft (For BRC944B2)				
DACA-BRCW901P25	Remote Controller Cable, Plenum Rated, 25 ft (For BRC944B2))				
DTST-ONE-ADA-A	Daikin <i>One</i> + Smart Thermostat				
AZAI6WSCDKB	DKN Residential Cloud Wi-Fi Adaptor				
AZAI6WSPDKC	Daikin DKN Plus Interface				
DACA-CP1-1	Condensate Pump (Fits inside all Daikin indoor unit heads - 33 ft head - 22dB)				
DACA-CP2-1	Condensate Pump (Higher ft head needs - 50 ft head - 38db)				
DACA-CP3-1	Condensate Pump (Will not fit in certain unit size heads - 33 ft head - 22dB)				
KAF952A42	(without frame)				
KAF970A46	07, 15, 18 Class Air-purifying filter with photocatalytic deodorizing function (without frame)				
KRP928BB2S	Interface adaptor for DIII-NET				



IDEAL SOLUTIONS FOR:

- > Renovations, remodeling and new construction
- Sun rooms, basements, garages, hot or cold rooms, attics where the walls tend to be lower, or wherever wall space is at a premium
- Ceiling void or attic does not allow for a viable duct run option
- Homeowners desiring advanced features for comfort and savings



3-D Airflow – Combines vertical and horizontal auto-swing to circulate cool/warm air to the corners of large spaces.



Intelligent Eye – The intelligent eye is an infrared sensor with the ability to sense movement in the room. When you are in the room, the air conditioner operates normally. If you leave the room for more than 20 minutes the air conditioner automatically changes to an energy-saving operation. Using the intelligent eye, savings of up to 20% in cooling and up to 30% in heating can be achieved compared to units without this feature.



Hot Start – (Heat Pump) When the heating operation starts or when the unit changes from cooling to heating, there is no cold draft.



Titanium Apatite Photocatalytic Air Purifying Filter – This filter combines the air-purifying filter and titanium apatite photocatalytic deodorizing filter in a single highly effective unit.



Auto-Restart – The unit memorizes the operation mode, airflow and temperature settings. Should there be a power failure when the unit is in operation, it will automatically return to the same operating conditions when the power is restored.



Powerful Operation Mode – Pushing the POWERFUL button on the remote control gives you a boost in cooling or heating power for a 20-minute period, even if the unit is already operating at high capacity.

Multi-Zone Systems INDOOR UNITS Wall-Mounted CTXS07WVJU9 and FTXS_WVJU9



Model			CTXS07WVJU9		FTXS09WVJU9		FTXS12WVJU9		
			Cooling	Heating	Cooling	Heating	Cooling	Heating	
Nominal Capacity			7 kBtu/h Class 9 kBtu/h Class			h Class	12 kBtu/h Class		
Front Panel Color			White						
	Н	cfm (m³/min)	332 (9.4)	350 (9.9)	381 (10.8)	420 (11.9)	403 (11.4)	438 (12.4)	
Airflow Rate	M		261 (7.4)	290 (8.2)	279 (7.9)	321 (9.1)	307 (8.7)	335 (9.5)	
Alfilow hate	L		194 (5.5)	233 (6.6)	194 (5.5)	233 (6.6)	205 (5.8)	240 (6.8)	
	SL		145 (4.1)	219 (6.2)	145 (4.1)	219 (6.2)	155 (4.4)	212 (6.0)	
Fan	Motor Output	HP	0.03						
	Speed	Steps			5 Steps, C	luiet, Auto			
Air Direction Control			Right, Left, Horizontal, Downward						
Air Filter			Removable, Washable						
Power Consumption (Rated) W		W	18	21	18	21	26	28	
Dimensions in. (H x W x D) (mm)			11-5/8 x 31-1/2 x 8-7/16 (295 x 800 x 215)						
Weight (Mass) lbs. (kg)		20 (9)			22 (10)				
Sound Pressure Level	H/M/L/SL	dB(A)	38 / 32 / 25 / 22	38 / 33 / 28 / 25	41 / 33 / 25 / 22	42 / 35 / 28 / 25	45 / 37 / 29 / 23	45 / 39 / 29 / 26	
Liquid		in. (mm)	Ø 1/4 (6.4)						
Piping Connections	Gas	in. (mm)	Ø 3/8 (9.5)						
	Drain	in. (mm)	Ø 5/8 (16.0)						

Model			FTXS15WVJU9		FTXS18WVJU9		FTXS24WVJU9		
			Cooling	Heating	Cooling	Heating	Cooling	Heating	
Nominal Capacity			15 kBtu/h Class		18 kBtu/h Class		24 kBtu/h Class		
Front Panel Color			White		White		White		
Airflow Rate	Н	cfm (m³/min)	568 (16.1)	593 (16.8)	583 (16.5)	625 (17.7)	643 (18.2)	699 (19.8)	
	M		477 (13.5)	505 (14.3)	484 (13.7)	526 (14.9)	494 (14.0)	572 (16.2)	
	L		385 (10.9)	417 (11.8)	385 (10.9)	431 (12.2)	350 (9.9)	445 (12.6)	
	SL		360 (10.2)	371 (10.5)	360 (10.2)	399 (11.3)	328 (9.3)	403 (11.4)	
Fan	Motor Output	HP	0.06						
	Speed	Steps	5 Steps, Quiet, Auto						
Air Direction Control			Right, Left, Horizontal, Downward						
Air Filter			Removable, Washable						
Power Consumption (Rated) W		38 - 38				69 - 68			
Dimensions in. (H x W x D) (mm)			13-3/8 x 41-5/16 x 9-3/4 (340 x 1,050 x 248)						
Weight (Mass) lbs. (kg)			31 (14)						
Sound Pressure Level	H/M/L/SL	dB(A)	45 / 40 / 35 / 32	43 / 38 / 33 / 30	46 / 41 / 36 / 33	45 / 40 / 35 / 32	51 / 44 / 37 / 34	48 / 42 / 37 / 34	
	Liquid	in. (mm)	Ø 1/4 (6.4)						
Piping Connections	Gas	in. (mm)	Ø 1/2 (12.7)			Ø 5/8 (15.9)			
	Drain	in. (mm)	Ø 5/8 (16)						



Multi-Zone Systems INDOOR UNITS Slim Ducted FDXS LVJU and CDXS

COMFORTABLE LIMITED WARRANTY* PROTECTION



* Complete warranty details available from your local dealer/contractor or at www.daikincomfort.com. To receive the 12-Year Parts Limited Warranty, online registration must be completed within 60 days of installation. Online registration is not required in California or Québec. The duration of warranty coverages in Texas differs in some cases. If product installed in a commercial application, limited warranty period is 5 years.

A slim-ducted concealed ceiling unit provides an extremely unobtrusive, compact solution, where only the discharge and intake grilles are visible. In addition, they free up floor and wall space to minimize the impact on decor.

Standard Features

- » Indoor Sound Pressure as low as 31 dB(A)
- » Program Dry Function
- » Econo Mode
- » Powerful Operation Mode
- » Backlit Wireless Remote Controller
- » Auto-Changeover
- » Auto-Fan Speed Control
- » Self-Diagnostics with Digital Display

Optional Features

- » Wired controller
- » Compatible with Daikin One+ Smart Thermostat, DKN Residential Cloud Wi-Fi Adaptor, or DKN Plus Interface

Part Number	Optional Accessories for Outdoor Unit
BRC944B2-A08	Wired Remote Controller kit
DACA-BRCW901P10	Remote Controller Cable, Plenum Rated, 10 ft (For BRC944B2)
DACA-BRCW901P25	Remote Controller Cable, Plenum Rated, 25 ft (For BRC944B2)
DTST-ONE-ADA-A	Daikin One+ Smart Thermostat
AZAI6WSCDKB	DKN Residential Cloud Wi-Fi Adaptor
AZAI6WSPDKC	Daikin DKN Plus Interface
DACA-CP1-1	Condensate Pump (33 ft head - 22dB)
DACA-CP2-1	Condensate Pump (Higher ft head needs - 50 ft head - 38db)
DACA-CP3-1	Condensate Pump (33 ft head - 22dB)
KRP928BB2S	Interface adaptor for DIII-NET
DACA-ARCW901P10	IR Receiver Box Cable, Plenum Rated, 10ft
DACA-ARCW901P25	IR Receiver Box Cable, Plenum Rated, 25ft
KDT25N32	09, 12 Class Insulation kit for high humidity
KDT25N50	15, 18 Class Insulation kit for high humidity

IDEAL SOLUTIONS FOR:

- > Renovations, remodeling and new construction
- Sun rooms, basements, garages, hot or cold rooms, attics where the walls tend to be lower, or wherever wall space is at a premium
- Ceiling void or attic does not allow for a viable standard ducted solution
- Homeowners' reluctance to use a visible wall or a floor mounted unit



Hot Start – (Heat Pump) When the heating operation starts or when the unit changes from cooling to heating, there is no cold draft.



Powerful Operation Mode – Pushing the POWERFUL button on the remote control gives you a boost in cooling or heating power for a 20-minute period, even if the unit is already operating at high capacity.



Note: FDXS and CDXS indoor units are now only rated with RMXS48LVJU

Multi-Zone Systems INDOOR UNITS Slim Ducted FDXS_LVJU and CDXS



	Model		CDXS	7LVJU	FDXS	FDXS09LVJU FDXS12LVJU		12LVJU	
	Model		Cooling	Heating	Cooling	Heating	Cooling	Heating	
Nominal Capacity			7 kBtu/	'h Class	9 kBtu	/h Class	12 kBtu/h Class		
External Static Pressure		inAq (Pa)	0.12	? (30)	0.12	2 (30)	0.13	2 (30)	
	Н		305 (8.6)	305 (8.6)	305 (8.6)	305 (8.6)	305 (8.6)	305 (8.6)	
Airflow Rate	M	cfm (m³/min)	280 (7.9)	280 (7.9)	280 (7.9)	280 (7.9)	280 (7.9)	280 (7.9)	
All llow hate	L	CIIII (IIIP/IIIIII)	260 (7.4)	260 (7.4)	260 (7.4)	260 (7.4)	260 (7.4)	260 (7.4)	
	SL		235 (6.7)	235 (6.7)	235 (6.7)	235 (6.7)	235 (6.7)	235 (6.7)	
Fan	Motor Output	W	62						
FdII	Speed	Steps	5 Steps, Quiet, Auto						
Air Filter			Removable, Washable						
Power Consumption (Ra	ted)	W				72			
Dimensions		in. (mm)	7-7/8×27-9/16×24-7/16						
$(H \times W \times D)$		111. (111111)			(200×7)	'00 × 620)			
Weight (Mass)		lbs. (kg)	47 (21)						
Sound Pressure Level	H/M/L	dB(A)			35/3	33 / 31			
	Liquid		Ø 1/4 (Ø 6.4)						
Piping Connections	Gas	in. (mm)		Ø 3/8 (Ø 9.5)					
	Drain				Ø 25/3	32 (Ø 20)			

	Model		CDXS1	15LVJU	CDXS1	8LVJU	CDXS	24LVJU
	wodei		Cooling	Heating	Cooling	Heating	Cooling	Heating
Nominal Capacity	Nominal Capacity		15 kBtu	/h Class	18 kBtu	/h Class	24 kBtu	/h Class
External Static Pressure	е	inAq (Pa)	0.16	(40)	0.16	(40)	0.16	6 (40)
	Н		424 (12.0)	424 (12.0)	424 (12.0)	424 (12.0)	565 (16)	565 (16)
Airflow Data	M	cfm (m³/min)	388 (11.0)	388 (11.0)	388 (11.0)	388 (11.0)	523 (14.8)	523 (14.8)
Airflow Rate	L	Cim (m ^e /min)	353 (10.0)	353 (10.0)	353 (10.0)	353 (10.0)	477 (13.5)	477 (13.5)
	SL		297 (8.4)	297 (8.4)	297 (8.4)	297 (8.4)	395 (11.2)	395 (11.2)
Fon	Motor Output	W	130					
Fan	Speed	Steps	5 Steps, Quiet, Auto					
Air Filter					Removable	, Washable		
Power Consumption (Ra	ated)	W		1	72		1	60
Dimensions (H × W × D)		in. (mm)	7-7/8 x 35-7/16 x 24-7/16 (200 x 900 x 620)					/16 x 24-7/16 100 x 620)
Weight		lbs. (kg)	60 (27)				66	(30)
Sound Pressure Level	H/M/L/SL	dB(A)		37 / 35	/ 33 / 31		38/36	/34/32
	Liquid							
Piping Connections	Gas	in. (mm)		Ø 1/2 (Ø 12.7)			Ø 5/8 (Ø 15.8)	
	Drain		Ø 1-1/32 (Ø 26) Ø 25/32 (Ø 20)) Ø 1-1/32 (Ø 26) Ø 25/32 (Ø 20))			Ø 1-1/32 (Ø 26) Ø 25/32 (Ø 20))		

Multi-Zone Systems INDOOR UNITS Ducted Concealed CDMQ07WVJU9 and FDMQ WVJU9

COMFORTABLE LIMITED WARRANTY* PROTECTION



* Complete warranty details available from your local dealer/contractor or at www.daikincomfort.com. To receive the 12-Year Parts Limited Warranty, online registration must be completed within 60 days of installation. Online registration is not required in California or Québec. The duration of warranty coverages in Texas differs in some cases. If product installed in a commercial application, limited warranty period is 5 years.

A ducted concealed ceiling unit provides a completely concealed installation, minimizing the impact on decor. Easily incorporate longer duct runs and MERV filters with available external static pressures of up to 0.6.

Standard Features

- » Indoor Sound Pressure as low as 32 dB(A)
- » Auto-Fan Speed control (with wired controller)
- » No optional adaptor needed for DIII-connection, link your unit into the wider building management system
- » Self-Diagnostics with digital display
- » Drain Pan Inspection Port
- » Integral lift mechanism
- » Compatible with Daikin One+ Smart Thermostat, DKN Cloud Wi-Fi Adaptor, or Daikin DKN Plus Interface

Part Number	Optional Accessories for Outdoor Unit
BRC1E73	Wired Remote Controller
KRCS01-4B	Remote Sensor
BRC082A43	Wireless handheld controller (sensor included)
AZAI6WSCDKA	DKN Cloud Wi-Fi Adaptor
DTST-ONE-ADA-A	Daikin <i>One</i> + Smart Thermostat
AZAI6WSPDKC	Daikin DKN Plus Interface
KRCHS2018-01	Button Sensor Kit
BRC1H71W	Madoka Remote Controller
DFBS27A13	MERV 13 Filter Kit for FDMQ 09 & 12
DFBS39A13	MERV 13 Filter Kit for FDMQ 15, 18 & 24



IDEAL SOLUTIONS FOR:

- > Renovations, remodeling and new construction
- Sun rooms, basements, garages, hot or cold rooms, attics where the walls tend to be lower, or wherever wall space is at a premium
- Ceiling void or attics which allow for a ducted solution with longer duct runs
- > Homeowners requiring higher level of filtration
- › Homeowners' reluctance to use a visible wall or a floor mounted unit



Program dry function – This gives priority to reducing the level of humidity in the room rather than room temperature.



Hot Start – (Heat Pump) When the heating operation starts or when the unit changes from cooling to heating, there is no cold draft.





- » Increases the flexibility of the FDMQ systems in both residential and commercial applications by adding a Zoning Box to an indoor unit fan coil
- » Allows several separate ducts to supply air to different individually-controlled zones.
- » The DZK BACnet™ Interface will work with any *BACnet*/IP compatible Building Management System



Wired* Thermostat



Wireless* Thermostat *for DZK Kit



Wireless Lite* Thermostat

Multi-Zone Systems INDOOR UNITS Ducted Concealed CDMQ07WVJU9 and FDMQ_WVJU9



	Madel		FDMQ	9WVJU9	FDMQ1	2WVJU9	FDMQ15\	DMQ15WVJU9			
	Model		Cooling	Heating	Cooling	Heating	Cooling	Heating			
Nominal Capacity			9 kBtı	ı/h Class	12 kBt	u/h Class	15 kBtu/h	Class			
External Static Pressure *		inH20		0.2(0.6-0.12)							
external static riessu	ie	Pa				50 (150-30)					
	Н		293 (8.3)	293 (8.3)	371 (10.5)	371 (10.5)	448 (12.7)	448 (12.7)			
	M	ofm (m3/min)	265 (7.5)	265 (7.5)	318 (9.0)	318 (9.0)	399 (11.3)	399 (11.3)			
Airflow Rate	L	cfm (m³/min)	233 (6.6)	233 (6.6)	261 (7.4)	261 (7.4)	350 (9.9)	350 (9.9)			
Fan	SL	1	-	-	-	-	-	-			
_ Mot	Motor Output	HP	0.17		(1.17	0.31				
ran	Speed	Steps	-								
Air Filter **						-					
Power Consumption (F	Rated)	W				_					
Dimensions (H × W ×	D)	in. (mm)			-9/16 × 31-1/2 700 × 800)		9-5/8 × 39-3/ (245 × 1,00				
Weight (Mass)		lbs. (kg)		6	4 (29)		77 (3	5)			
Sound Pressure Level	H/M/L	dB(A)	32			33	34				
	Liquid					Ø 1/4 (Ø 6.4)	(Ø 6.4)				
Piping Connections	Gas	in. (mm)	Ø 3/8		8 (Ø 9.5)		Ø 1/2 (Ø	12.7)			
	Drain	1 [Ø 1 (25.0)						

^{*} External static pressure is changeable in 13 stages by remote controller

^{**} Air filter is not standard accessory, but please mount it in the duct system of the suction side. Select its dust collection efficiency (gravity method) 50% or more

	Madel		FDMQ18W	VJU9	FDMQ2	4WVJU9		
	Model		Cooling	Heating	Cooling	Heating		
Nominal Capacity			18 kBtu/h (Class	24 kBtı	ı/h Class		
External Static Pressu	ro	inH20		0.2(0).6-0.12)			
External Static Fressu	le .	Pa		50 (150-50)			
	Н		614 (17.4)	614 (17.4)	731 (20.7)	731 (20.7)		
Airflow Rate	M	cfm (m³/min)	523 (14.8)	523 (14.8)	621 (17.6)	621 (17.6)		
All llow nate	L		431 (12.2)	431 (12.2)	512 (14.5)	512 (14.5)		
	SL		-	-	-	-		
Fan	Motor Output	HP		0.31				
rall	Speed	Steps	-					
Air Filter					-			
Power Consumption (F	Rated)	W			-			
Dimensions (H × W × D)		in. (mm)			3-3/8 × 31-1/2 ,000 × 800)			
Weight		lbs. (kg)		8	2 (37)			
Sound Pressure Level	Н	dB(A)	35		l.	40		
	Liquid		Ø 1/4 (Ø 6.4)					
Piping Connections	Gas	in. (mm)	Ø 1/2 (Ø 1	Ø 1/2 (Ø 12.7) Ø 5/8 (
	Drain] [1 (25.0)		



Multi-Zone Systems INDOOR UNITS Floor-Mounted FVXS_WVJU9

COMFORTABLE LIMITED WARRANTY* PROTECTION



* Complete warranty details available from your local dealer/contractor or at www.daikincomfort.com. To receive the 12-Year Parts Limited Warranty, online registration must be completed within 60 days of installation. Online registration is not required in California or Québec. The duration of warranty coverages in Texas differs in some cases. If product installed in a commercial application, limited warranty period is 5 years.

Floor-mounted units are simple to install and can be setup in various configurations, on the floor or hanging low on a wall. Its low height enables the unit to fit beneath a window. The airflow distribution pattern of Daikin's floor-mounted unit is ideal for heating a space, and is a perfect replacement to traditional radiant systems.

Standard Features

- » Indoor Sound Pressure as low as 23* dB(A)
- » Washable Air Filter
- » Program Dry Function
- » Econo Mode
- » Powerful Operation Mode
- » Titanium Apatite Photocatalytic Air Purifying Filter
- » Backlit Wireless Remote Controller
- » Outdoor Unit Quiet Operation
- » Auto-Changeover
- » Auto-Fan Speed Control
- » Self-Diagnostics with Digital Display*On SL fan speed

Optional Features

- » Wired controller
- » Compatible with Daikin One+ Smart Thermostat, DKN Residential Cloud Wi-Fi Adaptor, or DKN Plus Interface

Part Number	Optional Accessories for Outdoor Unit
BRC944B2-A08	Wired Remote Controller kit
DACA-BRCW901P10	Remote Controller Cable, Plenum Rated, 10 ft (For BRC944B2)
DACA-BRCW901P25	Remote Controller Cable, Plenum Rated, 25 ft (For BRC944B2)
DTST-ONE-ADA-A	Daikin One+ Smart Thermostat
AZAI6WSCDKB	DKN Residential Cloud Wi-Fi Adaptor
AZAI6WSPDKC	Daikin DKN Plus Interface
DACA-CP1-1	Condensate Pump (Fits inside all Daikin indoor unit heads - 33 ft head - 22dB)
DACA-CP2-1	Condensate Pump (Higher ft head needs - 50 ft head - 38db)
DACA-CP3-1	Condensate Pump (Will not fit in certain unit size heads - 33 ft head - 22dB)
KRP928BB2S	Interface adaptor for DIII-NET
KAF968A42 or KAF968B42	Titanium apatite photocatalytic air-purifying filter (without frame)

IDEAL SOLUTIONS FOR:

- Cold regions where homeowners want to enjoy a reliable, energy efficient source of heat
- > Renovations, remodeling and new construction
- Sun rooms, basements, garages, hot or cold rooms, attics where the walls tend to be lower, or wherever wall space is at a premium
- Ceiling void or attic does not allow for a viable duct run option



Auto-Restart – The unit memorizes the operation mode, airflow and temperature settings. Should there be a power failure when the unit is in operation, it will automatically return to the same operating conditions when the power is restored.



Titanium Apatite Photocatalytic Air Purifying Filter – This filter combines the air-purifying filter and titanium apatite photocatalytic deodorizing filter in a single highly effective unit.



Program dry function – This gives priority to reducing the level of humidity in the room rather than room temperature.



Comfort Mode – Comfort Mode operation improves comfort. When cooling, the flap positions itself horizontally to prevent cold airflow from being blown directly onto the body. When heating, the flap turns vertically downwards to drive warm air to the bottom of the room.



Hot Start – (Heat Pump) When the heating operation starts or when the unit changes from cooling to heating, there is no cold draft.



Powerful Operation Mode – Pushing the POWERFUL button on the remote control gives you a boost in cooling or heating power for a 20-minute period, even if the unit is already operating at high capacity.



Multi-Zone Systems INDOOR UNITS Floor-Mounted FVXS_WVJU9



	Model		FVXS0	eULVWe	FVXS12	WVJU9	FVXS15	WVJU9	FVXS1	FVXS18WVJU9	
	Model		Cooling	Heating	Cooling	Heating	Cooling	Heating	Cooling	Heating	
Nominal Capacity			9 kBtu	/h Class	12 kBtu	/h Class	15 kBtu	/h Class	h Class 18 kBtu/h Class		
Front Panel Color						V	/hite				
	Н		290 (8.2)	311 (8.8)	300 (8.5)	332 (9.4)	378 (10.7)	417 (11.8)	378 (10.7)	417 (11.8)	
Airflow Rate	M	cfm (m³/min)	230 (6.5)	244 (6.9)	237 (6.7)	258 (7.3)	325 (9.2)	357 (10.1)	325 (9.2)	357 (10.1)	
Alfilow hate	L	CIIII (III=/IIIIII)	169 (4.8)	177 (5.0)	173 (4.9)	184 (5.2)	275 (7.8)	300 (8.5)	275 (7.8)	300 (8.5)	
	SL		145 (4.1)	155 (4.4)	159 (4.5)	166 (4.7)	233 (6.6)	251 (7.1)	233 (6.6)	251 (7.1)	
Fan	Motor Output	W	0	.02				0.03			
	Speed	Steps				5 Steps,	Quiet, Auto				
Air Direction Contr	ol					Right, Left, Hori	zontal, Downward				
Air Filter						Removabl	e, Washable				
Power Consumption	n (Rated)	W	15	17	15	17	27	34 - 34	27	34 - 34	
Dimensions (H x W x D)		in. (mm)					7-9/16 x 8-1/4 700 x 210)				
Weight (Mass)		lbs. (kg)				31	l (14)				
Sound Pressure Level	H/M/L/SL	dB(A)	38 / 32	/ 26 / 23	39 / 33	/ 27 / 24	44 / 40 / 36 / 32	45 / 40 / 36 / 32	44 / 40 / 36 / 32	45 / 40 / 36 / 32	
Dining	Liquid					Ø 1/4	4 (Ø 6.4)				
Piping Connections	Gas	in. (mm)		Ø 3/8				Ø 1/2	(Ø 12.7)		
COLLICCTIONS	Drain					Ø 13/	16 (Ø 20)				

Multi-Zone Systems INDOOR UNITS Daikin *VISTA* Ceiling Cassette FFQ_W2VJU9

COMFORTABLE LIMITED WARRANTY* PROTECTION



* Complete warranty details available from your local dealer/contractor or at www.daikincomfort.com. To receive the 12-Year Parts Limited Warranty, online registration must be completed within 60 days of installation. Online registration is not required in California or Québec. The duration of warranty coverages in Texas differs in some cases. If product installed in a commercial application, limited warranty period is 5 years.

The Daikin VISTA ceiling cassettes are a remarkable blend of iconic design and engineering excellence with an elegant white or a silver and white finish. Fitting within the ceiling grid and discreetly mounted to the ceiling itself, Daikin VISTA is stylish, low profile, and compact. High-Efficiency and comfort is delivered through the combined use of floor and presence sensors (optional). It is also possible to close individual louvers via the wired remote control for personalized comfort.

Standard Features

- » Indoor Sound Pressure as low as 29 dB(A)
- » Energy efficient thanks to specially developed small tube heat exchanger, DC fan motor and two optional intelligent sensors
- » No optional adaptor needed for DIII-connection, link your unit into the wider building management system
- » Draft Prevention
- » Program Dry Function
- » Hot Start Function
- » Auto-Fan Speed Control (with wired controller)
- » Self-Diagnostics with Digital Display
- » Schedule TIMER operation (with wired controller)

Optional Features

- » Wired controller
- » Fresh air integration possible
- » Presence and Floor Sensor
- » Compatible with Daikin One+ Smart Thermostat, DKN Cloud Wi-Fi adaptor or Daikin DKN Plus Interface.

Part Number	Optional Accessories for Outdoor Unit
BRC1E73	Wired Navigation Remote Controller
AZAI6WSCDKA	DKN Cloud Wi-Fi Adaptor
DTST-ONE-ADA-A	Daikin <i>One</i> + Smart Thermostat
AZAI6WSPDKC	DKN Plus Interface
KRCHS2018-01	Button Sensor Kit
BRC082A42W	Wireless Remote Controller (White)
BRC082A42S	Wireless Remote Controller (Silver)
BYFQ60C2W1S	Low Profile Decoration Panel (Silver) - 1-13/16×24-7/16 × 24-7/16
BYFQ60C2W1W	Low Profile Decoration Panel (White) - 1-13/16×24-7/16×24-7/16
BRYQ60A2S	Sensor kit (Silver) intelligent Eye, Comfort Airflow, and Floor Sensor
BRYQ60A2W	Sensor kit (White) intelligent Eye, Comfort Airflow, and Floor Sensor
BDBHQ44C60	Sealing member of air discharge outlet
KAF441C60	Long life filter

IDEAL SOLUTIONS FOR:

- > Renovations, remodeling and new construction
- Sun rooms, basements, garages, hot or cold rooms, attics where the walls tend to be lower, or wherever wall space is at a premium
- Ceiling void or attic does not allow for a viable standard ducted solution
- Homeowners' reluctance to use a visible wall or a floor mounted unit



Draft Reduction – This system directs warm air to the floor in winter and cool air across the room in summer for optimal efficiency and comfort. The large flap governs airflow direction while the small flap (or diffuser) swings, producing fine air currents that help circulate the air around the room.




Individual Louver Control – The new louver changes the delivery angle to horizontal for cooling and vertical for heating operation, to keep cold or warm air from blowing directly onto your body.



Included in the optional sensor kit: Presence and Floor Sensor (optional part #BRYQ60A2W or BRYQ60A2S) –

The presence and floor sensors are infrared sensors with the ability to sense movement in the room. When you are in the room, the system operates normally. If you leave the room for more than 20 minutes the system automatically changes to an energy-saving operation. The floor sensor detects the average floor temperature and ensures even temperature distribution between ceiling and floor.



The Daikin *VISTA* Ceiling Cassette fits within a 2'x 2' ceiling grid and can be installed in close proximity to other building accessories.

Multi-Zone Systems INDOOR UNITS Daikin VISTA Ceiling Cassette FFQ_W2VJU9






	Model		FFQ.09V	/2VJU9	FFQ12V	V2VJU9	
	wodei		Cooling	Heating	Cooling	Heating	
Nominal Capacity			9 kBtu/	h Class	12 kBtu	/h Class	
	Н		378 (10.7)	399 (11.3)	406 (11.5)	427 (12.1)	
Airflow Rate	M	cfm (m³/min)	339 (9.6)	357 (10.1)	353 (10.0)	371 (10.5)	
	L		268 (7.6)	282 (8.0)	268 (7.6)	282 (8.0)	
Fan	Speed	Steps		Turbo fa	n, 3 steps		
Air Direction Control				+			
Dimensions		in.		10-1/4 × 22	-5/8 × 22-5/8		
$(H \times W \times D)$		(mm)		(260 × 5	575 × 575)		
Weight		lbs. (kg)		36	(16)		
Sound Pressure Level	H/M/L	dB(A)	38 / 3	5 / 29	39 / 3	86 / 30	
Heat Insulation				Both Liquid	and Gas Pipes		
	Liquid			Ø 1/4	(Ø 6.4)		
Piping Connections	Gas	in. (mm)	Ø 3/8 (Ø 9.5)				
	Drain	1		Ø 1-1/	32 (Ø 26)		

	Model		FFQ09W	/2VJU9	FFQ12W2VJU9		
	viouei		Cooling	Heating	Cooling	Heating	
Nominal Capacity			15 kBtu/	h Class	18 kBtu/	h Class	
	Н		420 (11.9)	441 (12.5)	448 (12.7)	498 (14.1)	
Airflow Rate	M	cfm (m³/min)	367 (10.4)	385 (10.9)	378 (10.7)	420 (11.9)	
	L		293 (8.3)	307 (8.7)	275 (7.8)	30 (8.7)	
Fan	Speed	Steps		Turbo fa	ın, 3 steps		
Air Direction Control					+		
Dimensions (H × W × D)		in. (mm)			?-5/8 × 22-5/8 575 × 575)		
Weight		lbs. (kg)	36 (16)	39 (1	7.5)	
Sound Pressure Level	H/M/L	dB(A)	40 / 3	7 / 31	44 / 4	0 / 32	
	Liquid		Ø 1/4 (Ø 6.4)				
Piping Connections	Gas	in. (mm)	Ø 1/2 (Ø 12.7)				
	Drain		Ø 1-1/32 (Ø 26)				



Multi-Zone Combinations

Max: 24k BTU/h 2MXL18 / 2MXS18		9k BTU/h I / 3MXS24			Max: 48k BTU/h 4MXL36/4MXS36				
2 Zone	2 Zone	3 Zone	2 Zone	3 2	Zone .	4 2	ONE		
07+07	07+07	07+07+07	07+07	07+07+07	09+09+15	07+07+07+07	07+09+09+18		
07+09	07+09	07+07+09	07+09	07+07+09	09+09+18	07+07+07+09	07+09+12+12		
07+12	07+12	07+07+12	07+12	07+07+12	09+09+24	07+07+07+12	07+09+12+15		
07+15	07+15	07+07+15	07+15	07+07+15	09+12+12	07+07+07+15	07+09+12+18		
09+09	07+18	07+07+18	07+18	07+07+18	09+12+15	07+07+07+18	07+09+15+15		
09+12	09+09	07+09+09	07+24	07+07+24	09+12+18	07+07+07+24	07+12+12+12		
09+15	09+12	07+09+12	09+09	07+09+09	09+12+24	07+07+09+09	07+12+12+15		
12+12	09+15	07+09+15	09+12	07+09+12	09+15+15	07+07+09+12	09+09+09+09		
	09+18	07+09+18	09+15	07+09+15	09+15+18	07+07+09+15	09+09+09+12		
	12+12	07+12+12	09+18	07+09+18	09+15+24	07+07+09+18	09+09+09+15		
	12+15	07+12+15	09+24	07+09+24	09+18+18	07+07+09+24	09+09+09+18		
	12+18	07+12+18	12+12	07+12+12	12+12+12	07+07+12+12	09+09+12+12		
	15+15	07+15+15	12+15	07+12+15	12+12+15	07+07+12+15	09+09+12+15		
	15+18	09+09+09	12+18	07+12+18	12+12+18	07+07+12+18	09+09+12+18		
	18+18	09+09+12	12+24	07+12+24	12+12+24	07+07+15+15	09+09+15+15		
		09+09+15	15+15	07+15+15	12+15+15	07+07+15+18	09+12+12+12		
		09+09+18	15+18	07+15+18	12+15+18	07+09+09+09	09+12+12+15		
		09+12+12	15+24	07+18+18	12+18+18	07+09+09+12	12+12+12+12		
		09+12+15	18+18	09+09+09	15+15+15	07+09+09+15			
		09+12+18	18+24	09+09+12	15+15+18		_		
		09+15+15	24+24*			-			
		12+12+12		-					
		12+12+15	*24k BTU/h I	DU connection only p	ossible with optional	1/2" to 5/8" adaptor (40	15872).		



Multi-Zone Combinations

				AA COLDTII				
				Max: 58k BTU/b 5MXS48				
2 Zone	3 7	Zone		4 Zone				
07+07	07+07+07	09+12+12	07+07+07+07	07+09+12+15	09+09+12+18	07+07+07+07+07	07+07+09+15+15	09+09+09+12+15
07+09	07+07+09	09+12+15	07+07+07+09	07+09+12+18	09+09+12+24	07+07+07+07+09	07+07+09+15+18	09+09+09+12+18
07+12	07+07+12	09+12+18	07+07+07+12	07+09+12+24	09+09+15+15	07+07+07+07+12	07+07+12+12+12	09+09+09+15+15
07+15	07+07+15	09+12+24	07+07+07+15	07+09+15+15	09+09+15+18	07+07+07+07+15	07+07+12+12+15	09+09+12+12+12
07+18	07+07+18	09+15+15	07+07+07+18	07+09+15+18	09+09+15+24	07+07+07+07+18	07+07+12+12+18	09+09+12+12+15
07+24	07+07+24	09+15+18	07+07+07+24	07+09+15+24	09+09+18+18	07+07+07+07+24	07+09+09+09+09	09+12+12+12+12
09+09	07+09+09	09+15+24	07+07+09+09	07+09+18+18	09+12+12+12	07+07+07+09+09	07+09+09+09+12	
09+12	07+09+12	09+18+18	07+07+09+12	07+09+18+24	09+12+12+15	07+07+07+09+12	07+09+09+09+15	
09+15	07+09+15	09+18+24	07+07+09+15	07+12+12+12	09+12+12+18	07+07+07+09+15	07+09+09+09+18	
09+18	07+09+18	09+24+24	07+07+09+18	07+12+12+15	09+12+12+24	07+07+07+09+18	07+09+09+09+24	
09+24	07+09+24	12+12+12	07+07+09+24	07+12+12+18	09+12+15+15	07+07+07+09+24	07+09+09+12+12	
12+12	07+12+12	12+12+15	07+07+12+12	07+12+12+24	09+12+15+18	07+07+07+12+12	07+09+09+12+15	
12+15	07+12+15	12+12+18	07+07+12+15	07+12+15+15	09+12+18+18	07+07+07+12+15	07+09+09+12+18	
12+18	07+12+18	12+12+24	07+07+12+18	07+12+15+18	09+15+15+15	07+07+07+12+18	07+09+09+15+15	
12+24	07+12+24	12+15+15	07+07+12+24	07+12+15+24	09+15+15+18	07+07+07+12+24	07+09+09+15+18	
15+15	07+15+15	12+15+18	07+07+15+18	07+12+18+18	12+12+12+12	07+07+07+15+15	07+09+12+12+12	
15+18	07+15+18	12+15+24	07+07+15+15	07+15+15+15	12+12+12+15	07+07+07+15+18	07+09+12+12+15	
15+24	07+15+24	12+18+18	07+07+15+24	07+15+15+18	12+12+12+18	07+07+07+18+18	07+09+12+12+18	
18+18	07+18+18	12+18+24	07+07+18+18	07+15+18+18	12+12+15+15	07+07+09+09+09	07+09+12+15+15	
18+24	07+18+24	15+15+15	07+07+18+24	09+09+09+09	12+12+15+18	07+07+09+09+12	07+12+12+12+12	
24+24	07+24+24	15+15+18	07+09+09+09	09+09+09+12	12+15+15+15	07+07+09+09+15	07+12+12+12+15	
	09+09+09	15+15+24	07+09+09+12	09+09+09+15		07+07+09+09+18	09+09+09+09+09	
	09+09+12	15+18+18	07+09+09+15	09+09+09+18		07+07+09+09+24	09+09+09+09+12	
	09+09+15	15+18+24	07+09+09+18	09+09+09+24		07+07+09+12+12	09+09+09+09+15	
	09+09+18	18+18+18	07+09+09+24	09+09+12+12		07+07+09+12+15	09+09+09+09+18	
	09+09+24		07+09+12+12	09+09+12+15		07+07+09+12+18	09+09+09+12+12	







VRV for Single-Family Homes





Daikin VRV LIFE

Re-inventing residential air-conditioning by breaking technological barriers, Daikin VRV LIFE systems bring inverter driven VRV technology to solve some of the age-old residential HVAC challenges. Precision engineered for flexibility, zoning, low sound and space saving, with the ability to mix and match ducted and duct-free indoor units in combination with a gas furnace. VRV LIFE systems are an ideal choice for a premium solution.

Solving HVAC Challenges

Zoning

Modern homes demand zoning for improved comfort and control. Existing air duct zoning kits can quickly add cost, space and complexity of installation. It also does not always provide the desired comfort levels. Many homes are left with areas which are too warm in summer or too cold in winter.

Operational Efficiencies

Traditional single speed solutions offer basic ON/OFF operation mode only. With the compressor turning ON/OFF constantly, the increased current inrush leads to higher running costs. With little-to-no zoning, operating the entire system when unnecessary reduces savings opportunities.



Sound

The ON/OFF cycles of a traditional single speed system are often accompanied by undesirable operational sounds. These continuous sounds can become a nuisance in yards especially at night or when it is close to a window. Installing traditional units in sound sensitive applications or close to lot lines leaves homeowners with limited options.

Flexibility

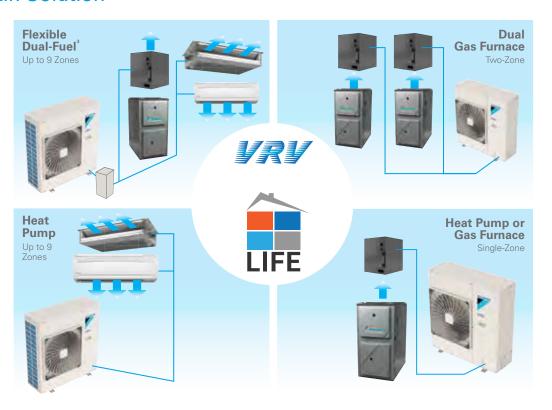
Traditional single-speed ON/OFF systems provide little to no flexibility for adding zones at a later date as the usage of the home changes or expands. The common practice of adding systems to address the HVAC needs of the new zone quickly add cost and reduce yard space.







The Daikin Solution



Daikin *VRV LIFE* systems are the industry's first *VRV* Heat Pump with gas furnace connectivity for residential applications. The new *VRV LIFE* systems offers solutions to some of the traditional HVAC challenges for single family applications.

Zoning

Daikin VRV LIFE systems provides effective zoning solutions by offering the flexibility to connect up to 91 refrigerant zones to a single system. Precision engineered refrigerant control allows system operation to meet the needs of individual zones.

Operational Efficiencies

VRV LIFE systems are engineered with Daikin inverter and variable refrigerant temperature (VRT) technologies. These empower the compressor to operate at its optimal efficiencies during part load operations and thereby reducing power consumption* and providing high operational efficiencies.

Sound

Daikin VRV systems are globally renowned for their quietness. With operating sound pressure levels as low as 57 dbA¹, VRV LIFE is an optimal solution for installation close to lot lines and sound sensitive applications.

Space

With a compact, light weight and space saving design of only 37"W x 12-5/8" D, VRV LIFE systems provides up to 75%2 reduction in installation space compared to similar capacity top discharge unitary condensing units.

³ Dual-Fuel is achievable only when *VRV* indoor units and gas * Compared to non-inverter units furnace and A-Coil are connected to one *VRV LIFE* unit.



 $^{^{\}mbox{\tiny 1}}$ Model specific, refer to product engineering manual for details.

² When compared to a system of two outdoor units combined with two gas furnaces and A-Coils.

VRV LIFE VRV LIFE Outdoor RXSQ_TAVJUA

COMFORTABLE LIMITED WARRANTY* PROTECTION





* Complete warranty details available from your local dealer/contractor or at www.daikincomfort.com. To receive the 12-Year Parts Limited Warranties, or the 12-Year Compressor Replacement Limited Warranty, online registration must be completed within 60 days of installation Online registration and some of the additional requirements are not required in California or Québec. The duration of warranty coverages in Texas differs in some cases.

RXSQ - VRV LIFE Outdoor Unit

- » Available in 2, 3, 4 and 5-Ton models
- » Excellent zoning flexibility with 1-to-1 and 1-to-multi connections
- » Broader diversity with ability to provide cooling and heating in up to 9 zones¹
- » Ability to choose heat pump or multi-zone Dual-Fuel² heating capability
- » Auto and programmable modes for heat pump to gas heat switch over temperatures
- » Compatible with 12 types and 65 models of Daikin VRV indoor fan coil units and 80 – 97% AFUE Daikin up flow and down flow communicating gas furnaces
- » Dependable heat pump operation in extreme ambient conditions down to -4°F in heating mode and up to 122°F in cooling mode
- » Year round comfort and energy savings delivered by combining VRV and VRT technologies compared to traditional split systems
- » Operation with sound levels of under 58 dbA¹ make for easy install close to lot lines



- » Compatible with the Daikin One+ and Daikin One touch smart thermostats
- » Reduced installation cost with re-use of existing refrigerant lines and uninsulated liquid line³
- » Engineered with Daikin's swing Inverter compressor technology
- » Backed by 12-Year Parts Limited Warranty and 12-Year Replacement Compressor Limited Warranty*

	Model Name		RXSQ24TAVJUA	RXSQ36TAVJUA	RXSQ48TAVJUA	RXSQ60TAVJUA	
			Single Fan	Single Fan	Single Fan	Double Fan	
	ODU Style	Fan Type	Q			00	
	Nominal Cooling Capacity	BTU/h	24,000	36,000	48,000	57,500	
	Nominal Heating Capacity	BTU/h	27,000	40,000	52,000	57,500	
Performance	Operation Range Cooling	°F DB		23	3 to 122	57,500 57 7.9 3/4 49 492	
renumance	Operation Range Heating	°F WB			4 to 60		
	Power	V/p/Hz	208-230/1/60				
	Sound Pressure Level @ 3ft.	dB(A)		58		57	
	Refrigerant		R-410A				
	Refrigerant Quantity	lbs.	6.4		7.5	7.9	
	Liquid Pipe (Main Line)	in.	3/8				
Refrigerant Piping	Suction Gas Pipe (Main Line)	in.	5/8				
nerrigerant riping	Vertical Pipe Length	ft.			98		
	Maximum vertical pipe length between IDU	ft.	3	13		49	
	Actual Pipe Length (Equivalent Length)	ft.	100 (125)				
	Total Piping Length	ft.	32	28		492	
Connection Ratio	Connectible Indoor Unit Ratio	%			50-130		
Connection natio	Number of Indoor Units	Qty	4	6	8	-	
Unit	Outdoor Unit Size	(HxWxD)		x 12-5/8	39 x 37 x 12-5/8	52-15/16 x 35-7/16 x 12-5/8	
Offic	Weight	lbs.		72	176	225	
Fan	Airflow	CFM	26	882	2682	3741	
I dii	Fan Motor Output and Quantity	kW	0.20		0.20 x 1	0.070 X 2	
	Maximum Over Current Protection (MOP)	А		25	35	35	
Electrical	Minimum Circuit Amps (MCA)	А		6.5	29.1	29.1	
	Rated Load Amps (RLA)	A	15	5.3	19.0	23.2	
Compressor	Compressor Type	Type		Dail	kin Swing		
COLIBIESSOI	Capacity Control	%		1	4-100		

¹ Model specific, refer to product engineering manual for details



DAIKIN ONE+ SMART THERMOSTAT



DAIKIN ONE+ SMART THERMOSTAT

² Dual-Fuel is achievable only when VRV indoor units and gas furnace and A-Coil are connected to one VRV LIFE unit.

 $^{^{\}mbox{\tiny 3}}$ Rules apply, refer to installation manual for details.

COMFORTABLE LIMITED WARRANTY* PROTECTION

JOYEAR PARIS LIMITED WARRANTY

* Complete warranty details available from your local dealer/contractor or at www.daikincomfort.com. To receive the 10-Year Parts Limited Warranty, online registration must be completed within 60 days of installation Online registration and some of the additional requirements are not required in California or Québec. The duration of warranty coverages in Texas differs in some cases.

VRV LIFE VRV A-Coil CXTQ_TASBLU



CXTQ All Aluminum Coil

- » Available in 2, 3, 4, and 5-Ton capacities
- » Engineered for compatibility with VRV LIFE outdoor unit
- » Factory installed electronic expansion valve with PID control loop for precision capacity control
- » Seamless integration to full suite of Daikin controls using onboard control board
- » Air cleaner and humidifier integration capable¹
- » UV and rust resistant, 5VA rated thermoplastic drain pan with integrated secondary drain
- » Foil-faced insulation covers internal casing to reduce cabinet condensation
- » Split seam front for easy installation and service access
- » Light weight all aluminum evaporator coil
- » Ships factory standard up flow with easy field conversion to downflow¹
- » Backed by best-in-class 10-Year Parts Limited Warranty* 'Rules apply, refer to installation manual for details.

	INDOOR – CXTQ								
	Model Name		CXTQ24TASBLU	CXTQ36TASBLU	CXTQ48TASBLU	CXTQ60TASBLU			
Power Supply	1			24VAC fro	m gas furnace				
Nominal Tons			2	2 3 4		5			
*1,*3 Cooling	1,*3 Cooling Capacity Btu/h (kW)		24,000 (7.0)	36,000 (10.6)	48,000 (14.1)	60,000 (17.6)			
*2,*3 Heating	g Capacity	Btu/h (kW)	27,000 (7.9)	40,000 (11.7)	54,000 (15.8)	66,000 (19.4)			
Casing / Colo	r			Daikin	Slate Gray	iray			
Dimensions (H x W x D)		in. (mm)	22-1/16 x 17-23/32 x 24-7/32 (560 x 450 x 615)	22-1/16 x 17-23/32 x 24-7/32 (560 x 450 x 615)	30-1/16 x 21-7/32 x 24-7/32 (764 x 539 x 615)	30-1/16 x 24-23/32 x 24-7/32 (764 x 628 x 615)			
Coil	Туре			Cased Upflow	/Downflow A-coil				
COII	*4 Air pressure drop	in w.g.	0.089"	0.240"	0.310"	0.329"			
Weight		lbs. (kg)	46 (20.9)	52 (23.6)	72 (32.7)	79 (35.8)			
n:	Liquid	in. (mm)	3/8" (9.5)	3/8" (9.5)	3/8" (9.5)	3/8" (9.5)			
Pipe Connections	Liquid in. (mm) 3/8" (9.5) Gas in. (mm) 5/8" (15.8)		5/8" (15.8)	5/8" (15.8)	5/8" (15.8)	5/8" (15.8)			
COHINGULIONS	Drain	in. (mm)	3/4" (19.1)	3/4" (19.1)	3/4" (19.1)	3/4" (19.1)			
Safety Device	es			Fuse					
Refrigerant C	ontrol		Electronic Expansion Valve						
Connectible (Outdoor Unit		R-410A <i>VRV LIFE</i>						







Daikin One+Smart Thermostat



The first smart thermostat to offer full two-way communications with Daikin HVAC systems

The Daikin *One+* smart thermostat is an intelligent home air controller from the world's leading heating, ventilating, and air conditioning (HVAC) manufacturer. It is a cloud-connected hub of sophistication, integrated for controlling temperature, humidity, and air quality.



A full-featured mobile companion app is available for Android and iOS.

The high-resolution color touch screen display is protected by the same toughened glass used in smart phones.



A number of screen savers are available, including this analog clock.

The anodized aluminum bezel and dial are precision manufactured. The surfaces have a fine bead blast with a warm hued anodized finish. The dial rotation is extraordinarily smooth because it rests on a bearing assembly typically found in precision instruments. A switch behind the dial enables users to return to the home screen from any menu with a single tap.



Turning the dial changes the temperature set point.

An integrated Wi-Fi radio connects to the internet (via a home router) to the cloud and on to the homeowner mobile application. The Daikin cloud will also seamlessly integrate with open smart home architectures, including Amazon Alexa and Google Assistant, enabling consumers to effortlessly use features such as voice control.





A thin LED light bar sits flush within the bottom surface and runs from edge to edge, delicately illuminating the wall beneath. Emitting a soft emotive glow, the light strip indicates the current system mode: red-orange for heating, blue for cooling.



Built-in bubble level aids professional installation.



COMFORTABLE LIMITED WARRANTY* PROTECTION




* Complete warranty details available from your local dealer/contractor or at www.daikincomfort.com. To receive the 12-Year¹ Limited Warranty, online registration must be completed within 60 days of installation. Online registration is not required in California or Québec. The duration of warranty coverages in Texas differs in some cases.

¹12-Year Limited Warranty is available for owner-occupied residences only. For multi-family and/or commercial applications, the warranty period is 5 years.

Daikin One+Smart Thermostat



The **home screen** displays the current temperature, the current system mode, and adjustment slider, as well as icons leading to the top level screens.



The **schedule screen** displays upcoming set-point changes and scheduled times. It also offers access to edit mode, where you can adjust the schedule.



The **away screen** displays energy saving set-points. Energy saving can be invoked manually or automatically when the mobile app recognizes everyone is away.



The air quality screen* displays indoor air quality levels when a Daikin *One* home air monitor is connected. Outdoor air quality and weather will be displayed when connected to the internet and thermostat added in the mobile app under home location.

The One for Connectivity

The Daikin *One*+ smart thermostat is a cloud-connected hub of sophistication, designed for controlling temperature, humidity, and air quality. With a variety of connectivity options, there's a comfort solution for every project and customer.

	EQUIPMENT COMPATIBLE								
Equipment Type	Equipment Part Number	Compatible Model							
Air Conditioners	DX9VC, DX7TC, Daikin Fit (DX6VS)	DTST-CWBSA-NI-A							
Heat Pumps	DZ9VC, DZ7TC, Daikin Fit (DX6VS),	DTST-CWBSA-NI-A							
Gas Furnaces	DM97MC, DC97MC, DM96VC, DC96VC, DM96SC, DM80VC, DC80VC, DM80SC	DTST-CWBSA-NI-A							
Air Handlers	DFVE, DMVE, DMVT, MBVC	DTST-CWBSA-NI-A							
Single & Multi-Zone	CDXS, CTXS, FDXS, FTK_N, FTX_N, FTX_U, FTXG*, FTXR, FTXS, FVXS	DTST-ONE-ADA-A							
Single & Multi-Zone (P1P2)	FDMQ, FFQ	DTST-ONE-ADA-A							
VRV & VRV LIFE (P1P2)	CXTQ, FXAQ, FXDQ, FXEQ, FXFQ, FXHQ, FXLQ, FXMQ, FXNQ, FXSQ, FXTQ, FXUQ, FXZQ	DTST-ONE-ADA-A							
SkyAir (P1P2)	FAQ, FBQ, FTQ, FCQ, FHQ	DTST-ONE-ADA-A							
Indoor Air Quality	Daikin One Home Air Monitor (Only compatible with ducted units) -DSEN-HAQA	DTST-CWBSA-NI-A, DTST-ONE-ADA-A							

^{*}The Sarara drying function of the QUATERNITY units is not supported with the Daikin One+ Smart Thermostat, but the dehumidification function of the Daikin One+ can be used with the QUATERNITY indoor units.

Daikin *One*+ Specifications

Technical Specifications

- » Analog dial
- » Capacitive touch screen
- » Backlit, 3.5 inch MVA TFT LCD display
- » Bi-directional communications protocol for controlling HVAC system
- » Bubble level (to aid installation)
- » 640 × 480 pixels × 24 bit RGB (full color screen)
- » Light pipe indicates heating or cooling
- » Wi-Fi

Dimensions

» Length: 6-3/4 inches» Height: 3-3/8 inches

» Depth: 1-3/16 inches

» Weight: 10.5 ounces



ACCESSORIES Flush Mount Kit (DKIT-FLSH-ONE) J-box Adaptor Plate Kit (DKIT-CONV-ONE)

Control is available through popular voice-activated speakers.







Google, Google Assistant, and all related logos are trademarks of Google, or its affiliates. Amazon, Alexa, and all related logos are trademarks of Amazon.com, Inc. or its affiliates.



Daikin One TouchSmart Thermostat

COMFORTABLE LIMITED WARRANTY* PROTECTION



- * Complete warranty details available from your local dealer/contractor or at www.daikincomfort.com. To receive the 12-Year¹ Limited Warranty, online registration must be completed within 60 days of installation. Online registration is not required in California or Québec. The duration of warranty coverages in Texas differs in some cases.
 - ¹ 12-Year Limited Warranty is available for owner-occupied residences only. For multi-family and/or commercial applications, the warranty period is 5 years.

Say hello to the Daikin *One* touch smart thermostat.

The Daikin *One* touch smart thermostat is the newest addition to the Daikin *One* ecosystem line of products, joining the Daikin *One*+ smart thermostat as a control solution for Daikin's communicating unitary equipment, including Daikin *Fit*.

With customizable settings and the power to wirelessly control heating and cooling from anywhere, homeowners may never want to change their thermostat manually again. However, the touchscreen interface supports a user-friendly experience when they do. Additionally, voice control is possible with compatible Amazon and Google devices. Plus, every Daikin *One* touch includes one year of Daikin *One* cloud services at no added cost, allowing contractors to support their customers' systems remotely and offer homeowners additional peace of mind!

Standard Features

- » Simple, elegant industrial design
- » Capacitive touchscreen user interface
- » Wi-Fi-enabled smart thermostat with iOS and Android app control
- » Voice control by Amazon Alexa and Google Assistant
- » Control and comfort functions: Away mode, geo-fencing
- » Outdoor environment monitoring: outdoor temperature, outdoor humidity, and weather forecast
- » Compatible with Daikin *One* home air monitor for IAQ visualization
- » Error and service notifications
- » Multi-language support: English, Spanish, and French
- » Programmable 4-event schedule with adjustable hold function
- » Compatible with Daikin One cloud services






A full-featured mobile companion app is available for Android and iOS.

Daikin <i>One</i> TOUCH Sn	Daikin <i>One</i> TOUCH Smart Thermostat Specifications:					
Model Number	DTST-TOU-A					
Description	Daikin <i>One</i> touch smart thermostat					
Dimensions	0.86"L x 3.4"W x 4.74"H					
Weight	6.5 oz					
Operation Temperature	32°F to 120°F					
Thermostat Compliance	Compliant to California Title 24 (OCST listed), FCC Certified, and UL Listed.					



The **home screen** displays the current temperature, the current system mode, and adjustment slider, as well as icons leading to the top level screens.



The **schedule screen** displays upcoming set-point changes and scheduled times. It also offers access to edit mode, where you can adjust the schedule.



The **away screen** displays energy saving set-points. Energy saving can be invoked manually or automatically when the mobile app recognizes everyone is away.



The **air quality screen*** displays indoor air quality levels when a Daikin *One* home air monitor is connected. Outdoor air quality and weather will be displayed when connected to the internet and thermostat added in the mobile app under home location.

^{*}Actual screen may vary for different indoor unit models. The Daikin *One* home air monitor only works with ducted units.

COMFORTABLE LIMITED WARRANTY* PROTECTION



Complete warranty details available from your local dealer/contractor or at www.daikincomfort.com. To receive the 12-Year Parts Limited Warranty, online registration must be completed within 60 days of installation. Online registration and some of the additional requirements are not required in California or Québec The duration of warranty coverages in Texas differs in some cases.

Daikin *One* Premium Air Cleaner

Daikin One Premium Air Cleaner

- » Magnetic door design ensures tool-less, easy access to filter components for quick and easy filter changes
- » Insulated cabinet to reduce risk of condensation.
- » The new Daikin *One* premium air cleaner is a MERV 15 media filter that removes more than 85% of particles down to 0.3 microns*
- » Pleated media filter removes over 98% of Aspergillus fumigatus, Aspergillus versicolor, and Stachybotrys chartarum from the airstream*
- » Pleated media filter removes over 99% of Ragweed, over 72% of Cat Dander, and over 73% of Dust Mites from the airstream*
- » Extra deep, 51/4" pleated filter constructed of cellulose-free, hydrophobic polyolefin fibers
- » Designed for multi-position horizontal or vertical installations
- » Room Temperature Catalyst Degrades formaldehyde and ozone
- » Filter design features a structured density gradient for sustained efficiency over the life of the filter
- » Room Temperature Catalyst: Helps remove formaldehyde and ozone
- » Filter has a tight cabinet fit ensuring negligible air bypass
- » Filter frame designed with dual pull tabs for easy removal
- » Fully gasketed door for proper air seal



- » Heavy duty, 20 gauge, post-forming painted, corrosion-resistant door
- » All cabinet mounting holes are slotted and designed to line-up with original equipment flanges for timesaving installation
- » Filter should be changed once or twice a year based on conditions within the home

^{*}Independent testing performed by LMS Technologies, Inc.

SPECIFICATIONS							
MODEL	DV1-15-2117-AB	DV1-15-2121-AC	DV1-15-2124-AD	DV1-15-2814-FA	DV1-15-2817-FB	DV1-15-2821-FC	DV1-15-2824-FD
Airflow - up to maximum rated flow	Up to 1200 cfm (2039 m³/h)	Up to 1600 cfm (2718 m³/h)	Up to 1800 cfm (3058 m³/h)	Up to 1200 cfm (2039 m³/h)	Up to 1600 cfm (2718 m³/h)	Up to 2000 cfm (3398 m³/h)	Up to 2000 cfm (3398 m³/h)
Duct Size	21 x 17 in (53 x 43 cm)	21 x 21 in (53 x 53 cm)	21 x 24 in (53 x 61 cm)	28 x 14 in (71 x 36 cm)	28 x 17 in (71 x 43 cm)	28 x 21 in (71 x 53 cm)	28 x 24 in (71 x 61 cm)
Pressure Drop*	0.11 in. w.g. @ 600 cfm	0.11 in. w.g. @ 800 cfm	0.11 in. w.g. @ 900 cfm	0.10 in. w.g. @ 600 cfm	0.10 in. w.g. @ 800 cfm	0.10 in. w.g. @ 1000 cfm	0.09 in. w.g. @ 1000 cfm
(Filter Only)	0.26 in. w.g. @ 1200 cfm	0.31 in. w.g. @ 1600 cfm	0.27 in. w.g. @ 1800 cfm	0.27 in. w.g. @ 1200 cfm	0.26 in. w.g. @ 1600 cfm	0.24 in. w.g. @ 2000 cfm	0.19 in. w.g. @ 2000 cfm
MERV Rating*	15	15	15	15	15	15	15

1. Installation with units with ECM motors recommended.

2. Two filters should be considered for any airflow rates above maximum rated flow or when duct pressure loss is excessive.

Furnace Size	А	В	С	D
Furnace Riser	AMP-BSRB-1428	AMP-BSRB-1728	AMP-BSRB-2128	AMP-BSRB-2428

When using a furnace riser use DV1-2824-FD on all size furnaces

MERV Rating 15 - Minimum Filtration Efficiency @ 492 fpm • E1 85% (0.3 - 1.0 micron) • E2 90% (1.0 - 3.0 microns) • E3 95% (3.0 - 10.0 microns)

*Independent testing performed by LMS Technologies, Inc. Specification values may vary due to individual systems



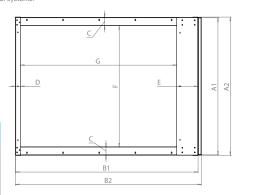
Furnace Riser

DIMENSIONS (IN)								
MODEL	Α	B1	B2	С	D	E	F	G
DV1-15-2117-AB	17.5	21.1	21.7	1.4	0.8	1.3	14.7	19.4
DV1-15-2121-AC	21.0	21.1	21.7	1.4	0.8	1.3	18.2	19.4
DV1-15-2124-AD	24.5	21.1	21.7	1.4	0.8	1.3	21.7	19.4
DV1-15-2814-FA	14.0	28.0	28.6	0.8	0.8	3.8	12.5	23.9
DV1-15-2817-FB	17.5	28.0	28.6	0.8	0.8	3.8	16.0	23.9
DV1-15-2821-FC	21.0	28.0	28.6	0.8	0.8	3.8	19.5	23.9
DV1-15-2824-FD	24.5	28.0	28.6	0.8	0.8	3.8	23.0	23.9

Replacement Media Filters

AIR CLEANER MODEL (1)	REPLACEMENT	REPLACEMENT ROOM
AIN CLEANEN WIDDEL	MERV 15 FILTER PART (2)	TEMPERATURE CATALYST (RTC)
DV1-15-2117-AB	0160M00013	DVFC-AB
DV1-15-2121-AC	0160M00014	DVFC-AC
DV1-15-2124-AD	0160M00015	DVFC-AD
DV1-15-2814-FA	0160M00016	DVFC-FA
DV1-15-2817-FB	0160M00017	DVFC-FB
DV1-15-2821-FC	0160M00018	DVFC-FC
DV1-15-2824-FD	0160M00019	DVFC-FD

Filter should be changed once or twice a year based on conditions within the home. RTC should be changed once every six months based on conditions within the home







⁽¹⁾EPA EST. NO. 073316-TEX-001 • (2)EPA EST. NO. 71027-MEX-001

Daikin One

Powered Ventilator DQ-P-16-100

COMFORTABLE LIMITED WARRANTY* PROTECTION



* Complete warranty details available from your local dealer/contractor or at www.daikincomfort.com. Warranty registration not required to receive the 5-Year parts limited warranty for residential or commercial installations. The duration of warranty coverages in Texas differs in some cases.

Daikin One Powered Ventilator

The Daikin *One* powered ventilator is a cost-effective mechanical ventilation solution that helps manage the humidity and temperature in a home. Contractors and builders now have a practical offering for supplying constant outdoor air into the residence, meeting the ventilation requirements per ASHRAE 62.2 guidelines.

- » Includes a MERV 16 filter that helps eliminate almost all airborne particulates from the incoming air stream (Optional MERV 13 filters available)
- » Delivers between 40 and 100 CFM¹ of air to the home, adjustable in 10 CFM increments
- » Adjustable climate control limits prevent air from entering the house when the on board sensors detect temperature or humidity outside of selected ranges
- » Compact and versatile design: can be wall or ceiling-mounted in an attic, basement, garage or crawl space
- » HVI Certified performance
- » Cost-effective mechanical ventilation for homes
- » Low operational sound levels
- » Durable, white epoxy finish
- » Suitable for use in single and/or multi-family projects
 ¹When MERV 16 is used

Table 1 - Power consum	ption of Ventilator at various flowrates
Flo	ow Rate @ 0.2" w.c.
(CFM)	Power (W)
100	26.3
90	21.8
80	19.5
70	17.1
60	15.1
50	13
40	11.0

Blower Wheel

» Balanced polymeric dual inlet blower wheel secured in place using a hex nut.

Adjustable Capacity Motor

- » 7 settings allow the ventilator to be set to the required intake flowrate.
 - Set-points include: 40, 50, 60, 70, 80, 90, and 100 CFM
 - 4 pole motor, permanently lubricated
 - 115/120 VAC, 60 Hz, 0.30 A.

Controller

» Unit mounted controller monitors temperature and humidity of incoming air and allows installer to configure ventilation flowrate and temperature and humidity limits for intake air.

Fan Housing

» Insulated 26 gauge baked epoxy housing. Overall dimensions: 14% H x 11% D x 10% W (37.6cm H x 29.2cm D x 25.7cm W).



Duct Collars

» 6" round, zinc plated metal collar adaptors.

Electrical Connections

» Unit is designed to be easily hard wired in the field

Filter Information

» Ventilator ships with 10" H x 10" W x 2" D (25.4 cm H x 25.4 W cm x 5.1 cm D) MERV 16 intake air filter. Optional MERV 13 filter (purchased separately) available as an after market service component.

Test Port

» Allows easy air flow measurement with Pitot tube or similar airflow measurement device.

Single Pack Shipping Info

- » Shipping carton dimensions: 15¾" H x 12¾" W x 23" D (40 cm H x 32.4 cm W x 58.4 cm D)
- » Shipping weight: 18 lbs (3.85 kg)

Ventilator Accessories

The capabilities of the Daikin *One* Powered Ventilator can be enhanced by adding any of the following optional accessories (sold separately):

- » Heater (70 CFM & Higher) DQ-P-70-AH-H
- » Motorized Damper kit DQ-P-MDV
- » Air Intake Hood DQ-P-AIH

COMFORTABLE LIMITED WARRANTY* PROTECTION



* Complete warranty details available from your local dealer contractor or at www.daikincomfort.com. To receive the 1-Year Unit Replacement Limited Warranty, online registration must be completed within 60 days of installation. Online registration is not required in California or Québec. The duration of warranty coverages in Texas differs in some cases.

Daikin *One* Home Air Monitor DSEN-HAQA

The Daikin One home air monitor helps monitor the air quality within the whole home. Working with the Daikin One ecosystem, it detects, visualizes, and supports action to help you improve the indoor air quality within your space.

Detect

- » The Daikin One home air monitor will monitor and learn baseline air quality in the home, over 7 days, then provide a rolling 7-day average baseline.
- » When potential particulate and/or chemical events occur outside of this average baseline, the system will detect the potential deviation and send alerts to the Daikin One+ or Daikin One touch smart thermostat.

Visualize

- » From the Daikin One+ or Daikin One touch smart thermostat, visualize the estimated air quality in real-time directly on the thermostat or through the smartphone app.
- » Indoor Air Quality Event Monitor from this option, see when particles or chemicals are elevated compared to the 7-day baseline to help to understand and control your air. The readings will include:
 - Green typical concentrations in the home
 - Yellow elevated concentrations in the home
 - Orange very elevated concentrations in the home

Act:

- » With built-in Air Intelligence, the Daikin One home air monitor and Daikin One ecosystem provide adaptive solutions homeowners advance through their Daikin One+ or Daikin One touch smart thermostat based on air quality alerts.
 - Turn on the furnace or air handler to increase filtration through the high-efficiency Daikin One premium air cleaner to address particles.
 - Turn on exhaust/ventilation or open a window to help reduce detected chemicals within the home.



AIR QUALITY





GREEN READING



ORANGE READING





Daikin Fit System DX6VS / DZ6VS

Quiet / Space-Saving / Efficient

COMFORTABLE LIMITED WARRANTY* PROTECTION





Complete warranty details available from your local dealer/contractor or at www.daikincomfort.com. To receive the 12-Year Unit Replacement Limited Warranty and 12-Year Parts Limited Warranty, online registration must be completed within 60 days of installation. The duration of warranty coverages in Texas differs in some cases.

Additional requirements for annual maintenance are required for the Unit Replacement Limited Warranty. Online registration and some of the additional requirements are not required in California or Québec.

Designed to fit comfort, space-saving, and efficiency requirements with ease.




FLEXIBLE. INNOVATIVE. TECHNOLOGY. The Daikin Fit system is a side discharge, smart HVAC system that won't compromise on comfort and connects to ducted solutions traditional to the unitary market. In a market saturated with expensive high-tiered inverters, the system provides a premium mid-efficiency inverter at an affordable rate. The low profile of the outdoor unit offers solutions when a traditional cube style cannot.

Daikin Fit System Features and Benefits

- » AC: Up to 17.2 SEER2 Heat Pump: Up to 17.5 SEER2 and 8.5 HSPF2
- » Compact The trunk style outdoor unit is perfect when installation space is limited
- » Inverter (variable-speed) Compressor Ideal indoor comfort and efficiency
- » Low dBA Reclaim outdoor space
- » Quiet-mode provides enhanced acoustical comfort, up to 3 different sound levels (as low as 45dBA).
- » Blue Fin Coat Long condenser coil life and reliability
- » Swing Compressor Quiet and dependable
- » Side panel access Ease of service
- » Lightweight Easier to handle and install (compared to traditional cube style systems)

Daikin Fit Heat Pump Features

- » Intelligent Defrost Mode The outdoor unit will enable this mode to help prevent frost/ice from building up in cold climate conditions. It will also help with longer heating operation time for additional comfort for occupants (compared to HVAC systems without this function).
 - A selectable defrost backup heat option, when turned off, will lower power consumption during defrost.
- » Advanced water-shedding drain pan engineered with multiple drain holes and channels to help provide effective water shedding.
- » Hot start technology When the heating operation starts or when the unit changes from cooling to heating there is no cold draft released into the room.





Daikin Fit System DX6VS / DZ6VS

Quiet / Space-Saving / Efficient

Application

A new solution for even the most unique projects

- » Perfect alternative to the traditional cube style unitary products in a 1:1 application
- » Mid-efficiency heat pumps can be applied across North America
- » Traditional homes, townhomes, bungalows, condos, zero lot line homes, patios, terrace, and multi-story locations that would typically require a crane
- » Install using existing ductwork and existing line sets
- » Space-saving low profile trunk style outdoor unit for easy carrying and installation in tight spaces
- » Ease of service and maintenance with a quick-to-access side panel
- » DFVE Air Handler with 7 mm evaporator coils
- » Utilize EEV coil families:
 - DX6VS only:
 - CAPE (Upflow/Downflow)
 - CHPE (Dedicated Horizontal)
 - DX6VS & DZ6VS:
 - CAPEA (Upflow/Downflow) with 7mm evaporator coils
- » Connects with any Daikin communicating gas furnace 80% and 90%+. When connected to the Daikin Fit Heat Pump, dual fuel capability is an option.
- » Compatible with the Daikin One+ and Daikin One touch smart thermostats and other Daikin communicating equipment
- » Add the Daikin One premium air cleaner, the Daikin One home air monitor, or the Daikin One powered ventilator for additional IAQ (Indoor Air Quality) control.

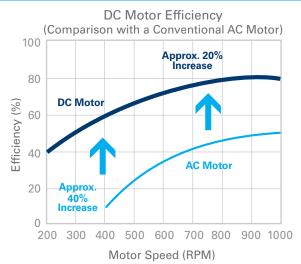


Budget

Operational efficiencies that drive savings

The inverter compressor is the heart of a Daikin *Fit* system. Daikin's inverter technology is responsible for delivering intelligent comfort with efficiency, based on demand. The inverter (variable-speed) compressor delivers the capacity required to maintain desired room conditions, typically reducing energy consumption by up to 30% or more (compared to traditional fixed-speed systems).

» The enhanced functionality of the variable-speed DC fan motor can offer an increase of approximately 20% in efficiency (compared to systems with a conventional AC motor).



Note: Data is based on studies conducted under controlled conditions at a Daikin laboratory.



Daikin *Fit* System DX6VS / DZ6VS Quiet / Space-Saving / Efficient

Comfort

Ideal temperature and low sound levels

Traditional (non-inverter) systems offer basic ON/OFF operation mode only. With the compressor turning ON/OFF constantly, the system works to reach set indoor temperature. With inverter technology, the Daikin *Fit system*, can adjust operations to meet the desired comfort levels.

Undesirable operational sounds often accompany non-inverter (traditional) HVAC systems. These continuous sounds can become a nuisance in yards, or when the system is installed near a window. With the ability to reach sound power levels as low as 45dB(A) in quiet mode, the Daikin *Fit* system can help bring additional acoustical comfort to any environment (inside and out)...

The Quiet-mode feature provides enhanced acoustical comfort, up to 3 different sound levels.

SOUND LEVELS AS LOW AS:

120	Aircraft taking off (120-140 dBA)
110	Chain saw (100-110 dBA)
100	Glali saw (100-110 dbA)
90	Hair dryer (90 dBA)
80	Daikin DZ14SA (non-inverter)
70	Daikin DZ 143A (non-inventer)
60	
50	D 77 5 5 7 7 0
40	Daikin Fit™ Systems (Quiet Mode)
30	Quiet bedroom (30-40 dBA)
20	Normal breathing (10-20 dBA)
10	Normal breathing (10-20 dbA)
0	Threshold of hearing (0 dBA)

Design

Compact footprint to meet design demands

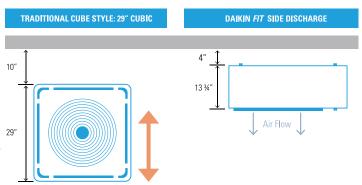
Feature rich design in a compact footprint that includes:

- » Blue Fin Coat: Long condenser coil life and reliability
- » Swing Compressor: Quiet and dependable
- » Advanced Water-Shedding Drain Pan: Engineered with multiple drain holes and channels to help provide effective water shedding.

With clearance space as little as 4" from a wall and compact size, the Daikin *Fit* system works when installation space is limited.

- » Fit more in your HVAC tech van or truck; 4 5 Daikin Fit units as opposed to 1 or 2 traditional systems
- » Easy to bring to the installation site and install on pad the single fan unit can be transported by a single worker or on a dolly

Unit Dim	ensions
1.5-3 TON	3.5-5 TON
W: 36.6" x D: 13.8" x H: 27.4"	W: 37" x D: 12.6" x H: 39"



COMFORTABLE LIMITED WARRANTY* PROTECTION





* Complete warranty details available from your local dealer/contractor or at www.daikincomfort.com. To receive the 12-Year Unit Replacement Limited Warranty and 12-Year Parts Limited Warranty, online registration must be completed within 60 days of installation. The duration of warranty coverages in Texas differs in some cases.

Additional requirements for annual maintenance are required for the Unit Replacement Limited Warranty. Online registration and some of the additional requirements are not required in California or Québec.

Daikin *Fit* Air Conditioner DX6VS


DAIKIN FIT - AC OUTDOO	R UNIT										
Model Name	DX6VSS 1810A*	DX6VSS 2410A*	DX6VSS 3010A*	DX6VSS 3610A*	DX6VSS 4210A*	DX6VSS 4810A*	DX6VSS 6010A*	DX6VSA 181WA*	DX6VSA 241WA*	DX6VSA 301WA*	DX6VSA 361WA*
Capacities (AHRI Rated) ¹ Max. Cooling (BTU/h)	16,600	22,200	27,800	33,600	39,500	45,000	53,000	16,600	22,200	27,800	32,400
Ambient Operation Range Cooling (°FDB(°CDB))					. () to 115 (-17.8 to	46.1)				
Compressor											
Type RLA	Swing 10.0	Swing 13.4	Swing 16.8	Swing 16.8	Swing 25.5	Swing 25.5	Swing 26.9	Swing 10.0	Swing 13.4	Swing 16.8	Swing 16.8
Condenser Fan Motor											
Horsepower (HP) FLA	0.09 1.15	0.09 1.15	0.20 2.00	0.20 2.00	0.36 1.63	0.36 1.63	0.36 1.63	0.09 1.15	0.09 1.15	0.20 2.00	0.20 2.00
Refrigeration System											
Refrigerant Line Size Liquid Line Size ("O.D.) Suction Line Size ("O.D.)	3/ ₈ " 3/ ₄ "	3/8" 3/4"	3/8" 7/8"	3/" 7/8"	³ / ₈ " 1 ¹ / ₈ "	³ / ₈ " 1 ¹ / ₈ "	³ / ₈ " 1 ¹ / ₈ "	3/8" 3/4"	3/8" 3/4"	3/8" 7/8"	3/8" 7/8"
Refrigerant Connection Size Liquid Valve Size ("O.D.) Suction Valve Size ("O.D.)	3/" 3/4"	3/" 3/4"	3/" 7/"	3/8" 7/8"	3/8" 7/8"	3/" 7/"	3/" 8 7/"	3/8" 3/4"	3/8" 3/4"	3/8" 7/8"	3/8" 7/8"
Valve Connection Type	Front Sealing	Front Sealing	Front Sealing	Front Sealing		Front and Back Sealing	Front and Back Sealing	Front Sealing	Front Sealing	Front Sealing	Front Sealing
Refrigerant Charge (oz.)	76	76	79	85	111	111	131	76	76	79	85
Expansion Device	EEV	EEV	EEV	EEV	EEV	EEV	EEV	EEV	EEV	EEV	EEV
Superheat at Service Valve Subcooling at Service Valve	Auto-Control 10±1°F	Auto-Control 12±1°F	Auto-Control 14±1°F	Auto-Control 15±1°F	Auto-Control 8±1°F	Auto-Control 9±1°F	Auto-Control 9±1°F	Auto-control 10±1°F	Auto-control 12±1°F	Auto-control 14±1°F	Auto-control 13±1°F
Electrical Data											
Voltage / Phase (60 Hz)	208-230/1	208-230/1	208-230/1	208/230-1	208/230-1	208-230/1	208-230/1	208-230/1	208-230/1	208-230/1	208-230/1
Minimum Circuit Ampacity ²	14.6	18.8	23.9	23.9	34.4	34.4	36.2	14.6	18.8	23.9	23.9
Max. Overcurrent Protection ³	15	20	25	25	35	35	40	15	20	25	25
Min / Max Volts	197/253	197/253	197/253	197/253	197/253	197/253	197/253	197/253	197/253	197/253	197/253
Electrical Conduit Size	1/2"	1/2"	1/2"	1/2"	½ or ¾"	½ or ¾"	½ or ¾"	1/2"	1/2"	1/2"	1/2"
Equipment Weight (lbs)	119	119	129	133	163	163	174	119	119	129	133
Ship Weight (lbs)	133	133	143	148	183	183	196	133	133	143	148

¹ Testing and rated in accordance with ANSI/AHRI Standard 210/240

Always check the S&R plate for electrical data on the unit being installed.

Unit is charged with refrigerant for 15' of ¾" liquid line. System charge must be adjusted per Installation Instructions Final Charge Procedure.

DAIKIN D24V GATEWAY – ADAPTOR FOR DAIKIN FIT AC / 24V FURNACE SYSTEMS'



When a full system replacement is not a chosen option, a partial Daikin Fit AC system is now a possibility. Also, the D24V Gateway offers a great comfort upgrade solution or homes with only heating/furnaces.

Enjoy the fantastic features and benefits of Daikin Fit inverter side discharge unitary outdoor unit, EEV coil and Daikin One+ Smart Thermostat. Benefits include field selectable dehumidification settings to accommodate customer preferences and ability to add Daikin *One* ecosystem indoor air quality accessories. Part Number: DTA11A71.



FOARES.

² Wire size should be determined in accordance with National Electrical Codes; extensive wire runs will require larger wire sizes
³ Must use time-delay fuses or HACR-type circuit breakers of the same size as noted.

Daikin Fit Heat Pump DZ6VS

COMFORTABLE LIMITED WARRANTY* PROTECTION





* Complete warranty details available from your local dealer/contractor or at www.daikincomfort.com. To receive the 12-Year Unit Replacement Limited Warranty and 12-Year Parts Limited Warranty, online registration must be completed within 60 days of installation. The duration of warranty coverages in Texas differs in some cases.

Additional requirements for annual maintenance are required for the Unit Replacement Limited Warranty. Online registration and some of the additional requirements are not required in California or Québec.



DAIKIN FIT - HEAT PUMP OUTDOOR UNIT												
Model Name	DZ6VSA 1810A*	DZ6VSA 2410A*	DZ6VSA 3010A*	DZ6VSA 3610A*	DZ6VSA 4210A"	DZ6VSA 4810A*	DZ6VSA 6010A*					
Capacities (AHRI Rated)¹ Max. Cooling (BTU/h) Max. Heating (BTU/h)	16,600 17,400	22,200 23,200	27,800 28,800	33,600 34,600	39,500 40,000	45,000 45,500	53,000 54,500					
Ambient Operation Range Cooling (°F DB(°C DB)) Heating (°F DB(°C DB))	0 to 115 (-17.8 to 46.1) -10 to 70 (-23.3 to 21.1)											
Compressor Type RLA	Swing Compressor 10.0	Swing Compressor 13.4	Swing Compressor 16.8	Swing Compressor 16.8	Swing Compressor 25.5	Swing Compressor 25.5	Swing Compressor 26.9					
Condenser Fan Motor Horsepower (HP) FLA	0.09 1.15	0.09 1.15	0.20 2.00	0.20 2.00	0.36 1.63	0.36 1.63	0.36 1.63					
Refrigeration System Refrigerant Line Size Liquid Line Size ("O.D.) Suction Line Size ("O.D.) Refrigerant Connection Size Liquid Valve Size ("D.D.) Suction Valve Size ("O.D.)	3/4" 3/4" 3/4"	3/" 3/4" 3/8 3/"	3/" 7/8" 3/" 3/"	3/" 7/8" 3/" 1/8"	3/8" 11/8" 3/8" 1/8"	3/8" 11/8" 3/8" 3/8"	3/" 1½" 3/" 1/8"					
Valve Connection Type	Front Sealing	Front Sealing	Front Sealiing	Front Sealing	Front and Back Sealing	Front and Back Sealing	Front and Back Sealing					
Refrigerant Charge (oz.) Expansion Device Superheat at Service Valve Sub cooling at Service Valve	81 EEV Auto-control 10±1°F	81 EEV Auto-control 12±1°F	88 EEV Auto-control 14±1°F	88 EEV Auto-control 15±1°F	118 EEV Auto-control 8±1°F	118 EEV Auto-control 9±1°F	127 EEV Auto-control 9±1°F					
Electrical Data Voltage / Phase (60 Hz) Minimum Circuit Ampacity ² Max. Overcurrent Protection ³ Min / Max Volts Electrical Conduit Size	208-230/1 14.6 15 197/253 ½"	208-230/1 18.8 20 197/253 ½"	208-230/1 23.9 25 197/253 ½"	208-230/1 23.9 25 197/253 ½"	208-230/1 34.4 35 197/253 ½" or ¾"	208-230/1 34.4 35 197/253 ½" or ¾"	208-230/1 36.2 40 197/253 ½" or ¾"					
Equipment Weight (lbs) Ship Weight (lbs)	122 137	122 137	132 147	137 151	168 185	168 185	179 198					

 $^{^{\}mbox{\tiny 1}}$ Tested and rated in accordance with AHRI Standard 210/240.

Wire size should be determined in accordance with National Electrical Codes; extensive wire runs will require larger wire sizes.
 Must use time-delay fuses or HACR-type circuit breakers of the same size as noted.

Always check the S&R plate for electrical data on the unit being installed.

/ System charge must be adjusted per Installation Instructions Final Charge Procedure.

COMFORTABLE LIMITED WARRANTY* PROTECTION



* Complete warranty details available from your local dealer/contractor or at www.daikincomfort.com. To receive the 12-Year Parts Limited Warranty, online registration must be completed within 60 days of installation. Online registration is not required in California or Québec. The duration of warranty coverages in Texas differs in some cases.

Daikin *Fit* **Air Handler** □F\/F

Multi-Position, Variable-Speed

Standard Features

- » Electronic Expansion Valve (EEV) for cooling and heat pump applications.
- » 7mm evaporator coil tube size
- » Variable-speed ECM blower motor
- » Compatible with the Daikin One+ and Daikin One touch smart thermostats and other Daikin communicating equipment
- » Provides constant CFM over a wide range of static pressure conditions independent of duct system
- » CFM indicator
- » Thermostat provides adjustable low CFM for efficient fan-only operation
- » All-aluminum evaporator coil
- » Fault recall of six most recent faults
- » Improved humidity and comfort control
- » AHRI certified; ETL listed



The Daikin brand DFVE Multi-Position, Variable-Speed Air Handler is part of our family of communicating units and optimized for use with the chlorine-free refrigerant, R-410A. This unit's ECM indoor blower motor allows for a soft start and stop, which offers a quiet, efficient operation and helps reduce the cold blast of air upon heating start-up.

Model	Nominal Capacity	Voltage	MCA	МОР	Dimensions		Connection Size		Ship Weight	
Model	Range (tons)	voilage	IVICA	IVIOF	W"	D"	H"	Liquid"	Suction"	(lbs)
DFVE24BP1400	2	208/230-1	4.9/4.9	15/15	171/2	21	45	3/8"	3/4"	115
DFVE36CP1400	3	208/230-1	6.5/6.5	15/15	21	21	537/16	3/8"	3/4"	140
DFVE42CP1400	31/2	208/230-1	6.5/6.5	15/15	21	21	537/16	3/8"	3/4"	140
DFVE48DP1400	4	208/230-1	6.5/6.5	15/15	241/2	21	537/16	3/8"	3/4"	150
DFVE60DP1400	5	208/230-1	6.5/6.5	15/15	241/2	21	58	3/8"	3/4"	167

The manufacturing entity reserves the right to discontinue, or change at any time, specifications or designs without notice or without incurring obligations.





DAIKIN ONE TOUCH SMART THERMOSTAT



Daikin Fit - Coils CAPEA / CAPE / CHPE All Aluminum Coils

CAPEA / CAPE / CHPE All Aluminum Coils

- » Available in 1.5-Ton through 5-Ton capacities
- » Engineered for compatibility with Daikin Fit outdoor units
- » Electronic Expansion Valve (EEV) models feature
 - Compatibility with the Daikin One+ and Daikin One touch smart thermostats and other Daikin communicating equipment
 - Cooling and heat pump applications
 - Fault recall of six most recent faults
 - PID control loop for precision capacity control
- » Seamless integration to full suite of Daikin controls using communicating control board
- » Light weight all aluminum evaporator coil
 - 7mm evaporator coil tube size (CAPEA)
- » Air cleaner and humidifier integration capable (rules apply, refer to installation manual for details).
- » UV and rust resistant, 5VA rated thermoplastic drain pan with integrated secondary drain
- » Foil-faced insulation covers internal casing to reduce cabinet condensation



- » Split seam front for easy installation and service access (except for CAPEA)
- » Ships factory standard up flow with easy field conversion to downflow (CAPEA & CAPE)
- » CHPE is for horizontal applications

CAPEA - Utilized by DX6VS & DZ6VS

Model		Dimensions		Nominal Capacity	Connec	tion Size	Ship Weight
Widdel	W"	D"	H"	Range (tons)	Liquid"	Suction"	(lbs)
CAPEA1818B4	171/2	21	18	1½ - 2	3/8	3/4	43
CAPEA1818C4	21	21	18	1½ - 2	3/8	3/4	45
CAPEA2422B4	171/2	21	22	2 - 21/2	3/8	3/4	48
CAPEA2422C4	21	21	22	2 - 21/2	3/8	3/4	51
CAPEA3026B4	171/2	21	26	3	3/8	7∕8	54
CAPEA3026C4	21	21	26	3	3/8	7/8	57
CAPEA3026D4	241/2	21	26	3	3/8	7∕8	62

The manufacturing entity reserves the right to discontinue, or change at any time, specifications or designs without notice or without incurring obligations.

CAPE – Utilized by DX6VS only

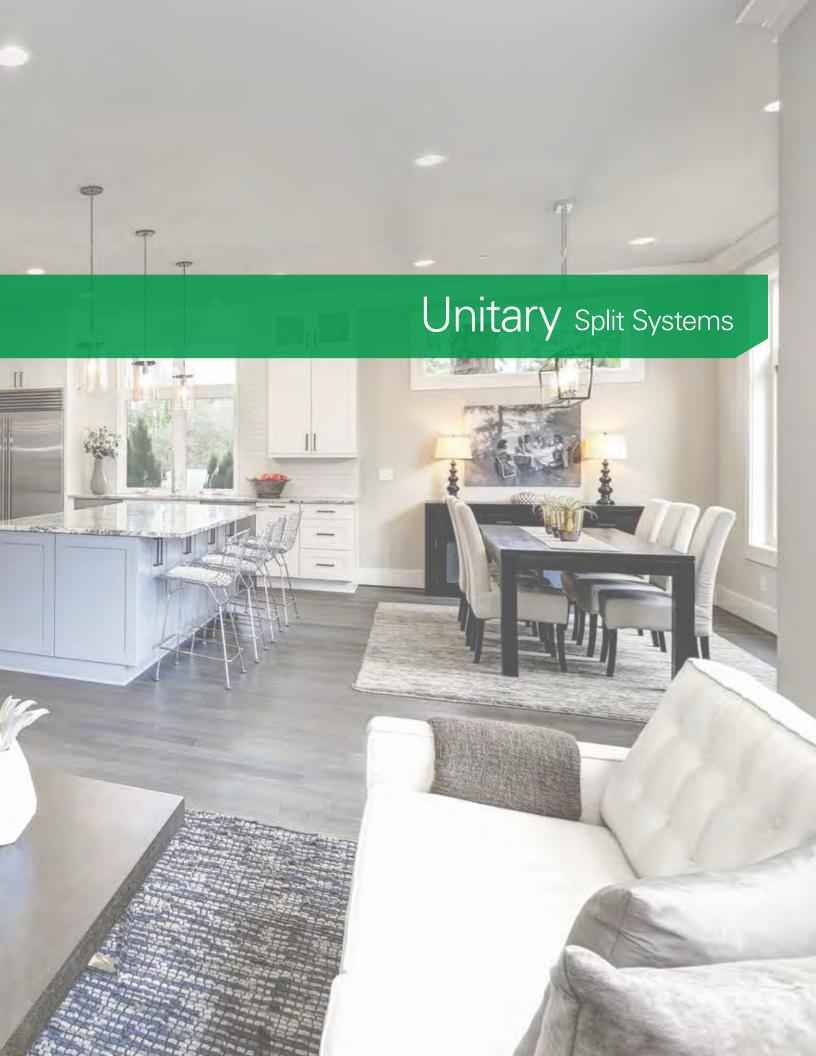
Model		Dimensions		Nominal Capacity	Connect	Ship Weight	
Wouei	W"	D"	H"	Range (tons)	Liquid"	Suction"	(lbs)
CAPE4860C4	21	21	30	3½ - 4	3/8	7/8	71
CAPE4860D4	241/2	21	30	31/2 - 4	3∕8	7/8	73
CAPE4961C4	21	21	30	4 - 5	3∕8	7/8	78
CAPE4961D4	241/2	21	30	4 - 5	3/8	7∕6	80

The manufacturing entity reserves the right to discontinue, or change at any time, specifications or designs without notice or without incurring obligations.

CHPE – Utilized by DX6VS only

Model		Cabinet Dimens	ions	Nominal Capacity	tion Size	Ship Weight		
Widuei	W"	D"	H"	Range (tons)	Liquid"	Suction"	(lbs)	
CHPE2430B4	211/8	26	171/2	1½	3/8	3/4	56	
CHPE3636B4	211/8	26	171/2	2 - 3	3/8	3/4	59	
CHPE3642C4	211/8	26	21	2 - 3	3/8	3/4	62	
CHPE3743C4	211/8	26	21	3 - 4	3/8	7∕8	68	
CHPE3743D4	211/8	26	241/2	3 - 31/2	3/8	7∕8	72	
CHPE4860D4	211/8	26	241/2	4 - 5	3∕8	7∕8	79	

The manufacturing entity reserves the right to discontinue, or change at any time, specifications or designs without notice or without incurring obligations.



DX9VC

Air Conditioner Up to 22.5 SEER2

COMFORTABLE LIMITED WARRANTY* PROTECTION





* Complete warranty details available from your local dealer/contractor or at www.daikincomfort.com. To receive the 12-Year Unit Replacement Limited Warranty and 12-Year Parts Limited Warranty, online registration must be completed within 60 days of installation. The duration of warranty coverages in Texas differs in some cases.

Additional requirements for annual maintenance are required for the Unit Replacement Limited Warranty. Online registration and some of the additional requirements are not required in California or Québec.

Standard Features

- » Daikin variable-speed swing and scroll compressors
- » High-density compressor sound blanket
- » Compatible with the Daikin One+ and Daikin One touch smart thermostats and other Daikin communicating equipment
- » Daikin control algorithmic logic
- » In communicating mode, only two lowvoltage wires to outdoor unit required
- » Diagnostic indicator lights, seven-segment LED display, and fault code storage
- » Daikin Inside intelligence for diagnostics
- » Field-selectable boost mode increases compressor speed during unusually high loads
- Quiet DC outdoor fan motor
- » Field-installed bi-flow filter drier
- » Coil and ambient temperature sensors
- » Suction pressure transducer
- » Sweat connection service valves with easy access to gauge ports
- » AHRI Certified: ETL Listed

When properly matched and installed, your communicating DX9VC Air Conditioner offers up to 22.5 SEER2 high-efficiency performance. The higher the SEER, the greater the efficiency — and the lower the operating cost compared to lower SEER2 units. In many applications,



the efficiency of your DX9VC can be enhanced by using it in conjunction with a Daikin brand gas furnace that includes a variable-speed blower motor.

This unit features a powder-paint finish over heavy-gauge galvanized steel that provides premium durability and excellent UV protection.

Cooling Capacit	Cooling Canacity	Voltage-			Di	mensio	ns	Servic	e Valve		Ship Weight	ENERGY STAR®
Model		Phase	MCA	MOP	W"	D"	H"	Liquid"	Suction"	dBs ^{1,2}	(lbs)	Most Efficient 2023*†
DX9VCA2410A*	2	208/230-1	15.2	20	35½	35½	381/4	3∕8	3/4	71	241	YES
DX9VCA3610A*	3	208/230-1	20.6	25	35½	35½	381/4	3/8	7∕8	74	253	NO
DX9VCA4810A*	4	208/230-1	30.1	35	35½	35½	413/4	3/8	7∕8	75	353	YES
DX9VCA6010A*	5	208/230-1	31.1	35	351/2	351/2	413/4	3/8	7/8	75	353	YES

¹ Maximum sound levels.

The manufacturing entity reserves the right to discontinue, or change at any time, specifications or designs without notice or without incurring obligations.







Most Efficient Products that are recognized as the Most Efficient of ENERGY STAR® in 2023 prevent greenhouse gas emissions by meeting rigorous energy efficiency performance levels set by the U.S. Environmental Protection Agency.

*Proper sizing and installation of equipment is critical to achieve optimal performance. Split system air conditioners and heat pumps must be matched with appropriate coil components to meet ENERGY STAR criteria. Ask your contractor for details or visit www.energystar.gov.

² Rated in accordance with AHRI standard 270.

COMFORTABLE LIMITED WARRANTY* PROTECTION





Complete warranty details available from your local dealer/contractor or at www.daikincomfort.com. To receive the 12-Year Unit Replacement Limited Warranty and 12-Year Parts Limited Warranty, online registration must be completed within 60 days of installation. The duration of warranty coverages in Texas differs in some cases.

Additional requirements for annual maintenance are required for the Unit Replacement Limited Warranty. Online registration and some of the additional requirements are not required in California or Québec.

Air Conditioner Up to 17.2 SEER2

Standard Features

- » Two-Stage Copeland® Ultra-Tech scroll compressor
- » High-density foam compressor sound blanket
- » Compatible with the Daikin One+ and Daikin One touch smart thermostats and other Daikin communicating equipment
- » Copeland[®] ComfortAlert[™] built in diagnostics
- » Copper tube/enhanced aluminum fin coil 5mm on 2.0-3.0T
- » Diagnostic indicator lights and fault code storage
- » Color-coded terminal strip
- » Quiet ECM outdoor fan motor
- » Fully charged for 15' of tubing length
- » Factory-installed filter drier
- » Ambient temperature sensors
- » High- and low-pressure switches
- » Sweat connection service valves with easy access to gauge ports
- » AHRI Certified; ETL Listed

When properly matched and installed, your DX7TC offers up to 17.2 SEER2 performance. In many applications, the efficiency of your DX7TC can be enhance by using it in conjunction with a Daikin brand gas furnace that includes a variable-speed blower motor. This unit features a powder-paint finish



with premium durability and excellent UV protection. Supports the 2023 DOE Energy Conservation Standards.

	Nominal Coo	ling Voltage-			Di	imensio	ns	Servic	e Valve		Ship Weight	ENERGY STAR®	ENERGY STAR®
Model	(Tons)	Phase	MCA	MOP	W"	D"	H"	Liquid"	Suction"	dBs ¹	(lbs)	Certified*	Most Efficient 2023*†
DX7TCA2410A*	2	208/230-1	15.3	25	35½	35½	39½	3/8"	3/4"	71	236	YES	YES
DX7TCA3610A*	3	208/230-1	24.1	40	351/2	35½	39½	3/8"	3/4"	72	238	YES	YES
DX7TCA4810A*	4	208/230-1	28.3	45	351/2	35½	415/8	3/8"	3/4"	74	298	YES	YES
DX7TCA6010A*	5	208/230-1	32.4	50	35½	351/2	415/8	3/8"	3/4"	75	305	YES	NO

^{*} Note: All the Dimensions (W,D, H) are for reference only

The manufacturing entity reserves the right to discontinue, or change at any time, specifications or designs without notice or without incurring obligations.



DAIKIN ONE+ **SMART THERMOSTAT**



DAIKIN ONE TOUCH SMART THERMOSTAT



Most Efficient Products that are recognized as the Most Efficient of ENERGY STAR® in 2023 prevent greenhouse gas emissions by meeting rigorous energy efficiency performance levels set by the U.S. Environmental Protection Agency.

*Proper sizing and installation of equipment is critical to achieve optimal performance. Split system air conditioners and heat pumps must be matched with appropriate coil components to meet ENERGY STAR criteria. Ask your contractor for details or visit www.energystar.gov.



DX6VS

Air Conditioner Up to Up to 17.2 SEER2

COMFORTABLE LIMITED WARRANTY* PROTECTION





* Complete warranty details available from your local dealer/contractor or at www.daikincomfort.com. To receive the 12-Year Unit Replacement Limited Warranty and 12-Year Parts Limited Warranty, online registration must be completed within 60 days of installation. The duration of warranty coverages in Texas differs in some cases.

Additional requirements for annual maintenance are required for the Unit Replacement Limited Warranty. Online registration and some of the additional requirements are not required in California or Québec.

Standard Features

- » Daikin variable-speed swing compressors
- » Quiet Daikin engineered digitally commutated fan motor
- » Quiet-mode provides enhanced acoustical comfort, up to 3 different sound levels (as low as 45dBA).
- » High-density foam compressor sound blanket
- » Compatible with the Daikin One+ and Daikin One touch smart thermostats and other Daikin communicating equipment
- » Daikin control algorithmic logic
- » In communicating mode, only two lowvoltage wires to outdoor unit required
- » Diagnostic indicator lights, seven-segment LED display, and fault code storage
- » Daikin Inside intelligence for diagnostics
- » Field-selectable boost mode increases compressor speed during unusually high loads
- » Field-installed bi-flow filter drier
- » Coil and ambient temperature sensors
- » Suction pressure transducer
- » Sweat connection service valves with easy access to gauge ports
- » AHRI Certified; ETL Listed

Flexible. Innovative. Technology. The Daikin Fit system is a side discharge, smart HVAC system that won't compromise on comfort and connects to ducted solutions traditional to the unitary market. In



a market saturated with expensive high-tiered inverters, the system provides a premium mid-efficiency inverter at an affordable rate. The low profile of the outdoor unit offers solutions when a traditional cube style cannot.



DAIKIN ONE+ SMART THERMOSTAT



DAIKIN ONE TOUCHSMART THERMOSTAT



DAIKIN FIT - AC OUTDOOR UNIT												
Model Name	DX6VSS 1810A*	DX6VSS 2410A*	DX6VSS 3010A*	DX6VSS 3610A*	DX6VSS 4210A*	DX6VSS 4810A*	DX6VSS 6010A*	DX6VSA 181WA*	DX6VSA 241WA*	DX6VSA 301WA*	DX6VSA 361WA*	
Capacities (AHRI Rated)												
Max. Cooling (BTU/h)	16,600	22,200	27,800	33,600	39,500	45,000	53,000	16,600	22,200	27,800	32,400	
Ambient Operation Range) to 115 (-17.8 to	AG 1)					
Cooling (°FDB(°CDB))					l	10 115 (-17.6 10	140.1)					
Compressor												
Type	Swing	Swing	Swing	Swing	Swing	Swing	Swing	Swing	Swing	Swing	Swing	
RLA	10.0	13.4	16.8	16.8	25.5	25.5	26.9	10.0	13.4	16.8	16.8	
Condenser Fan Motor												
Horsepower (HP)	0.09	0.09	0.20	0.20	0.36	0.36	0.36	0.09	0.09	0.20	0.20	
FLA	1.15	1.15	2.00	2.00	1.63	1.63	1.63	1.15	1.15	2.00	2.00	
Refrigeration System												
Refrigerant Line Size												
Liquid Line Size ("O.D.)	3/8"	3/8"	3/8"	3/8"	3/8"	3/8"	3/8"	3/8"	3/8"	3/8"	3/8"	
Suction Line Size ("O.D.)	3/4"	3/4"	7/8"	7/8"	11//8"	11//8"	11//,"	3/4"	3/4"	7/8"	7/8"	
Refrigerant Connection Size												
Liquid Valve Size ("O.D.)	3/8"	3/8"	3/8"	3/8"	3/8"	3/8"	3/8"	3/8"	3/8"	3/8"	3/8"	
Suction Valve Size ("O.D.)	3/4"	3/4"	7/8"	7/8"	7/8"	7/8"	7/8"	3/4"	3/4"	7/8"	7/8"	
Valve Connection Type	Front Sealing	Front Sealing	Front Sealing	Front Sealing	Front and Back Sealing	Front and Back Sealing	Front and Back Sealing	Front Sealing	Front Sealing	Front Sealing	Front Sealing	
Refrigerant Charge (oz.)	76	76	79	85	111	111	131	76	76	79	85	
Expansion Device	EEV	EEV	EEV	EEV	EEV	EEV	EEV	EEV	EEV	EEV	EEV	
Superheat at Service Valve	Auto-Control	Auto-Control	Auto-Control	Auto-Control	Auto-Control	Auto-Control	Auto-Control	Auto-control	Auto-control	Auto-control	Auto-control	
Subcooling at Service Valve	10±1°F	12±1°F	14±1°F	15±1°F	8±1°F	9±1°F	9±1°F	10±1°F	12±1°F	14±1°F	13±1°F	
Electrical Data												
Voltage / Phase (60 Hz)	208-230/1	208-230/1	208-230/1	208/230-1	208/230-1	208-230/1	208-230/1	208-230/1	208-230/1	208-230/1	208-230/1	
Minimum Circuit Ampacity ²	14.6	18.8	23.9	23.9	34.4	34.4	36.2	14.6	18.8	23.9	23.9	
Max. Overcurrent Protection ³	15	20	25	25	35	35	40	15	20	25	25	
Min / Max Volts	197/253	197/253	197/253	197/253	197/253	197/253	197/253	197/253	197/253	197/253	197/253	
Electrical Conduit Size	1/2"	1/2"	1/2"	1/2"	½ or ¾"	½ or ¾"	½ or ¾"	1/2"	1/2"	1/2"	1/2"	
Equipment Weight (lbs)	119	119	129	133	163	163	174	119	119	129	133	
Ship Weight (lbs)	133	133	143	148	183	183	196	133	133	143	148	

¹ Testing and rated in accordance with ANSI/AHRI Standard 210/240

² Wire size should be determined in accordance with National Electrical Codes; extensive wire runs will require larger wire sizes
³ Must use time-delay fuses or HACR-type circuit breakers of the same size as noted.

Notes

Always check the S&R plate for electrical data on the unit being installed. Unit is charged with refrigerant for 15' of $\frac{9}{8}''$ liquid line. System charge must be adjusted per Installation Instructions Final Charge Procedure.

COMFORTABLE LIMITED WARRANTY* PROTECTION





* Complete warranty details available from your local dealer/contractor or at www.daikincomfort.com. To receive the 6-Year Unit Replacement Limited Warranty and 12-Year Parts Limited Warranty, online registration must be completed within 60 days of installation. The duration of warranty coverages in Texas differs in some cases.

Additional requirements for annual maintenance are required for the Unit Replacement Limited Warranty. Online registration and some of the additional requirements are not required in California or Québec.

DX5SE Air Conditioner Up to 15.2 SEER2

Standard Features

- » High-efficiency Copeland® scroll compressor
- » Advanced Copeland® CoreSense™ Technology
- » Copper tube/enhanced aluminum fin coil -5mm diameter on 1.5-3.0T
- » High-density foam compressor sound blanket
- » Factory-installed filter drier
- » High- and low-pressure switches
- » Service valves with sweat connections and easy access to gauge ports
- » Fully charged for 15' of tubing length
- » AHRI Certified; ETL Listed

When properly matched and installed, your DX5SE offers up to 15.2 SEER2 performance. In many applications, the efficiency of your DX5SE can be enhance by using it in conjunction with a Daikin brand gas furnace that includes a variable-speed blower motor. This unit features a powder-paint finish with premium durability



and excellent UV protection. Supports the 2023 DOE Energy Conservation Standards.



Model	Cooling Capacity	Voltage-	MCA	CA MOP		imensio	ıs	Servic	e Valve	dBs1	Ship Weight	ENERGY STAR®	
Wodel	(tons)	Phase	MOA	Moi	W"	D"	Н"	Liquid"	Suction"	uDo	(lbs)	Certified*	
DX5SEA1810A*	11/2	208/230-1	11.9	20	26	26	27	3/8	3/4	71	144	YES	
DX5SEA2410A*	2	208/230-1	15.3	25	29	29	32	3/8	3/4	72	169	YES	
DX5SEA3010A*	21/2	208/230-1	17.0	25	35½	35½	39½	3/8	%	71	224	YES	
DX5SEA3610A*	3	208/230-1	18.6	30	35½	35½	39½	3/8	%	74	224	YES	
DX5SEA4210A*	31/2	208/230-1	23.4	40	35½	35½	36½	3/8	7/8	71	282	YES	
DX5SEA4810A*	4	208/230-1	26.2	45	351/2	35½	36½	3/8	7∕8	72	282	YES	
DX5SEA6010A*	5	208/230-1	32.4	50	35½	35½	415/8	3/6	7/8"	75	305	YES	

^{*}Note: All the Dimensions (W, D, H) are for reference only

The manufacturing entity reserves the right to discontinue, or change at any time, specifications or designs without notice or without incurring obligations.







* Proper sizing and installation of equipment is critical to achieve optimal performance. Split system air conditioners and heat pumps must be matched with appropriate coil components to meet **ENERGY STAR*** criteria. Ask your contractor for details or visit www.energystar.gov.



DX4SE

Air Conditioner

COMFORTABLE LIMITED WARRANTY* PROTECTION





* Complete warranty details available from your local dealer/contractor or at www.daikincomfort.com. To receive the 6-Year Unit Replacement Limited Warranty and 12-Year Parts Limited Warranty, online registration must be completed within 60 days of installation. The duration of warranty coverages in Texas differs in some cases.

Additional requirements for annual maintenance are required for the Unit Replacement Limited Warranty. Online registration and some of the additional requirements are not required in California or Québec.

Standard Features

- » High-efficiency Copeland® scroll compressor
- » Advanced Copeland® CoreSense™ Technology
- » Copper tube/enhanced aluminum fin coil -5mm diameter on 1.5-3.0T
- » High-density foam compressor sound blanket
- » Factory-installed filter drier
- » High- and low-pressure switches
- » Service valves with sweat connections and easy access to gauge ports
- » Fully charged for 15' of tubing length
- » AHRI Certified; ETL Listed

When properly matched and installed, your DX4SE offers up to 15.2 SEER2 performance. In many applications, the efficiency of your DX4SE can be enhance by using it in conjunction with a Daikin brand gas furnace that includes a variable-speed blower motor. This unit features a powder-



paint finish with premium durability and excellent UV protection. Supports the 2023 DOE Energy Conservation Standards.



Model	Cooling Capacity	Voltage-	MCA	МОР		Dimensions	s	Servic	e Valve	dBs	Ship Weight
Wouci	(tons)	Phase	WIGA	WO	W"	D"	H"	Liquid"	Suction"	นบร	(lbs)
DX4SEA1810A*	11/2	208/230-1	11.9	20	26	26	27	3/8"	3/4"	71	144
DX4SEA2410A*	2	208/230-1	15.3	25	29	29	32	3/8"	3/4"	73	169
DX4SEA3010A*	21/2	208/230-1	17.0	25	351/2	351/2	391/2	3/8"	7/8"	72	224
DX4SEA3610A*	3	208/230-1	18.6	30	35½	351/2	391/2	3/8"	7/8"	75	224
DX4SEA4210A*	31/2	208/230-1	23.4	40	35½	351/2	361/2	3/8"	7/8"	72	282
DX4SEA4810A*	4	208/230-1	26.2	45	35½	351/2	361/2	3/8"	7/8"	73	282
DX4SEA6010A*	5	208/230-1	32.4	50	351/2	351/2	415/8	3/8"	7/8"	76	305

The manufacturing entity reserves the right to discontinue, or change at any time, specifications or designs without notice or without incurring obligations.



* Complete warranty details available from your local dealer/contractor or at www.daikincomfort.com. To receive the 12-Year Parts Limited Warranty, online registration must be completed within 60 days of installation. The duration of warranty coverages in Texas differs in some cases.

Additional requirements for annual maintenance are required for the Unit Replacement Limited Warranty. Online registration and some of the additional requirements are not required in California or Québec.

DX4SQAir Conditioner 14.3 SEER2

Standard Features

- » Energy-efficient compressor
- » High-density foam compressor sound blanket on 1.5-2.5T
- » Copper tube/ enhanced aluminum fin coil- 5mm diameter on 1.5-4.0T
- » Single-Speed PSC condenser fan motor
- » Factory-installed filter drier
- » Sweat connection service valves with easy access to gauge ports
- » Contactor with lug connection
- » AHRI Certified; ETL Listed

When properly matched and installed, your DX4SQ offers up to 15.2 SEER2 performance. In many applications, the efficiency of your DX4SQ can be enhance by using it in conjunction with a Daikin brand gas furnace that includes a variable-speed blower motor. This unit features a powder-paint with premium



durability and excellent UV protection. Supports the 2023 DOE Energy Conservation Standards.



Model	Cooling Capacity	Voltage-	MCA	МОР	D	imension	IS	Service	e Valve	dBs	Ship Weight
Model	(tons)	Phase	WICA	WO	W"	D"	H"	Liquid"	Suction"	นบร	(lbs)
DX4SQA1810A*	11/2	208/230-1	8.3	15	26	26	27	3∕8	3/4	71	136
DX4SQA2410A*	2	208/230-1	11.2	15	26	26	321/2	3/8	3/4"	72	153
DX4SQA3010A*	21/2	208/230-1	15.5	25	29	29	39½	3∕8	3/4	72	180
DX4SQA3610A*	3	208/230-1	21.0	35	351/2	35½	35¾	3∕8	3/4	72	180
DX4SQA4210A*	31/2	208/230-1	23.1	40	351/2	351/2	39½	3∕8	%	71	207
DX4SQA4810A*	4	208/230-1	26.2	45	35½	35½	39½	3∕8	%	73	242
DX4SQA6010A*	5	208/230-1	33.3	50	35½	35½	36½	3∕8	%	75	280



DX3SEAir Conditioner

13.4 SEER2

COMFORTABLE LIMITED WARRANTY* PROTECTION





* Complete warranty details available from your local dealer/contractor or at www.daikincomfort.com. To receive the 6-Year Unit Replacement Limited Warranty and 12-Year Parts Limited Warranty, online registration must be completed within 60 days of installation. The duration of warranty coverages in Texas differs in some cases.

Additional requirements for annual maintenance are required for the Unit Replacement Limited Warranty. Online registration and some of the additional requirements are not required in California or Québec.

Standard Features

- » High-efficiency Copeland® scroll compressor
- » Advanced Copeland® CoreSense™ Technology
- » Copper tube/enhanced aluminum fin coil -5mm diameter
- » High-density foam compressor sound blanket
- » Factory-installed filter drier
- » High- and low-pressure switches
- » Service valves with sweat connections and easy access to gauge ports
- » Fully charged for 15' of tubing length
- » AHRI Certified; ETL Listed

When properly matched and installed, your DX3SE Air Conditioner offers up to 14.5 SEER2 energy-efficient performance. The higher the SEER2, the greater the efficiency — and the lower the operating cost compared to lower SEER2 units. In many applications, the efficiency of



your DX3SE can be enhanced by using it in conjunction with a Daikin brand gas furnace.

This unit features a powder-paint finish over heavy-gauge galvanized steel that provides premium durability and excellent UV protection.



Model	Cooling Capacity	Voltage-	MCA	МОР	D	imension	S	Servic	e Valve	dBs	Ship Weight
Wouei	(tons)	Phase	IVICA	MUF	W"	D"	H"	Liquid"	Suction"	uDS	(lbs)
DX3SEN1810A*	11/2	208/230-1	12.0	20	26	26	27	3/8"	3/4"	68	135
DX3SEN2410A*	2	208/230-1	15.1	25	26	26	321/2	3/8"	3/4"	68	149
DX3SEN3010A*	21/2	208/230-1	17.0	25	29	29	321/2	3/8"	3/4"	72	166
DX3SEN3610A*	3	208/230-1	18.6	30	29	29	321/2	3/8"	3/4"	70	168
DX3SEN4210A*	31/2	208/230-1	23.1	40	29	29	391/2	3/8"	7/8"	69	203
DX3SEN4810A*	4	208/230-1	24.4	40	351/2	351/2	35¾	3/8"	7/8"	73	235
DX3SEN6010A*	5	208/230-1	33.3	50	35½	351/2	391/2	3/8"	7/8"	73	247

Daikin Comfort Technologies Manufacturing, L.P., reserves the right to discontinue or change at any time specifications or designs without notice or without incurring obligations.

^{*} Note: All the Dimensions (W,D, H) are for reference only

12 YEAR PARTS LIMITED WARRANTY

* Complete warranty details available from your local dealer/contractor or at www.daikincomfort.com. To receive 12-Year Parts Limited Warranty, online registration must be completed within 60 days of installation Online registration not required in California or Québec. The duration of warranty coverages in Texas differs in some cases.

DX3SQAir Conditioner 13.4 SEER2

Standard Features

- » Energy-efficient compressor
- » Copper tube/ enhanced aluminum fin coil- 5mm diameter
- » Single-Speed PSC condenser fan motor
- » Factory-installed filter drier
- » Sweat connection service valves with easy access to gauge ports
- » Contactor with lug connection
- » AHRI Certified; ETL Listed

When properly matched and installed, your DX3SQ Air Conditioner offers up to 14.5 SEER2 energy-efficient performance. In many applications, the efficiency of your DX3SQ can be enhanced by using it in conjunction with a Daikin brand gas furnace.



This unit features a powder-paint finish over heavy-gauge galvanized steel that provides premium durability and excellent UV protection.



Model	Cooling Capacity	Voltage-	MCA	MOP	0	imension	IS	Servic	e Valve	dBs	Ship Weight
Wiodei	(tons)	Phase	WOA	MOI	W"	D"	H"	Liquid"	Suction"	uDS	(lbs)
DX3SQN1810A*	1½	208/230-1	8.3	15	26	26	27	3/8"	3/4"	73	130
DX3SQN2410A*	2	208/230-1	11.2	15	26	26	321/2	3/8"	3/4"	73	138
DX3SQN3010A*	21/2	208/230-1	16.1	25	29	29	321/2	3/8"	3/4"	76	143
DX3SQN3610A*	3	208/230-1	18.6	30	29	29	321/2	3/8"	3/4"	71	168
DX3SQN4210A*	31/2	208/230-1	23.1	40	29	29	391/2	3/8"	7/8"	70	203
DX3SQN4810A*	4	208/230-1	24.4	40	351/2	35½	35¾	3/8"	7/8"	74	235
DX3SQN6010A*	5	208/230-1	33.3	50	351/2	351/2	391/2	3/8"	7/8"	74	247

Daikin Comfort Technologies Manufacturing, L.P., reserves the right to discontinue or change at any time specifications or designs without notice or without incurring obligations.



^{*} Note: All the Dimensions (W,D, H) are for reference only

DZ9VC

Heat Pump Up to 22.5 SEER2 | Up to 8.2 HSPF

COMFORTABLE LIMITED WARRANTY* PROTECTION





Complete warranty details available from your local dealer/contractor or at www.daikincomfort.com. To receive the 12-Year Unit Replacement Limited Warranty and 12-Year Parts Limited Warranty, online registration must be completed within 60 days of installation. The duration of warranty coverages in Texas differs in some cases.

Additional requirements for annual maintenance are required for the Unit Replacement Limited Warranty. Online registration and some of the additional requirements are not required in California or Québec.

Standard Features

- » Daikin variable-speed swing compressors
- » High-density compressor sound blanket
- » Compatible with the Daikin One+ and Daikin One touch smart thermostats and other Daikin communicating equipment
- » Daikin control algorithmic logic
- » In communicating mode, only two lowvoltage wires to outdoor unit required
- » Diagnostic indicator lights, seven-segment LED display, and fault code storage
- » Daikin Inside intelligence for diagnostics
- » Field-selectable boost mode increases compressor speed during unusually high loads
- » Quiet DC outdoor fan motor
- » Fully charged for 15' of tubing length
- » Field-installed bi-flow filter drier
- » Coil and ambient temperature sensors
- » Suction pressure transducer (in cooling mode)
- » Sweat connection service valves with easy access to gauge ports
- » AHRI Certified; ETL Listed

When properly matched and installed, your communicating DZ9VC Variable-Speed Heat Pump offers up to 22.5 SEER2 high-efficiency performance. The higher the SEER2, the greater the efficiency — and the lower the operating cost compared to lower SEER units. In many



applications, the efficiency of your DZ9VC can be enhanced by using it in conjunction with a Daikin brand gas furnace or air handler that includes a variable-speed blower motor.

This unit features a powder-paint finish over heavy-gauge galvanized steel that provides premium durability and excellent UV protection.



	Nominal Capacities	Voltage-			Di	mensio	ns	Servic	e Valve		Ship Weight	ENERGY STAR®
Model	(tons)	Phase	MCA	MOP	W"	D"	Н"	Liquid "	Suction "	dBs ^{1,2}	(lbs)	Most Efficient 2023 [†]
DZ9VCA2410A*	2	208-230/1	15.2	20	35½	35½	381/4	3/8"	3/4"	68	243	YES
DZ9VCA3610A*	3	208-230/1	29.8	30	35½	35½	411/4	3/8"	7/8"	70	318	YES
DZ9VCA4810A*	4	208-230/1	29.8	30	35½	35½	411/4	3/8"	7/8"	75	318	YES
DZ9VCA6010A*	5	208-230/1	30.6	35	351/2	35½	411/4	3/8"	7/8"	75	318	NO

¹ Maxiumum Sound levels

Daikin Manufacturing Company, L.P., reserves the right to discontinue, or change at any time, specifications or designs without notice or without incurring obligations.







Most Efficient Products that are recognized as the Most Efficient of ENERGY STAR® in 2023 prevent greenhouse gas emissions by meeting rigorous energy efficiency performance levels set by the U.S. Environmental Protection Agency.

*Proper sizing and installation of equipment is critical to achieve optimal performance. Split system air conditioners and heat pumps must be matched with appropriate coil components to meet ENERGY STAR criteria. Ask your contractor for details or visit www.energystar.gov.

² Rated in accordance with AHRI standard 270.





Complete warranty details available from your local dealer/contractor or at www.daikincomfort.com. To receive the 12-Year Unit Replacement Limited Warranty and 12-Year Parts Limited Warranty, online registration must be completed within 60 days of installation. The duration of warranty coverages in Texas differs in some cases.

Additional requirements for annual maintenance are required for the Unit Replacement Limited Warranty. Online registration and some of the additional requirements are not required in California or Québec.

Heat Pump Up to 17.2 SEER2 | 8.2 HSPF2

Standard Features

- » Two-Stage Copeland® UltraTech scroll compressor
- » High-density foam compressor sound blanket
- » Compatible with the Daikin One+ and Daikin One touch smart thermostats and other Daikin communicating equipment
- » ComfortAlert™ built in diagnostics
- » Copper tube/enhanced aluminum fin coil - 5mm on 2.0-3.0T
- » Efficient, two-speed ECM condenser fan motor
- » Simple low-voltage wiring to outdoor unit in communicating mode
- » Diagnostic indicator lights and storage of six fault codes
- » Color-coded terminal strip for non-communicating set-up
- » High- and low-pressure switches
- » Time-delay technology with short-cycle protection to ensure quiet, reliable defrost
- » Factory-installed bi-flow liquid-line filter drier
- » Factory-installed suction-line accumulator
- » Factory-installed compressor crankcase heater
- » Factory-installed high-capacity muffler
- » Factory-installed coil and ambient temperature sensors
- » AHRI Certified; ETL Listed

When properly matched and installed, your communicating DZ7TC Variable-Speed Heat Pump offers up to 17.2 SEER2 high-efficiency performance. The higher the SEER, the greater the efficiency — and the lower the operating cost compared to lower SEER units. In many applications, the efficiency of your



DZ7TC can be enhanced by using it in conjunction with a Daikin brand air handler that includes a variable-speed blower motor.

This unit features a powder-paint finish over heavy-gauge galvanized steel that provides premium durability and excellent UV protection.



Model	Nominal Cap	pacities (tons)	Voltage-	MCA	МОР	D	imension	IS	Servio	e Valve	dBs1	Ship Weight	ENERGY STAR®
	Cooling ¹	Heating ¹	Phase			W"	D "	Н"	Liquid"	Suction "		(lbs)	2023
DZ7TCA2410A*	2	2	208/230-1	16.4	25	351/2	351/2	391/2	3/8"	3/4"	71	239	Most Efficient [†]
DZ7TCA3610A*	3	3	208/230-1	24.1	40	351/2	351/2	35¾	3/8"	7/8"	75	277	Most Efficient [†]
DZ7TCA4810A*	4	4	208/230-1	27.7	45	351/2	351/2	415/8	3/8"	11/8"	77	327	Most Efficient [†]
DZ7TCA6010A*	5	5	208/230-1	32.4	50	35½	351/2	415/8	3/8"	11/8"	78	335	ENERGY STAR ¹

¹ Maxiumum Sound levels

Daikin Manufacturing Company, L.P., reserves the right to discontinue, or change at any time, specifications or designs without notice or without incurring obligations.



DAIKIN ONE+ **SMART THERMOSTAT**



DAIKIN ONE TOUCH SMART THERMOSTAT



Most Efficient Products that are recognized as the Most Efficient of ENERGY STAR® in 2023 prevent greenhouse gas emissions by meeting rigorous energy efficiency performance levels set by the U.S. Environmental Protection Agency.

*Proper sizing and installation of equipment is critical to achieve optimal performance. Split system air conditioners and heat pumps must be matched with appropriate coil components to meet ENERGY STAR criteria. Ask your contractor for details or visit www.energystar.gov.



Proper sizing and installation of equipment is critical to achieving optimal performance. Split system air conditioners and heat pumps must be matched with appropriate coil components to meet ENERGY STAR® criteria. Ask your contractor for details or visit

www.energystar.gov.The www.energystar.gov website provides up-to-date system combinations certified to meet ENERGY STAR® requirements.



DZ6VS

Heat Pump Up to 17.5 SEER2 & 8.5 HSPF2

COMFORTABLE LIMITED WARRANTY* PROTECTION





* Complete warranty details available from your local dealer/contractor or at www.daikincomfort.com. To receive the 12-Year Unit Replacement Limited Warranty and 12-Year Parts Limited Warranty, online registration must be completed within 60 days of installation. The duration of warranty coverages in Texas differs in some cases.

Additional requirements for annual maintenance are required for the Unit Replacement Limited Warranty. Online registration and some of the additional requirements are not required in California or Québec.

Standard Features

- » Daikin variable-speed swing compressors
- » Quiet Daikin engineered digitally commutated fan motor
- » High-density foam compressor sound blanket
- » Compatible with the Daikin One+ and Daikin One touch smart thermostats and other Daikin communicating equipment Daikin control algorithmic logic
- » Intelligent Defrost Mode
- » In communicating mode, only two lowvoltage wires to outdoor unit required
- » Diagnostic indicator lights, seven-segment LED display, and fault code storage
- » Daikin Inside intelligence for diagnostics
- » Field-selectable boost mode increases compressor speed during unusually high loads
- » Field-installed bi-flow filter drier
- » Coil and ambient temperature sensors
- » Suction pressure transducer
- » Muffler on 1.5-3.0-ton models
- » Quiet-mode provides enhanced acoustical comfort, up to 3 different sound levels (as low as 45dBA).
- » Sweat connection service valves with easy access to gauge ports

Flexible. Innovative. Technology. The Daikin Fit system is a side discharge, smart HVAC system that won't compromise on comfort and connects to ducted solutions traditional to the unitary market. In a market

Contract of the second second

saturated with expensive high-tiered inverters, the system provides a premium mid-efficiency inverter at an affordable rate. The low profile of the outdoor unit offers solutions when a traditional cube style cannot.





DAIKIN ONE TOUCH SMART THERMOSTAT



- » Advanced water-shedding drain pan
- » Hot start technology
- » AHRI Certified; ETL Listed

DAIKIN FIT - HEAT PUMP OUTDOOR UNIT							
Model Name	DZ6VSA 1810A*	DZ6VSA 2410A*	DZ6VSA 3010A*	DZ6VSA 3610A*	DZ6VSA 4210A"	DZ6VSA 4810A*	DZ6VSA 6010A*
Capacities (AHRI Rated)¹ Max. Cooling (BTU/h) Max. Heating (BTU/h)	16,600 17,400	22,200 23,200	27,800 28,800	33,600 34,600	39,500 40,000	45,000 45,500	53,000 54,500
Ambient Operation Range Cooling (°F DB(°C DB)) Heating (°F DB(°C DB))				0 to 115 (-17.8 to 46.1) -10 to 70 (-23.3 to 21.1			
Compressor Type RLA	Swing Compressor 10.0	Swing Compressor 13.4	Swing Compressor 16.8	Swing Compressor 16.8	Swing Compressor 25.5	Swing Compressor 25.5	Swing Compressor 26.9
Condenser Fan Motor Horsepower (HP) FLA	0.09 1.15	0.09 1.15	0.20 2.00	0.20 2.00	0.36 1.63	0.36 1.63	0.36 1.63
Refrigeration System Refrigerant Line Size Liquid Line Size ("O.D.) Suction Line Size ("O.D.) Refrigerant Connection Size Liquid Valve Size ("O.D.) Suction Valve Size ("O.D.)	3/8 3/4" 3/8" 3/8"	3/8" 3/4" 3/8" 3/8"	%" %" %" %"	3/" 1/8" 3/" 1/8"	3/8" 1½" 3/8" 7/8"	3/8" 11/8" 3/8" 7/8"	Y'' 1½" 1'8" Y''' 78"
Valve Connection Type	Front Sealing	Front Sealing	Front Sealiing	Front Sealing	Front and Back Sealing	Front and Back Sealing	Front and Back Sealing
Refrigerant Charge (oz.) Expansion Device Superheat at Service Valve Subcooling at Service Valve	81 EEV Auto-control 10±1°F	81 EEV Auto-control 12±1°F	88 EEV Auto-control 14±1°F	88 EEV Auto-control 15±1°F	118 EEV Auto-control 8±1°F	118 EEV Auto-control 9±1°F	127 EEV Auto-control 9±1°F
Electrical Data Voltage / Phase (60 Hz) Minimum Circuit Ampacity² Max. Overcurrent Protection³ Min / Max Volts Electrical Conduit Size	208-230/1 14.6 15 197/253 ½"	208-230/1 18.8 20 197/253 ½"	208-230/1 23.9 25 197/253 ½"	208-230/1 23.9 25 197/253 1/2"	208-230/1 34.4 35 197/253 ½" or ¾"	208-230/1 34.4 35 197/253 1/2" or 3/4"	208-230/1 36.2 40 197/253 ½" or ¾"
Equipment Weight (lbs) Ship Weight (lbs)	122 137	122 137	132 147	137 151	168 185	168 185	179 198

¹ Tested and rated in accordance with AHRI Standard 210/240.

Notes

Always check the S&R plate for electrical data on the unit being installed.

/ System charge must be adjusted per Installation Instructions Final Charge Procedure.

Wire size should be determined in accordance with National Electrical Codes; extensive wire runs will require larger wire sizes

³ Must use time-delay fuses or HACR-type circuit breakers of the same size as noted.





* Complete warranty details available from your local dealer/contractor or at www.daikincomfort.com. To receive the 6-Year Unit Replacement Limited Warranty and 12-Year Parts Limited Warranty, online registration must be completed within 60 days of installation. The duration of warranty coverages in Texas differs in some cases.

Additional requirements for annual maintenance are required for the Unit Replacement Limited Warranty. Online registration and some of the additional requirements are not required in California or Québec.

DZ5SE Heat Pump

Up to 15.2 SEER2 | 7.8 HSPF2

Standard Features

- » High-efficiency Copeland® scroll compressor
- » Advanced Copeland® CoreSense™ technology
- » Copper tube/enhanced aluminum fin coil 5mm diameter on 1.5-3.5T
- » High density foam compressor sound blanket
- » Time-delay technology to ensure quiet reliable defrost
- » Factory-installed bi-flow liquid line filter drier
- » Factory-installed suction line accumulator
- » Factory-installed compressor crank case heater
- » Factory-installed high capacity muffler
- » High- and low-pressure switches
- » Service valves with sweat connections and easy access to gauge ports
- » Copper tube/enhanced aluminum fin coil
- » Fully charged for 15' of tubing length
- » AHRI Certified; ETL Listed

When properly matched and installed, your DZ5SE offers up to 15.2 SEER2 performance. In many applications, the efficiency of your DZ5SE can be enhance by using it in conjunction with a Daikin brand gas furnace or air handler that includes a variable-speed blower motor. This unit features a powder-paint finish



with premium durability and excellent UV protection. Supports the 2023 DOE Energy Conservation Standards.



Model	Nominal	Voltage	MCA	МОР		Dimension	s	Servic	e Valve	dBs	Ship Weight	ENERGY STAR®
Model	Cooling (Tons)	Phase	IVICA	WIUP	W"	D"	H"	Liquid	Suction	uds	(lbs)	Certified*
DZ5SEA1810A*	1½	208/230-1	12.2	20	26	26	27	3/8"	3/4"	72	144	YES
DZ5SEA2410A*	2	208/230-1	15.3	25	29	29	32	3/8"	3/4"	73	169	YES
DZ5SEA3010A*	21/2	208/230-1	18.6	30	351/2	35½	39½	3/8"	7/8"	72	224	YES
DZ5SEA3610A*	3	208/230-1	22.8	35	351/2	35½	39½	3/8"	7/8"	75	224	YES
DZ5SEA4210A*	3½	208/230-1	23.4	40	35½	35½	361/2	3/8"	7/8"	72	282	YES
DZ5SEA4810A*	4	208/230-1	26	45	35½	35½	361/2	3/8"	7/8"	73	282	YES
DZ5SEA6010A*	5	208/230-1	33.0	50	35½	351/2	415/8	3/8"	7/8"	76	305	YES

The manufacturing entity reserves the right to discontinue, or change at any time, specifications or designs without notice or without incurring obligations.

^{*}Note: All the Dimensions (W, D, H) are for reference only





DAIKIN ONE TOUCH SMART THERMOSTAT



* Proper sizing and installation of equipment is critical to achieve optimal performance. Split system air conditioners and heat pumps must be matched with appropriate coil components to meet **ENERGY STAR*** criteria. Askyour contractor for details or visit www.energystar.gov.



DZ4SE

Heat Pump 14.3 SEER2 | 7.5 HSPF2

COMFORTABLE LIMITED WARRANTY* PROTECTION





* Complete warranty details available from your local dealer/contractor or at www.daikincomfort.com. To receive the 6-Year Unit Replacement Limited Warranty and 12-Year Parts Limited Warranty, online registration must be completed within 60 days of installation. The duration of warranty coverages in Texas differs in some cases.

Additional requirements for annual maintenance are required for the Unit Replacement Limited Warranty. Online registration and some of the additional requirements are not required in California or Québec.

Standard Features

- » High-efficiency Copeland® scroll compressor
- » Advanced Copeland[®] CoreSense[™] technology
- » Copper tube/enhanced aluminum fin coil 5mm diameter on 1.5-3.5T
- » High density foam compressor sound blanket
- » Time-delay technology to ensure quiet reliable defrost
- » Factory-installed bi-flow liquid line filter drier
- » Factory-installed suction line accumulator
- » Factory-installed compressor crank case heater
- » Factory-installed high capacity muffler
- » High- and low-pressure switches
- » Service valves with sweat connections and easy access to gauge ports
- » Fully charged for 15' of tubing length
- » AHRI Certified; ETL Listed

When properly matched and installed, your DZ4SE Heat Pump offers up to 14.3 SEER2 high-efficiency performance. The higher the SEER, the greater the efficiency — and the lower the operating cost compared to lower SEER2 units. In many applications, the efficiency of your DZ4SE can be enhanced by using it in conjunction with a Daikin brand gas furnace or air handler.



This unit features a powder-paint finish over heavy-gauge galvanized steel that provides premium durability and excellent UV protection.



Model	Nominal Ca	pacities (tons)	Voltage-	MCA	МОР		Dimension	s	Servic	e Valve	dBs	Ship Weight
	Cooling ¹	Heating ¹	Phase			W"	D"	H"	Liquid"	Suction"		(lbs)
DZ4SEA1810A*	11/2	11/2	208/230-1	12.2	20	29	29	3511/16	3/8"	3/4"	68	179
DZ4SEA2410A*	2	2	208/230-1	15.3	25	29	29	3511/16	3/8"	3/4"	72	179
DZ4SEA3010A*	21/2	21/2	208/230-1	18.6	30	29	29	398/16	3/8"	3/4"	75	190
DZ4SEA3610A*	3	3	208/230-1	21	35	351/2	35½	3910/16	3/8"	7/8"	72	234
DZ4SEA4210A*	31/2	31/2	208/230-1	23.4	40	351/2	35½	3513/16	3/8"	7/8"	75	284
DZ4SEA4810A*	4	4	208/230-1	26.2	45	35½	35½	367/16	3/8"	7/8"	74	292
DZ4SEA6010A*	5	5	208/230-1	33.3	50	35½	35½	4110/16	3/8"	7/8"	75	325

¹ Tons of Refrigeration

12 YEAR PARIS LIMITED WARRANTY

* Complete warranty details available from your local dealer/contractor or at www.daikincomfort.com. To receive 2-Year Unit Replacement Limited Warranty and the 12-Year Parts Limited Warranty, online registration must be completed within 60 days of installation Online registration not required in California or Québec. The duration of warranty coverages in Texas differs in some cases.

Heat Pump 14.3 SEER2 | 7.5 HSPF2

Standard Features

- » Energy-efficient compressor
- » Refrigeration-grade premium copper tubing and aluminum fin condenser coil
- » Time-delay defrost technology
- » Factory-installed in-line filter drier
- » Factory-installed heater band and accumulator
- » Quiet condenser fan motor
- » Heavy-gauge galvanized steel cabinet with sound-control top
- » Baked enamel finish protects the system from the elements
- » AHRI certified; ETL listed

When properly matched and installed, your DZ4SQ Heat Pump offers up to 14.3 SEER2 high-efficiency performance. The higher the SEER2, the greater the efficiency — and the lower the operating cost compared to lower SEER2 units. In many applications, the efficiency of your DZ4SQ can be enhanced by using it in conjunction



with a Daikin brand gas furnace or air handler.

This unit features a powder-paint finish over heavy-gauge galvanized steel that provides premium durability and excellent UV protection.



Model	Nominal (Capacities	Voltage-	MCA	MOP	D	imension	ıs	Servic	e Valve	dBs	Ship Weight
Model	Cooling ¹	Heating ¹	Phase	IVICA	MUF	W"	D "	Н"	Liquid"	Suction "	uDS	(lbs)
DZ4SQA1810A*	11/2	11/2	208/230-1	8.6	15	29	29	3511/16	3/8"	3/4"	70	176
DZ4SQA2410A*	2	2	208/230-1	11.5	15	29	29	3511/16	3/8"	3/4"	74	175
DZ4SQA3010A*	21/2	21/2	208/230-1	18.6	30	29	29	398/16	3/8"	3/4"	75	190
DZ4SQA3610A*	3	3	208/230-1	21	35	351/2	351/2	3910/16	3/8"	7/8"	72	234
DZ4SQA4210A*	31/2	31/2	208/230-1	23.4	40	351/2	351/2	3513/16	3/8"	7/8"	75	284
DZ4SQA4810A*	4	4	208/230-1	26.2	45	351/2	351/2	367/16	3/8"	7/8"	74	292
DZ4SQA6010A*	5	5	208/230-1	33.3	50	35½	35½	4110/16	3/8"	7/8"	75	325

¹ Tons of Refrigeration







DM97MC

Gas Furnace Up to 97% AFUE

COMFORTABLE LIMITED WARRANTY* PROTECTION







* Complete warranty details available from your local dealer/contractor or at www.daikincomfort.com. To receive the Lifetime Heat Exchanger Limited Warranty (good for as long as you own your home), 6-Year Unit Replacement Limited Warranty and 12-Year Parts Limited Warranty, online registration must be completed within 60 days of installation. The duration of warranty coverages in Texas differs in some cases.

Additional requirements for annual maintenance are required for the Unit Replacement Limited Warranty. Online registration and some of the additional requirements are not required in California or Québec.

Standard Features

- » Multi-position installation: upflow, horizontal left or right
- » Compatible with Daikin One+ and Daikin One touch smart thermostats and other Daikin communicating equipment
- » Heavy-duty tubular stainless-steel heat exchanger
- » Secondary stainless-steel heat exchanger for increased efficiency
- » Quiet variable-speed induced draft blower motor
- » Durable silicon nitride igniter
- » Self-diagnostic control board with constant memory fault code history output to a dual 7-segment display
- » Self-calibrating modulating gas valve auto configures for each installation
- » Fully insulated heat exchanger and blower section
- » Optional continuous air circulation to keep the air moving throughout the home
- » Color-coded low-voltage terminals with provisions for electronic air cleaner and humidifier
- » Efficient and quiet variable-speed ECM indoor blower motor
- » Cabinet air leakage $(Q_{Leak}) \le 2\%$
- » Can not be installed in California's South Coast Air Quality Management District (SCAQMD) and San Joaquin Valley Air Pollution Control District (SJVAPCD).

With the Daikin brand DM97MC Modulating, Variable-Speed communicating systems furnace, you will own what we believe to be our best furnace. Not only will this furnace provide your family with years of reliable warmth in even the harshest winters, it will do so economically.

In tandem with its variable-speed blower motor, this modulating gas furnace typically runs at the



lowest possible speed to precisely maintain a constant, steady temperature, which will deliver optimal heating performance to your home.

	High-Fi	re Rate¹	Low-Fi	re Rate¹	AFUE	Tons		an	D	imension	IS	Ship Weight	ENERGY STAR®
Model	Input	Output	Input	Output	(%)	A/C²	MCA	MOP	W"	D"	H"	(lbs)	Certified
DM97MC0603BNA*	60,000	58,800	30,000	29,400	97	3	8.8	15	17½	28¾	34½	118	YES
DM97MC0803BNA*	80,000	77,600	40,000	38,800	97	3	8.8	15	171/2	28¾	341/2	121	YES
DM97MC0804CNA*	80,000	78,400	40,000	39,200	97	4	11.6	15	21	28¾	341/2	142	YES
DM97MC1005CNA*	100,000	97,000	50,000	48,500	97	5	15.4	20	21	28¾	34½	144	YES
DM97MC1205DNA*	120,000	116,400	60,000	58,200	97	5	15.4	20	241/2	28¾	34½	157	YES

¹ BTU/h ² @ 0.5" ESP

The manufacturing entity reserves the right to discontinue, or change at any time, specifications or designs without notice or without incurring obligations.



DAIKIN ONE + SMART THERMOSTAT











Gas Furnace
Up to 97% AFUE

* Complete warranty details available from your local dealer/contractor or at www.daikincomfort.com. To receive the Lifetime Heat Exchanger Limited Warranty (good for as long as you own your home), 6-Year Unit Replacement Limited Warranty and 12-Year Parts Limited Warranty, online registration must be completed within 60 days of installation. The duration of warranty coverages in Texas differs in some cases.

Additional requirements for annual maintenance are required for the Unit Replacement Limited Warranty. Online registration and some of the additional requirements are not required in California or Québec.

Standard Features

- » Multi-position installation: downflow, horizontal left or right
- » Compatible with the Daikin One+ and Daikin One touch smart thermostats and other Daikin communicating equipment
- » Heavy-duty tubular stainless-steel heat exchanger
- » Secondary stainless-steel heat exchanger for increased efficiency
- » Quiet variable-speed induced draft blower motor
- » Durable silicon nitride igniter
- » Self-diagnostic control board with constant memory fault code history output to a dual 7-segment display
- » Self-calibrating modulating gas valve auto configures for each installation
- » Fully insulated heat exchanger and blower section
- » Optional continuous air circulation to keep the air moving throughout the home
- » Color-coded low-voltage terminals with provisions for electronic air cleaner and humidifier
- » Efficient and quiet variable-speed ECM indoor blower motor
- » Cabinet air leakage $(Q_{Leak}) \le 2\%$
- » Can not be installed in California's South Coast Air Quality Management District (SCAQMD) and San Joaquin Valley Air Pollution Control District (SJVAPCD).

With the Daikin brand DC97MC Modulating, Variable-Speed communicating systems furnace, you will own what we believe to be our best furnace. Not only will this furnace provide your family with years of reliable warmth in even the harshest winters, it will do so economically.



typically runs at the lowest possible speed to precisely maintain a constant, steady temperature, which will deliver optimal heating performance to your home.



	High-Fi	re Rate ¹	Low-Fi	e Rate 1	AFUE	Tons			Di	mensio	ns	Ship Weight	ENERGY STAR®
Model	Input	Output	Input	Output	(%)	A/C²	MCA	MOP	W"	D"	H"	(lbs)	Certified
DC97MC0603BNA*	60,000	58,200	30,000	29,100	97	3	8.8	15	171/2	28¾	341/2	117	YES
DC97MC0803BNA*	80,000	77,600	40,000	38,800	97	3	8.8	15	171/2	28¾	341/2	122	YES
DC97MC0804CNA*	80,000	77,600	40,000	38,800	97	4	11.6	15	21	28¾	341/2	144	YES
DC97MC1005CNA*	100,000	97,000	50,000	48,500	97	5	15.4	20	21	28¾	341/2	146	YES

¹ BTU/h ² @ 0.5" ESP

The manufacturing entity reserves the right to discontinue, or change at any time, specifications or designs without notice or without incurring obligations.



DAIKIN ONE+ SMART THERMOSTAT







DM96VC

Gas Furnace Up to 96% AFUE

COMFORTABLE LIMITED WARRANTY* PROTECTION







* Complete warranty details available from your local dealer/contractor or at www.daikincomfort.com. To receive the Lifetime Heat Exchanger Limited Warranty (good for as long as you own your home), 6-Year Unit Replacement Limited Warranty and 12-Year Parts Limited Warranty, online registration must be completed within 60 days of installation. The duration of warranty coverages in Texas differs in some cases.

Additional requirements for annual maintenance are required for the Unit Replacement Limited Warranty. Online registration and some of the additional requirements are not required in California or Québec.

Standard Features

- » Multi-position installation: upflow, horizontal left or right
- » Compatible with the Daikin One+ and Daikin One touch smart thermostats and other Daikin communicating equipment
- » Heavy-duty tubular stainless-steel heat exchanger
- » Secondary stainless-steel heat exchanger for increased efficiency
- » Quiet variable-speed ECM indoor blower motor
- » Quiet two-speed induced draft blower
- » Durable silicon nitride igniter
- » Self-diagnostic control board with constant memory fault code history output to a dual 7-segment display
- » Two-stage gas valve
- » Fully insulated heat exchanger and blower section
- » Optional continuous air circulation to keep the air moving throughout the home
- » Color-coded low-voltage terminals with provisions for electronic air cleaner and humidifier
- » Cabinet air leakage $(Q_{Leak}) \le 2\%$
- » Can not be installed in California's South Coast Air Quality Management District (SCAQMD) and San Joaquin Valley Air Pollution Control District (SJVAPCD).
- » All models comply with CA Low NOx standards

The Daikin brand DM96VC Variable-Speed communicating systems furnace provides exceptional indoor comfort and quiet operation. This furnace features a stainless-steel tubular heat exchanger and durable silicon nitride ignition system.

With its two-stage gas valve and variable-speed airflow system, the DM96VC provide homeowners with comfort all season long.



Model	High-Fi	re Rate¹	Low-Fir	e Rate¹	AFUE	Tons	MCA	МОР	Di	mensio	ns	Ship Weight	ENERGY STAR®
Model	Input	Output	Input	Output	(%)	A/C ²	IVICA	IVIUF	W"	D"	H"	(lbs)	Certified
DM96VC0403BNA*	40,000	38,400	28,000	26,880	96	3	7.8	15	171/2	283/4	341/2	114	YES
DM96VC0603BNA*	60,000	57,600	42,000	40,320	96	3	7.8	15	171/2	28¾	341/2	117	YES
DM96VC0803BNA*	80,000	76,800	56,000	53,760	96	3	7.8	15	171/2	28¾	341/2	120	YES
DM96VC0804CNA*	80,000	76,800	56,000	53,760	96	4	10.6	15	21	28¾	341/2	141	YES
DM96VC1005CNA*	100,000	96,000	70,000	67,200	96	5	14.4	20	21	28¾	341/2	143	YES
DM96VC1005DNA*	100,000	96,000	70,000	67,200	96	5	14.4	20	241/2	28¾	341/2	153	YES
DM96VC1205DNA*	120,000	115,200	84,000	80,640	96	5	14.4	20	241/2	283/4	341/2	156	YES

¹ BTU/h 2 @ 0.5" ESP

The manufacturing entity reserves the right to discontinue, or change at any time, specifications or designs without notice or without incurring obligations.



DAIKIN ONE+ SMART THERMOSTAT











* Complete warranty details available from your local dealer/contractor or at www.daikincomfort.com. To receive the Lifetime Heat Exchanger Limited Warranty (good for as long as you own your home), 6-Year Unit Replacement Limited Warranty and 12-Year Parts Limited Warranty, online registration must be completed within 60 days of installation. The duration of warranty coverages in Texas differs in some cases.

Additional requirements for annual maintenance are required for the Unit Replacement Limited Warranty. Online registration and some of the additional requirements are not required in California or Québec.

DC96VC Gas Furnace Up to 96% AFUE

Standard Features

- » Multi-position installation: downflow, horizontal left or right
- » Compatible with the Daikin One+ and Daikin One touch smart thermostats and other Daikin communicating equipment
- » Heavy-duty tubular stainless-steel heat exchanger
- » Secondary stainless-steel heat exchanger for increased efficiency
- » Quiet variable-speed ECM indoor blower motor
- » Quiet two-speed induced draft blower
- » Durable silicon nitride igniter
- » Self-diagnostic control board with constant memory fault code history output to a dual 7-segment display
- » Two-stage gas valve
- » Fully insulated heat exchanger and blower section
- » Continuous air circulation to keep the air moving throughout the home
- » Color-coded low-voltage terminals with provisions for electronic air cleaner and humidifier
- » Cabinet air leakage $(Q_{Leak}) \le 2\%$
- » Can not be installed in California's South Coast Air Quality Management District (SCAQMD) and San Joaquin Valley Air Pollution Control District (SJVAPCD).
- » All models comply with CA Low NOx standards

The Daikin brand DC96VC Variable-Speed communicating systems furnace provides exceptional indoor comfort and quiet operation. This furnace features a stainless-steel tubular heat exchanger and durable silicon nitride ignition system.

With its two-stage gas valve and variable-speed airflow system, the DC96VC provide homeowners with comfort all season long.



Model	High-Fi	re Rate ¹	Low-Fi	re Rate ¹	AFUE	Tons	MCA	МОР	Di	mensio	ns	Ship Weight	ENERGY STAR®
Model	Input	Output	Input	Output	(%)	A/C ²	IVICA	WO	W"	D"	H"	(lbs)	Certified
DC96VC0403BNA*	40,000	38,400	28,000	26,880	96	3	7.8	15	171/2	28%	341/2	116	YES
DC96VC0603BNA*	60,000	57,600	42,000	40,320	96	3	7.8	15	171/2	28%	341/2	119	YES
DC96VC0804CNA*	80,000	76,800	56,000	53,760	96	4	10.6	15	21	28%	341/2	143	YES
DC96VC1005CNA*	100,000	96,000	70,000	67,200	96	5	14.4	20	21	28%	341/2	145	YES
DC96VC1205DNA*	120,000	115,200	84,000	80,640	96	5	14.4	20	241/2	28%	341/2	158	YES

¹ BTU/h ² @ 0.5" ESP

The manufacturing entity reserves the right to discontinue, or change at any time, specifications or designs without notice or without incurring obligations.



DAIKIN ONE+ SMART THERMOSTAT







DM96SC-UGas Furnace

Up to 96% AFUE

COMFORTABLE LIMITED WARRANTY* PROTECTION







* Complete warranty details available from your local dealer/contractor or at www.daikincomfort.com. To receive the Lifetime Heat Exchanger Limited Warranty (good for as long as you own your home), 6-Year Unit Replacement Limited Warranty and 12-Year Parts Limited Warranty, online registration must be completed within 60 days of installation. The duration of warranty coverages in Texas differs in some cases.

Additional requirements for annual maintenance are required for the Unit Replacement Limited Warranty. Online registration and some of the additional requirements are not required in California or Québec.

Standard Features

- » Multi-position installation: upflow, horizontal left or right
- » Compatible with the Daikin One+ and Daikin One touch smart thermostats and other Daikin communicating equipment
- » Heavy-duty stainless-steel tubular heat exchanger
- » Single-stage gas valve
- » Super-ferritic Stainless-steel secondary heat exchanger
- » Durable Silicon Nitride igniter
- » Quiet variable-speed ECM indoor blower motor
- » Quiet modulating draft inducer
- » Self-diagnostic control board with constant memory fault code history output to three 7-segment display with push buttons
- » Color-coded low-voltage input terminal for dehumidification control, and line voltage terminal provided for electronic air cleaner connection
- » Cabinet air leakage (Q_{Leak}) $\leq 1.4\%$
- » Foil-faced insulated heat exchanger cabinet
- » All Ultra-Low NOx DM96SC-U models comply with the 14 ng/J emission limit specified in the South Coast Air Quality Management District (SCAQMD) Rule 1111 and San Joaquin Valley Air Pollution Control District (SJVAPCD) Rule 4905.Learn more at www.aqmd.gov and www.valleyair.org.

The Daikin brand DM96SC-U Variable-Speed blower motor, Multi-Position Ultra Low-NOx Gas Furnace features our heavyduty stainless-steel tubular heat exchanger and durable silicon nitride hot-surface ignition system.

This furnace is run-tested for heating or combination heating/cooling applications. Not only will this furnace provide your family with years of reliable warmth in



even the harshest winters, it will do so economically. This quiet furnace delivers a money-saving efficiency of up to 96% AFUE compared to lower AFUE furnaces.

Model	High-Fi	re Rate¹	AFUE	Tons	MCA	МОР	D	imension	ıs	Ship Weight
Model	Input	Output	(%)	A/C²	IVICA	MOF	W"	D"	H"	(lbs)
DM96SC0603BU*	60,000	57,600	96	3	8.8	15.4	171/2	28¾	341/2	122
DM96SC0805BU*	80,000	76,800	96	5	15	20	21	28¾	341/2	147

¹ BTU/h ² @ 0.5" ESP

The manufacturing entity reserves the right to discontinue, or change at any time, specifications or designs without notice or without incurring obligations.



DAIKIN ONE+ SMART THERMOSTAT









* Complete warranty details available from your local dealer/contractor or at www.daikincomfort.com. To receive the Lifetime Heat Exchanger Limited Warranty (good for as long as you own your home), 6-Year Unit Replacement Limited Warranty and 12-Year Parts Limited Warranty, online registration must be completed within 60 days of installation. The duration of warranty coverages in Texas differs in some cases.

Additional requirements for annual maintenance are required for the Unit Replacement Limited Warranty. Online registration and some of the additional requirements are not required in California or Québec.

DM96TN Gas Furnace Up to 96% AFUE

Standard Features

- » Multi-position installation: upflow, horizontal left or right
- » Heavy-duty tubular stainless-steel heat exchanger
- » Secondary stainless-steel heat exchanger for increased efficiency
- » Quiet, multi-speed ECM indoor blower motor
- » Quiet two-speed induced draft blower
- » Durable silicon nitride igniter
- » Self-diagnostic control board with constant memory fault code history output to a LED
- » Two-stage gas valve
- » Fully insulated heat exchanger and blower section
- » Optional continuous air circulation to keep the air moving throughout the home
- » Color-coded low-voltage terminals with provisions for electronic air cleaner and humidifier
- » Cabinet air leakage $(Q_{Leak}) \le 2\%$
- » Can not be installed in California's South Coast Air Quality Management District (SCAQMD) and San Joaquin Valley Air Pollution Control District (SJVAPCD)
- » All models comply with CA Low NOx standards

The Daikin brand DM96TN Multi-Speed, Multi-Position Gas Furnace features our heavyduty stainless-steel tubular heat exchanger and durable silicon nitride hot-surface ignition system. This furnace is run-tested for heating or combination heating/cooling applications.

Not only will this furnace provide your family with years of reliable warmth in even the harshest



winters, it will do so economically. This quiet furnace delivers a money-saving efficiency of up to 96% AFUE compared to lower AFUE furnaces.

Model	High-Fi	re Rate¹	Low-Fi	re Rate¹	AFUE	Tons	MCA	МОР	D	imension	IS	Ship Weight	ENERGY STAR®
Wouel	Input	Output	Input	Output	(%)	A/C ²	IVICA	WUF	W"	D"	H"	(lbs)	Certified
DM96TN0303ANA*	30,000	28,800	21,000	20,160	96	2	8.6	15	14	28¾	341/2	106	YES
DM96TN0403ANA*	40,000	38,400	28,000	26,880	96	2	8.6	15	14	28¾	341/2	106	YES
DM96TN0603ANA*	60,000	57,600	42,000	40,320	96	3	8.6	15	14	28¾	341/2	110	YES
DM96TN0603BNB*	60,000	57,600	42,000	40,320	96	3	8	15	171/2	28¾	341/2	115	YES
DM96TN0803BNA*	80,000	76,800	56,000	53,760	96	3	8	15	171/2	28¾	341/2	118	YES
DM96TN0804CNA*	80,000	76,800	56,000	53,760	96	4	11.6	15	21"	28¾	341/2	123	YES
DM96TN1004CNA*	100,000	96,000	70,000	67,200	96	4	13.3	15	21"	28¾	341/2	140	YES
DM96TN1005CNA*	100,000	96,000	70,000	67,200	96	5	13.3	15	21"	28¾	341/2	140	YES
DM96TN1205DNA*	120,000	115,200	84,000	80,640	96	5	13.3	15	241/2	28¾	341/2	154	YES

¹ BTU/h ² @ 0.5" ESP





DC96TN

Gas Furnace Up to 96% AFUE

COMFORTABLE LIMITED WARRANTY* PROTECTION







* Complete warranty details available from your local dealer/contractor or at www.daikincomfort.com. To receive the Lifetime Heat Exchanger Limited Warranty (good for as long as you own your home), 6-Year Unit Replacement Limited Warranty and 12-Year Parts Limited Warranty, online registration must be completed within 60 days of installation. The duration of warranty coverages in Texas differs in some cases.

Additional requirements for annual maintenance are required for the Unit Replacement Limited Warranty. Online registration and some of the additional requirements are not required in California or Québec.

Standard Features

- » Multi-position installation: downflow, horizontal left and right
- » Heavy-duty tubular stainless-steel heat exchanger
- » Secondary stainless-steel heat exchanger for increased efficiency
- » Energy-efficient multi-speed (9-speed tap) ECM blower motor
- » Quiet single-speed induced draft blower
- » Durable silicon nitride igniter
- Self-diagnostic control board with constant memory fault code history output to a 3-digit 7 segment LED display and push buttons
- » Two-stage gas valve
- » Fully insulated heat exchanger and blower section
- » Optional continuous air circulation to keep the air moving throughout the home
- » Color-coded low-voltage terminals with provisions for electronic air cleaner and humidifier
- » Cabinet air leakage $(Q_{Leak}) \le 2\%$
- » Can not be installed in California's South Coast Air Quality Management District (SCAQMD) and San Joaquin Valley Air Pollution Control District (SJVAPCD).
- » All models comply with CA Low NOx standards

The Daikin brand DC96TN 9-Speed ECM, Two-Stage gas valve, Multi-Position Gas Furnace features our heavy-duty stainless-steel tubular heat exchanger and durable silicon nitride hot-surface ignition system. This furnace is run-tested for heating or combination heating/cooling applications.

Not only will this furnace provide your family with years of reliable warmth in even the harshest



winters, it will do so economically. This quiet furnace delivers a money-saving efficiency of up to 96% AFUE compared to lower AFUE furnaces.

Model	High-Fir	e Rate¹	Low-Fi	re Rate¹	AFUE	Tons	MCA	МОР	Di	mensio	ns	Ship Weight	ENERGY STAR®
Model	Input	Output	Input	Output	(%)	A/C ²	WICA	WO	W"	D"	H"	(lbs)	Certified
DC96TN0403BNA*	40,000	38,400	28,000	26,880	96	2	8	15	171/2	28¾	341/2	112	YES
DC96TN0603BNA*	60,000	57,600	42,000	40,320	96	3	8	15	171/2	28¾	341/2	115	YES
DC96TN0803BNA*	80,000	76,800	56,000	53,760	96	4	8	15	171/2	28¾	341/2	118	YES
DC96TN1005CNA*	100,000	96,000	70,000	67,200	96	5	13.3	15	21	28¾	341/2	140	YES

¹ BTU/h ² @ 0.5" ESP









* Complete warranty details available from your local dealer/contractor or at www.daikincomfort.com. To receive the Lifetime Heat Exchanger Limited Warranty (good for as long as you own your home), 6-Year Unit Replacement Limited Warranty and 12-Year Parts Limited Warranty, online registration must be completed within 60 days of installation. The duration of warranty coverages in Texas differs in some cases.

Additional requirements for annual maintenance are required for the Unit Replacement Limited Warranty. Online registration and some of the additional requirements are not required in California or Québec.

DM96SN / DM96SN-U

Gas Furnace
Up to 96% AFUE

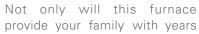
Standard Features

DM96SN/DM96SN-U

- » Multi-position installation: upflow, horizontal left or right
- » Heavy-duty stainless-steel tubular heat exchanger
- » Stainless-steel secondary heat exchanger (All Ultra-Low NOx models have Super-ferretic stainless-steel secondary heat exchanger).
- » Energy-efficient multi-speed (9-speed tap) ECM blower motor
- » Quiet single-speed induced draft blower
- » Durable Silicon Nitride igniter
- » Self-diagnostic control board with constant memory fault code history output to a 3-digit 7 segment LED display and push buttons
- » Single-stage gas valve
- » Fully insulated heat exchanger and blower section
- » Optional continuous air circulation to keep the air moving throughout the home
- » Self-diagnostic control board continuously monitors the system for consistent, reliable operation
- » AHRI Certified; ETL Listed
- » All models comply with CA Low NOx standards

DM96SN

 Can not be installed in California's South Coast Air Quality Management District (SCAQMD) and San Joaquin Valley Air Pollution Control District (SJVAPCD). The Daikin brand DM96SN / DM96SN-U 9-Speed ECM, Single-Stage gas valve, Multi-Position Gas Furnace features our heavy-duty stainless-steel tubular heat exchanger and durable silicon nitride hot-surface ignition system. This furnace is run-tested for heating or combination heating/cooling applications.



of reliable warmth in even the harshest winters, it will do so economically. This quiet furnace delivers a money-saving efficiency of up to 96% AFUE compared to lower AFUE furnaces.



DM96SN-U

 All Ultra-Low NOx DM96SN-U models comply with the 14 ng/J emission limit specified in the South Coast Air Quality Management District (SCAQMD) Rule 1111 and San Joaquin Valley Air Pollution Control District (SJVAPCD) Rule 4905. Learn more at www.aqmd.gov and www.valleyair.org.



DM96SN

Model	High-Fire	Rate (BTU/h)¹	AFUE	Tons	MCA	МОР	1	Dimensions		Ship Weight	ENERGY STAR®
Model	Input	Output	(%)	A/C ²	IVICA	WIUP	W"	D"	H"	(lbs)	Certified
DM96SN0403ANA*	40,000	38,400	96	2	10.3	15	171/2	283/4	341/2	113	YES
DM96SN0603BNA*	60,000	57,600	96	3	10.3	15	171/2	283/4	341/2	116	YES
DM96SN0803BNA*	80,000	76,800	96	3	10.3	15	171/2	283/4	341/2	118	YES
DM96SN0804CNA*	80,000	76,800	96	4	14.1	15	21	283/4	341/2	141	YES
DM96SN0805CNA*	80,000	76,800	96	5	16.93	20	21	283/4	341/2	142	YES
DM96SN1005CNA*	100,000	96,000	96	5	16.93	20	21	283/4	341/2	144	YES
DM96SN1205DNA*	120,000	115,320	96	5	16.93	20	241/2	283/4	341/2	156	YES

DM96SN-U

Model	High-Fire	Rate (BTU/h)¹	AFUE	Tons	MCA	МОР	D	imensions		Ship Weight	ENERGY STAR®
Wodel	Input Output	Output	(%)	A/C ²	IVICA	WIUP	W"	D"	H"	(lbs)	Certified
DM96SN0403BUA*	40,000	38,400	96	2	10.8	15	171/2	283/4	341/2	115	YES
DM96SN0603BUA*	60,000	57,600	96	3	10.8	15	171/2	283/4	341/2	120	YES
DM96SN0805CUA*	80,000	76,800	96	3	16.1	20	21	283/4	341/2	145	YES

¹ BTU/h ² @ 0.5" ESP

The manufacturing entity reserves the right to discontinue, or change at any time, specifications or designs without notice or without incurring obligations.



DC96SN

Gas Furnace

Up to 96% AFUE

COMFORTABLE LIMITED WARRANTY* PROTECTION







* Complete warranty details available from your local dealer/contractor or at www.daikincomfort.com. To receive the Lifetime Heat Exchanger Limited Warranty (good for as long as you own your home), 6-Year Unit Replacement Limited Warranty and 12-Year Parts Limited Warranty, online registration must be completed within 60 days of installation. The duration of warranty coverages in Texas differs in some cases.

Additional requirements for annual maintenance are required for the Unit Replacement Limited Warranty. Online registration and some of the additional requirements are not required in California or Québec.

Standard Features

- » Multi-position installation: downflow, horizontal left and right
- » Heavy-duty tubular stainless-steel heat exchanger
- » Secondary stainless-steel heat exchanger for increased efficiency
- » Energy-efficient multi-speed (9-speed tap) ECM blower motor
- » Quiet single-speed induced draft blower
- » Durable silicon nitride igniter
- Self-diagnostic control board with constant memory fault code history output to a 3-digit 7 segment LED display and push buttons
- » Single stage gas valve
- » Fully insulated heat exchanger and blower section
- » Optional continuous air circulation to keep the air moving throughout the home
- » All models comply with CA Low NOx standards
- » Can not be installed in California's South Coast Air Quality Management District (SCAQMD) and San Joaquin Valley Air Pollution Control District (SJVAPCD).

The Daikin brand DC96SN 9-Speed ECM, Single-Stage gas valve, Multi-Position Gas Furnace features our heavy-duty stainless-steel tubular heat exchanger and durable silicon nitride hot-surface ignition system. This furnace is run-tested for heating or combination heating/cooling applications.

Not only will this furnace provide your family with years of reliable warmth in even the harshest



winters, it will do so economically. This quiet furnace delivers a money-saving efficiency of up to 96% AFUE compared to lower AFUE furnaces.

Model	High-Fire F	Rate (BTU/h)¹	AFUE	Tons	MCA	МОР		Dimensions			ENERGY STAR®
Model	Input	Output	(%)	A/C ²	MOA	10101	W"	D"	H"	(lbs)	Certified
DC96SN0403BNA*	40,000	38,440	96	2	9.6	15	171/2	283/4	341/2	111	YES
DC96SN0603BNA*	60,000	57,660	96	3	9.6	15	171/2	283/4	341/2	114	YES
DC96SN0804CNA*	80,000	76,880	96	4	11.7	14.1	21	283/4	341/2	139	YES
DC96SN1005CNA*	100,000	95,000	95	5	16.93	20	21	283/4	341/2	142	YES
DC96SN1205DNA*	120,000	114,000	95	5	16.93	20	241/2	283/4	341/2	154	YES

¹ BTU/h ² @ 0.5" ESP









* Complete warranty details available from your local dealer/contractor or at www.daikincomfort.com. To receive the Lifetime Heat Exchanger Limited Warranty (good for as long as you own your home), 6-Year Unit Replacement Limited Warranty and 12-Year Parts Limited Warranty, online registration must be completed within 60 days of installation. The duration of warranty coverages in Texas differs in some cases.

Additional requirements for annual maintenance are required for the Unit Replacement Limited Warranty. Online registration and some of the additional requirements are not required in California or Québec.

Gas Furnace Up to 92% AFUE

Standard Features

- » Multi-position installation: upflow, horizontal left or right
- » Heavy-duty stainless-steel tubular heat exchanger
- » Stainless-steel secondary heat exchanger
- » Single-stage gas valve
- » Durable Silicon Nitride igniter
- » Energy-efficient multi-speed (9-speed tap) ECM blower motor
- » Quiet single-speed induced draft blower
- » Fully insulated heat exchanger and blower section
- » Self-diagnostic control board with constant memory fault code history output to a 3-digit 7 segment LED display and push buttons
- » AHRI Certified; ETL Listed
- » Can not be installed in California's South Coast Air Quality Management District (SCAQMD) and San Joaquin Valley Air Pollution Control District (SJVAPCD).
- » All models comply with CA Low NOx standards).

The Daikin brand DM92SN 9-Speed ECM, Single-Stage gas valve, Multi-Position Gas Furnace features our heavy-duty stainless-steel tubular heat exchanger and durable silicon nitride hot-surface ignition system. This furnace is run-tested for heating or combination heating/cooling applications.

Not only will this furnace provide your family with years of reliable





Model	High Fire R	ate (BTU/h)	AFUE	Tons	MCA	MOP		Dimensior	IS	Ship Weight
Model	Input	Output	(%)	A/C¹	IVICA	WO	W"	D"	H"	(lbs)
DM92SN0403ANA*	40,000	36,800	92	3	10.3	15	171/2	28¾	341/2	111
DM92SN0603BNA*	60,000	55,200	92	3	10.3	15	171/2	28¾	341/2	114
DM92SN0803BNA*	80,000	73,600	92	3	10.3	15	171/2	28¾	341/2	117
DM92SN0804CNA*	80,000	73,600	92	4	14.1	15	21	28¾	341/2	139
DM92SN0805CNA*	80,000	73,600	92	5	16.93	20	21	28¾	341/2	141
DM92SN1004CNA*	100,000	92,000	92	4	14.1	15	21	28¾	341/2	141
DM92SN1005CNA*	100,000	92,000	92	5	16.93	20	21	28¾	341/2	142
DM92SN1205DNA*	120,000	110,400	92	5	16.93	20	241/2	28¾	341/2	154

^{1 @ 0.5&}quot; ESP



DM80VCGas Furnace

Up to 80% AFUE

COMFORTABLE LIMITED WARRANTY* PROTECTION







* Complete warranty details available from your local dealer/contractor or at www.daikincomfort.com. To receive the Lifetime Heat Exchanger Limited Warranty (good for as long as you own your home), 6-Year Unit Replacement Limited Warranty and 12-Year Parts Limited Warranty, online registration must be completed within 60 days of installation. The duration of warranty coverages in Texas differs in some cases.

Additional requirements for annual maintenance are required for the Unit Replacement Limited Warranty. Online registration and some of the additional requirements are not required in California or Québec.

Standard Features

- » Multi-position installation: upflow, horizontal left or right
- » Compatible with the Daikin One+ and Daikin One touch smart thermostats and other Daikin communicating equipment
- » Heavy-duty tubular stainless-steel heat exchanger
- » Quiet, variable-speed ECM indoor blower motor
- » Quiet, two-speed induced draft blower
- » Durable silicon nitride igniter
- » Self-diagnostic control board with constant memory fault code history output to a dual 7-segment display
- » Heavy-gauge steel cabinet with durable baked-enamel finish
- » Two-stage gas valve
- » Fully insulated heat exchanger and blower section
- » Continuous air circulation to keep the air moving throughout the home
- » Color-coded low-voltage terminals with provisions for electronic air cleaner and humidifier
- » Cabinet air leakage $(Q_{Leak}) \le 2\%$
- » California Low NO_X emissions models available
- » Can not be installed in California's South Coast Air Quality Management District (SCAQMD) and San Joaquin Valley Air Pollution Control District (SJVAPCD).

The Daikin brand DM80VC Two-Stage, Variable-Speed Gas Furnace provides exceptional indoor comfort and quiet operation. This furnace features a stainless-steel tubular heat exchanger and durable silicon nitride ignition system. With its two-stage gas valves and variable-speed circulator blower, the DM80VC provides comfort all season long.



Model	High-Fi	re Rate¹	Low-Fir	e Rate¹	AFUE	Tons	MCA	МОР	I	Dimension	s	Ship Weight
Monei	Input	Output	Input	Output	(%)	A/C²	IVICA	IVIOF	W"	D"	H"	(lbs)
DM80VC0603B*A*	60,000	48,000	42,000	33,600	80	11/2-3	7.75	15	171/2	28	33%	105
DM80VC0604B*A*	60,000	48,000	42,000	33,600	80	11/2-4	10.6	15	171/2	28	33%	107
DM80VC0803B*A*	80,000	64,000	56,000	44,800	80	11/2-3	7.75	15	171/2	28	33%	110
DM80VC0804C*A*	80,000	64,000	56,000	44,800	80	3-4	7.75	15	21	28	33%	118
DM80VC0805C*A*	80,000	64,000	56,000	44,800	80	2-5	10.6	15	21	28	33%	121
DM80VC0805D*A*	80,000	64,000	56,000	44,800	80	2-5	10.6	15	241/2	28	331/4	129
DM80VC1005C*A*	100,000	80,000	70,000	56,000	80	2-5	10.6	15	21	28	33¾	124

¹ BTU/h ² @ 0.5" ESP

The manufacturing entity reserves the right to discontinue, or change at any time, specifications or designs without notice or without incurring obligations.



DAIKIN ONE + SMART THERMOSTAT









* Complete warranty details available from your local dealer/contractor or at www.daikincomfort.com. To receive the Lifetime Heat Exchanger Limited Warranty (good for as long as you own your home), 6-Year Unit Replacement Limited Warranty and 12-Year Parts Limited Warranty, online registration must be completed within 60 days of installation. The duration of

warranty coverages in Texas differs in some cases.

Additional requirements for annual maintenance are required for the Unit Replacement Limited Warranty. Online registration and some of the additional requirements are not required in California or Québec.

Gas Furnace
Up to 80% AFUE

Standard Features

- » Multi-position installation: down flow, horizontal left or right
- » Compatible with the Daikin One+ and Daikin One touch smart thermostats and other Daikin communicating equipment
- » Heavy-duty tubular stainless-steel heat exchanger
- » Quiet variable-speed ECM indoor motor
- » Quiet, two-speed induced draft blower
- » Durable silicon nitride igniter
- » Self-diagnostic control board with constant memory fault code history output to a dual 7-segment display
- » Heavy-gauge steel cabinet with durable baked-enamel finish
- » Two-stage gas valve
- » Fully insulated heat exchanger and blower section
- » Optional continuous air circulation to keep the air moving throughout the home
- » Color-coded low-voltage terminals with provisions for electronic air cleaner and humidifier
- » Cabinet air leakage $(Q_{Leak}) \le 2\%$
- » All models comply with CA Low NOx standards
- » Can not be installed in California's South Coast Air Quality Management District (SCAQMD) and San Joaquin Valley Air Pollution Control District (SJVAPCD).

The Daikin brand DC80VC Two-Stage, Variable-Speed Gas Furnace provides exceptional indoor comfort and quiet operation. This furnace features a stainless-steel tubular heat exchanger and durable silicon nitride ignition system. With its two-stage gas valves and variable-speed circulator blowers, the DC80VC provides comfort all season long.



Model	High-Fi	re Rate¹	Low-Fi	re Rate¹	AFUE	Tons	MCA	МОР	D	imensior	IS	Ship Weight
Wiodei	Input	Output	Input	Output	(%)	A/C²	WICA	WIOI	W"	D"	H"	(lbs)
DC80VC0603BXA*	60,000	48,000	42,000	33,600	80	11/2-3	7.75	15	171/2	28	33%	105
DC80VC0803BXA*	80,000	64,000	56,000	44,800	80	2-5	7.75	15	171/2	28	33%	109
DC80VC0805CXA*	80,000	64,000	56,000	44,800	80	2-5	10.6	15	21	28	33%	125
DC80VC1005CXA*	100,000	80,000	70,000	56,000	80	2-5	10.6	15	21	28	33¾	129

¹ BTU/h ² @ 0.5" ESP

The manufacturing entity reserves the right to discontinue, or change at any time, specifications or designs without notice or without incurring obligations



DAIKIN ONE+ SMART THERMOSTAT





DM80SC-UGas Furnace

Up to 80% AFUE

COMFORTABLE LIMITED WARRANTY* PROTECTION







* Complete warranty details available from your local dealer/contractor or at www.daikincomfort.com. To receive the Lifetime Heat Exchanger Limited Warranty (good for as long as you own your home), 6-Year Unit Replacement Limited Warranty and 12-Year Parts Limited Warranty, online registration must be completed within 60 days of installation. The duration of warranty coverages in Texas differs in some cases.

Additional requirements for annual maintenance are required for the Unit Replacement Limited Warranty. Online registration and some of the additional requirements are not required in California or Québec.

Standard Features

- » Multi-position installation: upflow, horizontal left or right
- » Compatible with the Daikin One+ and Daikin One touch smart thermostats and other Daikin communicating equipment
- » Heavy-duty stainless-steel tubular heat exchanger
- » Single-stage gas valve
- » Stainless-steel secondary heat exchanger
- » Durable Silicon Nitride igniter
- » Quiet variable-speed ECM indoor blower motor
- » Quiet modulating draft inducer
- » Self-diagnostic control board with constant memory fault code history output to three 7-segment display with push buttons
- » Color-coded low-voltage input terminal for dehumidification control, and line voltage terminal provided for electronic air cleaner connection
- » Cabinet air leakage (Q_{Leak}) ≤ 2%
- » Foil faced insulated heat exchanger
- » All Ultra-Low NOx DM80SC-U models comply with the 14 ng/J emission limit specified in the South Coast Air Quality Management District (SCAQMD) Rule 1111 and San Joaquin Valley Air Pollution Control District (SJVAPCD) Rule 4905.Learn more at www.aqmd.gov and www.valleyair.org.

The Daikin brand DM80VC Two-Stage, Variable-Speed Multi-Position Gas Furnace provides exceptional indoor comfort and quiet operation. This furnace features a stainless-steel tubular heat exchanger and durable silicon nitride ignition system. With its two-stage gas valves and variable-speed circulator blower, the DM80VC provides comfort all season long.



Model	High-Fi	re Rate¹	AFUE	Tons	MCA	МОР		Dimensions		Ship Weight
	Input	Output	(%)	A/C²	MOA	IIIOI	W"	D"	H"	(lbs)
DM80SC0604BU*	60,000	48,000	80	1½-3	11.6	15	171/2	28	33¾	112
DM80SC0805BU*	80,000	64,000	80	1½-4	11.6	15	21	28	33%	127

¹ BTU/h ² @ 0.5" ESP

The manufacturing entity reserves the right to discontinue, or change at any time, specifications or designs without notice or without incurring obligations.



DAIKIN ONE + SMART THERMOSTAT









* Complete warranty details available from your local dealer/contractor or at www.daikincomfort.com. To receive the Lifetime Heat Exchanger Limited Warranty (good for as long as you own your home), 6-Year Unit Replacement Limited Warranty and 12-Year Parts Limited Warranty, online registration must be completed within 60 days of installation. The duration of warranty coverages in Texas differs in some cases.

Additional requirements for annual maintenance are required for the Unit Replacement Limited Warranty. Online registration and some of the additional requirements are not required in California or Québec.

Gas Furnace Up to 80% AFUE

Standard Features

- » Heavy-duty stainless-steel dual-diameter, tubular heat exchanger
- » Two-stage gas valve provides quiet, economical heating
- » Durable Silicon Nitride igniter
- » Quiet two-speed draft inducer
- » Self-diagnostic control board with constant memory fault code history output to a 3-digit
 7 segment LED display and push buttons
- » Energy-efficient multi-speed (9-speed tap) ECM blower motor
- » Multiple continuous fan speed options offer quiet air circulation
- » Cabinet air leakage $(Q_{Leak}) \le 2\%$
- » Fully insulated heat exchanger and blower section
- » California Low NO_X emissions-compliant models available
- » Can not be installed in California's South Coast Air Quality Management District (SCAQMD) and San Joaquin Valley Air Pollution Control District (SJVAPCD).
- » AHRI Certified; ETL Listed

The Daikin brand DM80TN 9-Speed ECM, Two-Stage gas valve Multi-Speed Multi-Position Gas Furnace provides exceptional indoor comfort and quiet operation. This furnace features a stainless-steel tubular heat exchanger and durable silicon nitride ignition system. With its two-stage gas valves and variable-speed circulator blower, the DM80TN provides comfort all season long.



Model	High-Fi	re Rate¹	Low-Fire	e Rate¹	AFUE	Tons	MCA	МОР		Dimension	s	Ship Weight
Monei	Input	Output	Input	Output	(%)	A/C²	IVICA	WIOF	W"	D"	H"	(lbs)
DM80TN0403ANA*	40,000	32,000	28,000	22,400	80	3	8.7	15	14	28	33%	105
DM80TN0603B*A*	60,000	48,000	42,000	33,600	80	3	8.7	15	171/2	28	33%	107
DM80TN0803B*A*	80,000	64,000	56,000	44,800	80	3	8.7	15	171/2	28	33%	118
DM80TN0805C*A*	80,000	64,000	56,000	44,800	80	5	15.32	20	241/2	28	33%	129
DM80TN0805DXA*	80,000	64,000	56,000	44,800	80	5	15.32	20	21	28	33%	124
DM80TN1005C*A*	100,000	80,000	70,000	56,000	80	5	15.32	20	241/2	28	331/4	124
DM80TN1205DXA*	120,000	96,000	84,000	67,200	80	5	15.32	20	241/2	28	33¾	124

¹ BTU/h ² @ 0.5" ESP



DC80TN

Gas Furnace Up to 80% AFUE

COMFORTABLE LIMITED WARRANTY* PROTECTION







* Complete warranty details available from your local dealer/contractor or at www.daikincomfort.com. To receive the Lifetime Heat Exchanger Limited Warranty (good for as long as you own your home), 6-Year Unit Replacement Limited Warranty and 12-Year Parts Limited Warranty, online registration must be completed within 60 days of installation. The duration of warranty coverages in Texas differs in some cases.

Additional requirements for annual maintenance are required for the Unit Replacement Limited Warranty. Online registration and some of the additional requirements are not required in California or Québec.

Standard Features

- » Heavy-duty stainless-steel dual-diameter, tubular heat exchanger
- » Two-stage gas valve provides quiet, economical heating
- » Durable Silicon Nitride igniter
- » Quiet two-speed draft inducer
- Self-diagnostic control board with constant memory fault code history output to a 3-digit 7 segment LED display and push buttons
- » Energy-efficient multi-speed (9-speed tap) ECM blower motor
- » Multiple continuous fan speed options offer quiet air circulation
- » Cabinet air leakage $(Q_{Leak}) \le 2\%$
- » Fully insulated heat exchanger and blower section
- » All models comply with CA Low NOx standards
- » Can not be installed in California's South Coast Air Quality Management District (SCAQMD) and San Joaquin Valley Air Pollution Control District (SJVAPCD).
- » AHRI Certified; ETL Listed

The Daikin brand DC80TN 9-Speed ECM, Two-Stage gas valve, Multi-Speed Gas Furnace provides exceptional indoor comfort and quiet operation. This furnace features a stainless-steel tubular heat exchanger and durable silicon nitride ignition system. With its two-stage gas valves and variable-speed circulator blowers, the DC80TN provides comfort all season long.



Model	High-Fire Rate ¹		Low-Fire Rate ¹		AFUE	Tons	MCA	МОР	D	imension	S	Ship Weight
Wouel	Input	Output	Input	Output	(%)	A/C²	IVICA	WIOF	W"	D"	H"	(lbs)
DC80TN0403AXA*	40,000	32,000	28,000	22,400	80	3	8.7	15	14	28	33%	105
DC80TN0603AXA*	60,000	48,000	42,000	33,600	80	3	8.7	15	14	28	33%	107
DC80TN0603BXA*	60,000	48,000	42,000	33,600	80	3	8.7	15	171/2	28	33%	107
DC80TN0804BXA*	80,000	64,000	56,000	44,800	80	4	12.45	15	171/2	28	33%	121
DC80TN0805CXA*	80,000	64,000	56,000	44,800	80	5	15.32	20	21	28	33%	129
DC80TN1005CXA*	100,000	80,000	70,000	56,000	80	5	15.32	20	21	28	33¾	124

¹ BTU/h ² @ 0.5" ESP







* Complete warranty details available from your local dealer/contractor or at www.daikincomfort.com. To receive the Lifetime Heat Exchanger Limited Warranty (good for as long as you own your home), 6-Year Unit Replacement Limited Warranty and 12-Year Parts Limited Warranty, online registration must be completed within 60 days of installation. The duration of warranty coverages in Texas differs in some cases.

Additional requirements for annual maintenance are required for the Unit Replacement Limited Warranty. Online registration and some of the additional requirements are not required in California or Québec.

DM80SN / DM80SN-U

Gas Furnace
Up to 80% AFUE

Standard Features

DM80SN/DM80SN-U

- » Multi-position installation: upflow, horizontal left or right
- » Heavy-duty stainless-steel, dualdiameter tubular heat exchanger
- » Single-stage gas valve
- » Durable Hot-surface igniter
- » Quiet, single-speed draft inducer
- » Self-diagnostic control board with constant memory fault code history output to a 3-digit 7 segment LED display and push buttons
- » Color-coded low-voltage terminals
- » Energy-efficient multi-speed (9-speed tap) ECM blower motor
- » AHRI Certified; ETL Listed
- » Cabinet air leakage $(Q_{Leak}) \le 2\%$
- » Foil faced insulated heat exchanger
- » All models comply with CA Low NOx standards

DM80SN

 Can not be installed in California's South Coast Air Quality Management District (SCAQMD) and San Joaquin Valley Air Pollution Control District (SJVAPCD). The Daikin brand DM80SN / DM80SN-U 9-Speed ECM, Single-Stage gas valve, Variable-Speed Gas Furnace provides exceptional indoor comfort and quiet operation. This furnace features a stainless-steel tubular heat exchanger and durable silicon nitride ignition system. With its two-stage gas valves and variable-speed circulator blowers, the DM80SN / DM80SN-U provides comfort all season long.



DM80SN-U

 All Ultra-Low NOx DM80SN-U models comply with the 14 ng/J emission limit specified in the South Coast Air Quality Management District (SCAQMD) Rule 1111 and San Joaquin Valley Air Pollution Control District (SJVAPCD) Rule 4905. Learn more at www.aqmd.gov and www.valleyair.org.

DM80SN

Model	High Fire R	High Fire Rate (BTU/h)¹		Tons	MCA	МОР			Ship Weight	
Model	Input	Output	(%)	A/C ²	IVICA	IVIOF	W"	D"	H"	(lbs)
DM80SE0403AXA*	40,000	32,000	80%	3	8.7	15	14	28	33%	86
DM80SN0603AXA*	60,000	48,000	80%	3	8.7	15	14	28	33%	90
DM80SN0604BXA*	60,000	48,000	80%	4	12.5	15	171/2	28	33%	100
DM80SN0803BXA*	80,000	64,000	80%	4	8.7	15	171/2	28	33%	108
DM80SN0804BXA*	80,000	64,000	80%	4	12.5	15	171/2	28	33%	108
DM80SN0805CXA*	80,000	64,000	80%	5	12.5	15	21	28	33¾	116
DM80SN1005CXA*	100,000	80,000	80%	5	12.5	15	21	28	33¾	120
DM80SN1205DXA*	120,000	96,000	80%	5	15.3	20	241/2	28	33¾	132

DM80SN-U

Model	High Fire R	High Fire Rate (BTU/h)¹		Tons	MCA	МОР		Dimensions	Ship Weight	
Model	Input	Output	(%)	A/C²	IVICA	MOF	W"	D"	H"	(lbs)
DM80SN0403AUA*	40,000	32,000	80%	3	8.7	15	14	28	33%	86
DM80SN0603AUA*	60,000	48,000	80%	3	8.7	15	14	28	33%	90
DM80SN0604BUA*	60,000	48,000	80%	4	12.5	15	171/2	28	33%	100
DM80SN0804BUA*	80,000	64,000	80%	4	12.5	15	171/2	28	33%	108
DM80SN0805CUA*	80,000	64,000	80%	5	15.5	20	21	28	33%	116

¹ BTU/h ² @ 0.5" ESP



DC80SN Gas Furnace

Up to 80% AFUE

COMFORTABLE LIMITED WARRANTY* PROTECTION







* Complete warranty details available from your local dealer/contractor or at www.daikincomfort.com. To receive the Lifetime Heat Exchanger Limited Warranty (good for as long as you own your home), 6-Year Unit Replacement Limited Warranty and 12-Year Parts Limited Warranty, online registration must be completed within 60 days of installation. The duration of warranty coverages in Texas differs in some cases.

Additional requirements for annual maintenance are required for the Unit Replacement Limited Warranty. Online registration and some of the additional requirements are not required in California or Québec.

Standard Features

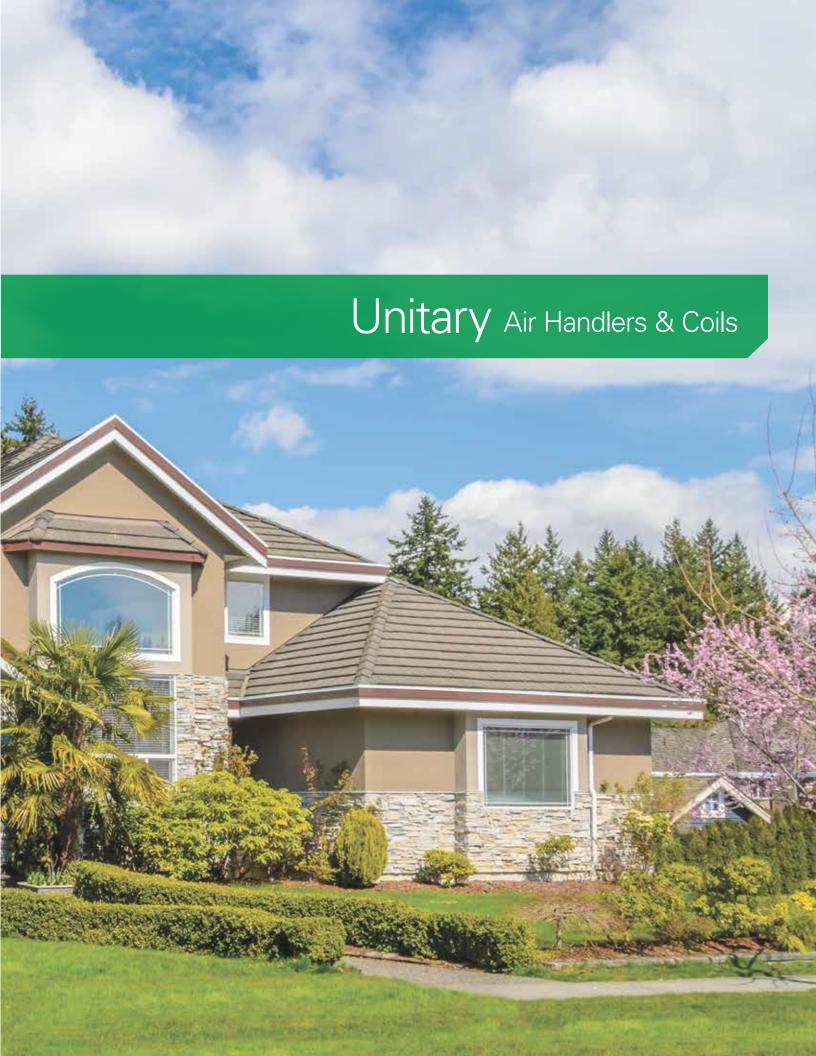
- » Multi-position installation: upflow, horizontal left or right
- » Heavy-duty stainless-steel, dualdiameter tubular heat exchanger
- » Single-stage gas valve
- » Durable Hot-surface igniter
- » Quiet, single-speed draft inducer
- » Self-diagnostic control board with constant memory fault code history output to a 3-digit 7 segment LED display and push buttons
- » Color-coded low-voltage terminals
- » Energy-efficient multi-speed (9-speed tap) ECM blower motor
- » Cabinet air leakage (QLeak) ≤ 2%
- » Foil faced insulated heat exchanger
- » All models comply with CA Low NOx standards
- » Can not be installed in California's South Coast Air Quality Management District (SCAQMD) and San Joaquin Valley Air Pollution Control District (SJVAPCD).
- » AHRI Certified; ETL Listed

The Daikin brand DC80SN 9-Speed ECM, Single-Stage gas valve, Multi-Position Gas Furnace features a heavy-duty, stainless-steel, dual-diameter tubular heat exchanger and durable silicon nitride hot-surface ignition system. With a heavy-gauge, reinforced, insulated steel cabinet and durable baked enamel finish, this furnace can be installed in a variety of locations.



Model	High Fire Rate (BTU/h)¹		AFUE Tons		MCA	МОР		Dimensions	Ship Weight	
Wouci	Input	Output	(%)	A/C ²	WICA	WIOI	W"	D"	H"	(lbs)
DC80SN0403AXA*	40,000	32,000	80%	3	8.7	15	14	28	33¾	90
DC80SN0603AXA*	60,000	48,000	80%	3	8.7	15	14	28	33¾	94
DC80SN0804BXA*	80,000	64,000	80%	4	12.45	15	171/2	28	33¾	107
DC80SN1005CXA*	100,000	80,000	80%	5	15.3	20	21	28	33%	115

¹ BTU/h ² @ 0.5" ESP



DMVE

Air Handler

Multi-Position, Variable-Speed, Inverter-Tuned

COMFORTABLE LIMITED WARRANTY* PROTECTION



* Complete warranty details available from your local dealer/contractor or at www.daikincomfort.com. To receive the 12-Year Parts Limited Warranty, online registration must be completed within 60 days of installation. Online registration is not required in California or Québec. The duration of warranty coverages in Texas differs in some cases.

Standard Features

- » Electronic Expansion Valve (EEV) for cooling and heat pump applications
- » Variable-speed ECM indoor blower motor
- » Compatible with the Daikin One+ and Daikin One touch smart thermostats and other Daikin communicating equipment
- » Provides constant CFM over a wide range of static pressure conditions independent of duct system
- » CFM indicator
- » Thermostat provides adjustable low CFM for efficient fan-only operation
- » All-aluminum evaporator coil
- » Fault recall of six most recent faults
- » Improved humidity and comfort control compared to units without ECM or EEV
- » 3 kW 25 kW electric heater kits
- » Horizontal or vertical configuration capabilities
- » 21 inch depth for easier attic access
- » DecaBDE-free thermoplastic drain pan with secondary drain connections
- » Screw-less sides and back helps to reduce condensation when installed in humid locations
- » Foil-faced insulation covers the internal casing to reduce cabinet condensation
- » Tool-less filter access
- » AHRI certified and ETL listed

The Daikin brand DMVE Multi-Position, Variable-Speed, Inverter-Tuned Air Handler is part of our family of communicating units and is designed specifically for use with 18 and 20 SEER inverter outdoor equipment. This unit's ECM indoor blower motor allows for a soft start and stop, offering a quiet, efficient operation while helping to reduce the cold blast of air upon heating start-up.



Model	Nominal Capacity	Voltage	MCA	МОР	Dimensions			Connect	Ship Weight	
Model	Range (tons)	Voltage		WO	W"	D"	Н"	Liquid"	Suction"	(lbs)
DMVE24BP1400	2	208/230	4.9/4.9	15/15	171/2	21	537/16	3/8"	3/4"	115
DMVE36CP1400	3	208/230	6.5/6.5	15/15	21	21	537/16	3/8"	7/8"	140
DMVE48DP1400	4	208/230	8.6/8.6	15/15	241/2	21	537/16	3/8"	7/8"	150
DMVE60DP1400	5	208/230	8.6/8.6	15/15	241/2	21	58	3/8"	7/8"	167

The manufacturing entity reserves the right to discontinue, or change at any time, specifications or designs without notice or without incurring obligations.



DAIKIN ONE+ SMART THERMOSTAT





* Complete warranty details available from your local dealer/contractor or at www.daikincomfort.com. To receive the 12-Year Parts Limited Warranty, online registration must be completed within 60 days of installation. Online registration is not required in California or Québec. The duration of warranty coverages in Texas differs in some cases.

Daikin Fit - DFVEAir Handler

Multi-Position, Variable-Speed

Standard Features

- » Electronic Expansion Valve (EEV) for cooling and heat pump applications.
- » 7mm evaporator coil tube size
- » Variable-speed ECM blower motor
- » Compatible with the Daikin One+ and Daikin One touch smart thermostats and other Daikin communicating equipment
- » Provides constant CFM over a wide range of static pressure conditions independent of duct system
- » CFM indicator
- » Thermostat provides adjustable low CFM for efficient fan-only operation
- » All-aluminum evaporator coil
- » Fault recall of six most recent faults
- » Improved humidity and comfort control
- » AHRI certified; ETL listed
- » Cabinet air leakage less than 2.0% at 1.0 inch H₂O and 1.4% at 0.5 inch H₂O when tested in accordance with ASHRAE standard 193
- » 3 kW 25 kW electric heater kits
- » Horizontal or vertical configuration capabilities
- » 21 inch depth for easier attic access
- » DecaBDE-free thermoplastic drain pan with secondary drain connections
- » Screw-less sides and back helps to reduce condensation when installed in humid locations
- » Foil-faced insulation covers the internal casing to reduce cabinet condensation
- » Galvanized and leather grain-embossed finish
- » Glue-less cabinet insulation retention
- » Tool-less filter access

The Daikin brand DFVE Multi-Position, Variable-Speed, Communicating Air Handler with Internal EEV is made for the Daikin *Fit* system. This unit's ECM indoor blower motor allows for a soft start and stop, offering a quiet, efficient operation.



Model	Nominal Capacity	Voltage	MCA	МОР		Dimension	s	Connect	Ship Weight	
Wodel	Range (tons)	Vollage	WICA	WIOI	W"	D"	H"	Liquid"	Suction"	(lbs)
DFVE24BP1400	2	208/230-1	4.9/4.9	15/15	171/2	21	45	3/8"	3/4"	115
DFVE36CP1400	3	208/230-1	6.5/6.5	15/15	21	21	537/16	3/8"	3/4"	140
DFVE42CP1400	31/2	208/230-1	6.5/6.5	15/15	21	21	537/16	3/8"	3/4"	140
DFVE48DP1400	4	208/230-1	6.5/6.5	15/15	241/2	21	537/16	3/8"	3/4"	150
DFVE60DP1400	5	208/230-1	6.5/6.5	15/15	241/2	21	58	3/8"	3/4"	167

The manufacturing entity reserves the right to discontinue, or change at any time, specifications or designs without notice or without incurring obligations.



DAIKIN ONE+ SMART THERMOSTAT





DMVT

Air Handler

Multi-Position, Variable-Speed

COMFORTABLE LIMITED WARRANTY* PROTECTION



* Complete warranty details available from your local dealer/contractor or at www.daikincomfort.com. To receive the 12-Year Parts Limited Warranty, online registration must be completed within 60 days of installation. Online registration is not required in California or Québec. The duration of warranty coverages in Texas differs in some cases.

Standard Features

- » Compatible with the Daikin One+ and Daikin One touch smart thermostats and other Daikin communicating equipment
- » Auto configuration of the airflow and tonnage in communicating mode
- » All-aluminum evaporator coil
- » Provides constant CFM over a wide range of static pressure conditions independent of duct system
- » CFM indicator
- » Fault recall of six most recent faults
- » Provides adjustable low CFM for efficient fan-only operation
- » Improved humidity and comfort control
- » Built-in compatibility with multi-stage heat pump and cooling applications
- » AHRI certified; ETL listed

The Daikin brand DMVT Multi-Position, Variable-Speed Air Handler is part of our family of communicating units and optimized for use with the chlorine-free refrigerant, R-410A. This unit's ECM indoor blower motor allows for a soft start and stop, which offers a quiet, efficient operation and helps reduce the cold blast of air upon heating start-up.



Model	Nominal Capacity	Voltage	MCA	МОР		Dimension	s	Connec	Ship Weight	
Wiodei	Range (tons)	voitage			W"	D"	H"	Liquid"	Suction"	(lbs)
DMVT24BP1400	1½	208/230-1	4.9/4.9	15/15	171/2	21	45	3/8"	3/4"	129
DMVT30BP1400	2	208/230-1	4.9/4.9	15/15	171/2	21	531/2	3/8"	7/8"	129
DMVT36BP1400	21/2	208/230-1	6.5/6.5	15/15	171/2	21	49	3/8"	7/8"	129
DMVT36CP1400	3	208/230-1	6.5/6.5	15/15	21	21	45	3/8"	3/4"	153
DMVT42CP1400	31/2	208/230-1	6.5/6.5	15/15	21	21	531/2	3/8"	7/8"	153
DMVT48CP1400	4	208/230-1	6.5/6.5	15/15	21	21	531/2	3/8"	7/8"	153
DMVT48DP1400	4	208/230-1	8.6/8.6	15/15	241/2	21	49	3/8"	7/8"	155
DMVT60DP1400	5	208/230-1	8.6/8.6	15/15	241/2	21	531/2	3/8"	7/8"	167

The manufacturing entity reserves the right to discontinue, or change at any time, specifications or designs without notice or without incurring obligations.





12 YEAR PARIS LIMITED WARRANTY

* Complete warranty details available from your local dealer/contractor or at www.daikincomfort.com. To receive the 12-Year Parts Limited Warranty, online registration must be completed within 60 days of installation. Online registration is not required in California or Québec. The duration of warranty coverages in Texas differs in some cases.

AMST Air Handler Multi-Position, Multi-Speed

Standard Features

- » Maximum four low-voltage wires required for operation in communicating mode
- » Auto configuration of the airflow and tonnage in communicating mode
- » Factory-installed inverter-tuned thermal expansion valves
- » Direct Drive ECM indoor blower motor
- » All-aluminum evaporator coil
- » Provides constant CFM over a wide range of static pressure conditions independent of duct system
- » Provides adjustable low speed for efficient fan-only operation
- » CFM and diagnostic indicator with front-panel sight glass
- » Galvanized leather grain-embossed finish
- » Foil-faced insulation covers the entire blower case to reduce operating sound and cabinet condensation
- » Multi-position installation: upflow or downflow or horizontal
- » AHRI certified; ETL listed

The AMST Multi-Position, 9-Speed ECM air handler with internal TXV is optimized for single-stage AC and HP outdoor units up to 15.2 SEER2.



Model	Nominal Capacity	Voltage	MCA	МОР		Dimension:	s	Connect	tion Size	Ship Weight
Wouer	Range (tons)	Voltage	MGA	WO	W"	D"	H"	Liquid"	Suction"	(lbs)
AMST24BU1400**	11/2	208/230-1	5.8	15	171/2	21	45	3/8	3/4	112
AMST30BU1400**	2	208/230-1	5.6	15	171/2	21	531/2	3/8	3/4	129
AMST36BU1400**	21/2	208/230-1	5.6	15	171/2	21	49	3/8	3/4	129
AMST36CU1400**	3	208/230-1	7.1	15	21	21	45	3/8	3/4	153
AMST42CU1400**	31/2	208/230-1	5.9	15	21	21	531/2	3/8	3/4	153
AMST48CU1400**	4	208/230-1	7.1	15	21	21	531/2	3/8	7/8	153
AMST48DU1400**	4	208/230-1	8.6	15	241/2	21	49	3/8	7/8	155
AMST60DU1400**	5	208/230-1	8.6	15	241/2	21	531/2	3/8	7∕8	167



MBVCAir Handler

Modular Blower

COMFORTABLE LIMITED WARRANTY* PROTECTION



* Complete warranty details available from your local dealer/contractor or at www.daikincomfort.com. To receive the 12-Year Parts Limited Warranty, online registration must be completed within 60 days of installation. Online registration is not required in California or Québec. The duration of warranty coverages in Texas differs in some cases.

Standard Features

- » Compatible with the Daikin One+ and Daikin One touch smart thermostats and other Daikin communicating equipment
- » Variable-speed, ECM indoor blower motor
- » Provides constant CFM over a wide range of static pressure conditions independent of duct system
- » CFM indicator
- » Fault recall of six most recent faults
- » Built-in dehumidification feature
- » Blower section usable as an electric furnace
- » 21" deep cabinet for easier attic access
- » Control board includes a blower time-delay in the cooling mode
- » Foil-faced insulation lines the cabinet to help reduce operating sound and cabinet condensation
- » Horizontal or vertical configuration capabilities
- » AHRI Certified; ETL Listed

The Daikin brand MBVC modular blower are tailor made for exceptional energy efficiency. The MBVC's ECM indoor blower motor assemblies increase both installation and application flexibility. Can be matched with cased coils for upflow, downflow, and horizontal applications.



Model	Voltage-Phase	MCA	МОР		Dimensions	Ship Weight	
Wiodei	Vullaye-Filase	WICA	WOF	W"	D"	H"	(lbs)
MBVC1200AA-1	208/230-1	4.3	15	17½	21	26	67
MBVC1600AA-1	208/230-1	6.3	15	21	21	30	80
MBVC2000AA-1	208/230-1	5.8	15	241/2	21	30	86





12 YEAR PARTS LIMITED WARRANTY

* Complete warranty details available from your local dealer/contractor or at www.daikincomfort.com. To receive the 12-Year Parts Limited Warranty, online registration must be completed within 60 days of installation. Online registration is not required in California or Québec. The duration of warranty coverages in Texas differs in some cases.

AWST Air Handler Multi-Position, Variable-Speed

Standard Features

- » AWST Models: Equipped with a fully adjustable TXV
- » Installation Options Wall Mount
- » Direct-drive
- » Multi-speed motors allows air volume variation for heating/cooling
- » Sequence-controlled
- » Rust-resistant nickel chromium heating elements of 3/5/8 and 10 kW
- » Aluminum tubing coils on all models
- » Cabinet air leakage less than 2.0% at 1.0 inch H₂O when tested in accordance with ASHRAE standard 19

The Daikin brand AWST air handler is designed to be vertically wall- or stud-mounted. This unit is equipped with a fully adjustable TXV and direct-drive, multi-speed motor. The AWST is housed in a fully insulated, galvanized-steel cabinet. Supports 2023 DOE Energy Efficiency Standards.



Model	Nominal Capacity	Electric Heat	Voltage/	MCA	МОР	D	imensior	IS	Connec	tion Size	Ship Weight
Model	Range (tons)	(kW)	Phase	WICA	WIOI	W"	D"	H"	Liquid"	Suction"	(lbs)
AWST18SU1403 AA	11/2	3	208/230-1	17/18.9	20/20	203/16	161/8	36	3/8	5/8	84
AWST18SU1405 AA	1½	5	208/230-1	24.9/28	25/30	203/16	161/8	36	3/8	5/8	84
AWST18SU1408 AA	1½	8	208/230-1	36/41.3	40/45	20¾16	161/8	36	3/8	5/8	84
AWST24SU1405 AA	2	5	208/230-1	24.9/28	25/30	203/16	161/8	36	3/8	5/8	84
AWST24SU1408 AA	2	8	208/230-1	36/41.3	40/45	203/16	161/8	36	3/8	5/8	84
AWST24SU1410 AA	2	10	208/230-1	47.5/54	50/60	203/16	161/8	36	3/8	5/8	84
AWST30LU1405 AA	21/2	5	208/230-1	26/29.8	30/30	24	21	36	3/8	3/4	109
AWST30LU1408 AA	21/2	8	208/230-1	37.8/43	40/45	24	21	36	3/8	3/4	109
AWST30LU1410 AA	21/2	10	208/230-1	49/55.8	50/60	24	21	36	3/8	3/4	109
AWST36LU1405 AA	3	5	208/230-1	26/29.8	30/30	24	21	36	3/8	3/4	109
AWST36LU1408 AA	3	8	208/230-1	37.8/43	40/45	24	21	36	3/8	3/4	109
AWST36LU1410 AA	3	10	208/230-1	49/55.8	50/60	24	21	36	3/8	3/4	109



AWSF Air Handler

Wall-Mount

COMFORTABLE LIMITED WARRANTY* PROTECTION



* Complete warranty details available from your local dealer/contractor or at www.daikincomfort.com. To receive the 12-Year Parts Limited Warranty, online registration must be completed within 60 days of installation. Online registration is not required in California or Québec. The duration of warranty coverages in Texas differs in some cases.

Standard Features

- » AWSF Models: Equipped with a Check Flowrator
- » Direct-drive, multi-speed motors allows air volume variation for heating/cooling
- » Sequence-controlled, rust-resistant nickel chromium heating elements of 5, 8, and 10 kW
- » Aluminum tubing coils on all models
- » Cabinet air leakage less than 2.0% at 1.0 inch H₂O when tested in accordance with ASHRAE standard 193
- » Cabinet air leakage less than 1.4% at 0.5 inch H₂O when tested in accordance with ASHRAE standard 193
- » Factory-installed pull-type disconnect
- » Thermoplastic drain pan with bottom primary and secondary drain connections
- » Built-in filter rack (filter included)
- » Large chassis (2½- and 3-ton units) front return only
- » Small chassis (1½- and 2-ton units) front or bottom return
- » Wall-hanging bracket provided
- » AHRI Certified; ETL Listed

The Daikin brand AWSF Air Handlers are designed to be vertically wall or stud mounted. The AWSF is housed in a fully insulated, galvanized-steel cabinet.



Model	Nominal Capacity	Electric	Voltage-	MCA	МОР	Dimensions			Connec	tion Size	Ship
Model	Range (tons)	Heat (kW)	Phase	IVICA	WO	W"	D"	H"	Liquid"	Suction"	Weight (lbs)
AWSF18SU1605	11/2	5	208/230	24.9/28	25/30	20¾16	161/8	36	3/8	5/8	84
AWSF18SU1608	1½	8	208/230	36/41.3	40/45	203/16	161/8	36	3/8	5/8	84
AWSF24SU1605	2	5	208/230	24.9/28	25/30	203/16	161/8	36	3/8	5/8	84
AWSF24SU1608	2	8	208/230	36/41.3	40/45	20¾16	161/8	36	3/8	5/8	84
AWSF24SU1610	2	10	208/230	46.6/53	50/60	203/16	161/8	36	3/8	5/8	84
AWSF30LU1605	21/2	5	208/230	26/29.8	30/30	24	21	36	3/8	3/4	109
AWSF30LU1608	21/2	8	208/230	37.7/43	40/45	24	21	36	3/8	3/4	109
AWSF30LU1610	21/2	10	208/230	48/54.8	50/60	24	21	36	3/8	3/4	109
AWSF36LU1605	3	5	208/230	26/29.8	30/30	24	21	36	3/8	3/4	109
AWSF36LU1608	3	8	208/230	37.7/43	40/45	24	21	36	3/8	3/4	109
AWSF36LU1610	3	10	208/230	48/54.8	50/60	24	21	36	3/8	3/4	109

12 YEAR PARIS LIMITED WARRANTY

* Complete warranty details available from your local dealer/contractor or at www.daikincomfort.com. To receive the 12-Year Parts Limited Warranty, online registration must be completed within 60 days of installation. Online registration is not required in California or Québec. The duration of warranty coverages in Texas differs in some cases.

ACSF Air Handler Ceiling-Mount

Standard Features

- » All-Aluminum tube/aluminum fin coil
- » Direct-drive, resilient-mount, multi-speed motor
- » Sequence-controlled and rust-resistant nickel chromium heating elements
- » AHRI Certified; ETL Listed
- » Primary/secondary drain connection in a high-temperature plastic drain pan
- » Suitable for free-return installation (non-ducted return air)
- » Galvanized-steel construction
- » Factory-installed pull-type disconnect
- » Easy service access of 5, 6, 8 and 10 kW
- » High-efficiency evaporator coil
- » Quiet operation

The Daikin brand ACSF Electric Heat Air Handler is designed to be ceiling-mounted. This unit features a check flowrater and direct-drive, resilient-mount, multi-speed motor. The ACSF has galvanized-steel construction and quiet operation.



Model	Nominal Capacity	Electric	Voltage	MCA	MOP	Di	mensio	ns	Connect	tion Size	Ship Weight
Model	Range (tons)	Heat (kW)	(VAC)	IVICA	MUP	W"	D"	H"	Liquid	Suction	(lbs)
ACSF18MN1605AA	11/2	5	208/230	28.5/25	30/30	431/4	21	10	3/8	3/4	69
ACSF18MN1608AA	11/2	8	208/230	44/38.6	45/40	431/4	21	10	3/8	3/4	69
ACSF24LN1605AA	2	5	208/230	28.5/25	30/30	491/4	21	10	3/8	3/4	79
ACSF24LN1606AA	2	6	208/230	34/29.6	35/30	491/4	21	10	3/8	3/4	79
ACSF24LN1608AA	2	8	208/230	44/38.6	45/40	491/4	21	10	3/8	3/4	79
ACSF24LN1610AA	2	10	208/230	54.6/48.0	60/50	491/4	21	10	3/8	3/4	79
ACSF30LN1605AA	21/2	5	208/230	28.5/ 25	30/30	491/4	21	10	3/8	3/4	79
ACSF30LN1606AA	21/2	6	208/230	34/29.6	35/30	491/4	21	10	3/8	3/4	79
ACSF30LN1608AA	21/2	8	208/230	44/38.6	45/40	491/4	21	10	3/8	3/4	79
ACSF30LN1610AA	21/2	10	208/230	54.6/48	60/50	491/4	21	10	3/8	3/4	79



CAPEA / CAPE Cased Indoor Coil

COMFORTABLE LIMITED WARRANTY* PROTECTION



* Complete warranty details available from your local dealer/contractor or at www.daikincomfort.com. To receive the 12-Year Parts Limited Warranty, online registration must be completed within 60 days of installation. Online registration is not required in California or Québec. The duration of warranty coverages in Texas differs in some cases.

Standard Features

- » Compatible with Daikin One+ and Daikin One touch smart thermostats and other Daikin communicating equipment
- » Electronic Expansion Valve (EEV) models feature
 - Cooling and heat pump applications
 - Fault recall of six most recent faults
- » All-aluminum evaporator coil
 - 7mm evaporator coil tube size (CAPEA)
- » Galvanized, leather grain-embossed finish
- » Rust-resistant, high-temperature, thermoplastic drain pans feature a low water-retention design
- » Upflow/downflow configuration
- » 21" depth for easier attic access
- » Foil-faced insulation covers the internal casing to reduce cabinet condensation
- » Split-seam front for easy access (CAPE only)
- » DecaBDE-free UV-resistant drain pan
- » UV-resistant drain pan
- » AHRI certified; ETL listed

The Daikin brand All-aluminum CAPEA and CAPE Cased Upflow/Downflow Indoor Coils are made for the Daikin *Fit* system. This unit features aluminum tubing and corrugated aluminum fin coils and rustresistant, high-temperature, thermoplastic drain pans. The CAPEA and CAPE cabinets are is painted nickel gray.



CAPEA- Utilized by DX6VS & DZ6VS

Model		Dimensions		Nominal Capacity	Connect	tion Size	Ship Weight (lbs)
Model	W"	D"	H"	Range (tons)	Liquid"	Suction"	Ship Weight (ibs)
CAPEA1818B4	171/2	211/8	18	1½ - 2	3/8	3/4	43
CAPEA1818C4	21	211/8	18	1½ - 2	3∕8	3/4	45
CAPEA2422B4	171/2	211/8	22	2 - 21/2	3/8	3/4	48
CAPEA2422C4	21	211/8	22	2 - 21/2	3∕8	3/4	51
CAPEA3026B4	171/2	211/8	26	3	3/8	7/8	54
CAPEA3026C4	21	211/8	26	3	3/8	7/8	57
CAPEA3026D4	241/2	211/8	26	3	3/8	7/8	62

The manufacturing entity reserves the right to discontinue, or change at any time, specifications or designs without notice or without incurring obligations.

CAPE- Utilized by DX6VS only

Model		Dimensions		Nominal Capacity	Connect	tion Size	Ship Weight (lbs)
Model	W"	D"	H"	Range (tons)	Liquid"	Suction"	Ship Weight (ibs)
CAPE4860C4	21	211/8	30	31/2 - 4	3/8	7/8	71
CAPE4860D4	241/2	211/8	30	31/2 - 4	3/8	7/8	73
CAPE4961C4	21	211/8	30	4 - 5	3/8	7/8	78
CAPE4961D4	241/2	211/8	30	4 - 5	3/8	7/8	80







* Complete warranty details available from your local dealer/contractor or at www.daikincomfort.com. To receive the 12-Year Parts Limited Warranty, online registration must be completed within 60 days of installation. Online registration is not required in California or Québec. The duration of warranty coverages in Texas differs in some cases.

CAPT Cased Indoor Coil

Standard Features

- » Internal factory-installed thermal expansion valves (TXV) for cooling and heat pump applications
- » Rust-resistant, high-temperature, thermoplastic drain pans feature a low water-retention design
- » All-aluminum evaporator coil
- » Rifled aluminum tubing and corrugated aluminum fin coil
- » Galvanized, leather grain-embossed finish
- » 21" depth for easier attic access
- » Upflow/downflow configuration
- » Foil-faced insulation covers the internal casing to reduce cabinet condensation
- » High-quality post-paint cabinet
- » Split-seam front for easy access
- » AHRI certified; ETL listed

The Daikin brand All-aluminum CAPT Cased coils with TXV option are made for split system air conditioners and heat pumps. This unit features aluminum tubing and corrugated aluminum fin coils and rust-resistant, high-temperature, thermoplastic drain pans. The CAPT cabinet is painted nickel gray.



Model	C	abinet Dimensio	ns	Nominal Capacity	Connect	tion Size	Ship Weight
Model	W"	D"	H"	Range (tons)	Liquid"	Suction"	(lbs)
CAPT4961C4	21	21	30	3 - 5	3∕8	%	73
CAPT4961D4	241/2	21	30	3 - 5	3/8	%	76



CAPTA Cased Indoor Coil

COMFORTABLE LIMITED WARRANTY* PROTECTION



* Complete warranty details available from your local dealer/contractor or at www.daikincomfort.com. To receive the 12-Year Parts Limited Warranty, online registration must be completed within 60 days of installation. Online registration is not required in California or Québec. The duration of warranty coverages in Texas differs in some cases.

Standard Features

- » Internal factory-installed thermal expansion valves (TXV) for cooling and heat pump applications
- » Rust-resistant high-temperature thermoplastic drain pans feature a low water-retention design
- » All-aluminum evaporator coil
- » Check flowrater for cooling and heat pump applications
- » Rifled aluminum tubing and corrugated aluminum fin coil
- » Galvanized and leather grain-embossed finish
- » 21-inch depth for easier attic access
- » Upflow/downflow configuration
- » Foil-faced insulation covers the internal casing to reduce cabinet condensation
- » High-quality post-paint cabinet
- » AHRI certified; ETL listed

The Daikin brand All-aluminum CAPTA Cased Upflow/Downflow Cased coils with factory installed TXV are made for split system air conditioners and heat pumps. This unit features aluminum tubing, corrugated aluminum fin coils and rust-resistant, high temperature, thermoplastic drain pans. The CAPTA cabinet is painted nickel gray.



Model	C	abinet Dimension	18	Nominal Tons	Connect	tion Size	Ship Weight
Model	W"	D"	H"	Nominal Tons	Liquid"	Suction"	(lbs)
CAPTA1818A4	14	21	18	11/2	3/8	3/4	36
CAPTA1818B4	171/2	21	18	11/2	3/8	3/4	41
CAPTA2422A4	14	21	22	2	3/8	3/4	44
CAPTA2422B4	171/2	21	22	2	3∕8	3/4	48
CAPTA2422C4	21	21	22	2	3/8	3/4	53
CAPTA3022A4	14	21	22	21/2	3/8	3/4	44
CAPTA3022B4	171/2	21	22	21/2	3∕8	3/4	48
CAPTA3022C4	21	21	22	21/2	3∕8	3/4	53
CAPTA3026B4	171/2	21	26	21/2	3∕8	%	50
CAPTA3026C4	21	21	26	21/2	3/8	%	52
CAPTA3626B4	171/2	21	26	3	3/8	⅓ 8	54
CAPTA3626C4	21	21	26	3	3/8	%	57
CAPTA4230C4	21	21	30	31/2	3/8	%	63
CAPTA4230D4	241/2	21	30	23	3/8	%	66



* Complete warranty details available from your local dealer/contractor or at www.daikincomfort.com. To receive the 12-Year Parts Limited Warranty, online registration must be completed within 60 days of installation. Online registration is not required in California or Québec. The duration of warranty coverages in Texas differs in some cases.

CAPFA Cased Indoor Coil

Standard Features

- » Check flowrater for cooling and heat pump applications
- » All-aluminum evaporator coil
- » 7mm tubes designed with patented grooves to maximize heat transfer
- » Galvanized, leather grain-embossed finish
- » Rust-resistant, high-temperature, thermoplastic drain pans feature a low water-retention design
- » Upflow/downflow configuration
- » 21" depth for easier attic access
- » Foil-faced insulation covers the internal casing to reduce cabinet condensation
- » DecaBDE-free UV-resistant drain pan
- » UV-resistant drain pan
- » AHRI certified; ETL listed

The Daikin brand All-aluminum CAPFA Cased Upflow/Downflow Indoor Coils are made for split system air conditioners and heat pumps. This unit features aluminum tubing and corrugated aluminum fin coils and rustresistant, high-temperature, thermoplastic drain pans. The CAPFA cabinet is painted nickel gray.



Model		Dimensions		Nominal Capacity	Connec	tion Size	Ship Weight
Wodel	W"	D"	H"	Range (tons)	Liquid"	Suction"	(lbs)
CAPFA1818A6	14	21	18	1½	3/8	3/4	33
CAPFA1818B6	171/2	21	18	1½	3/8	3/4	38
CAPFA1818C6	21	21	18	1½	3/8	3/4	43
CAPFA2418A6	14	21	18	1½ - 2	3/8	3/4	33
CAPFA2418B6	171/2	21	18	1½ - 2	3/6	3/4	38
CAPFA2418C6	21	21	18	1½ - 2	3/8	3/4	43
CAPFA2422A6	14	21	18	2	3/8	3/4	41
CAPFA2422B6	171/2	21	22	2	3/8	3/4	45
CAPFA2422C6	21	21	22	2	3/8	3/4	50
CAPFA3022A6	14	21	22	2 - 21/2	3/8	3/4	41
CAPFA3022B6	171/2	21	22	2 - 21/2	3/8	3/4	45
CAPFA3022C6	21	21	22	2 - 21/2	3/8	3/4	50
CAPFA3022D6	241/2	21	22	2 - 21/2	3/8	3/4	52
CAPFA3626B6	171/2	21	26	2 - 3	3/8	7/6	47
CAPFA3626C6	21	21	26	2 - 3	3/8	7/4	49
CAPFA3626D6	241/2	21	26	2 - 3	3/8	7/8	56
CAPFA4226B6	171/2	21	26	3 - 31/2	3/6	7/6	51
CAPFA4226C6	21	21	26	3 - 31/2	3/8	7∕6	54
CAPFA4226D6	241/2	21	26	3 - 31/2	3/8	7∕4	59



CAPFCased Indoor Coil

COMFORTABLE LIMITED WARRANTY* PROTECTION



* Complete warranty details available from your local dealer/contractor or at www.daikincomfort.com. To receive the 12-Year Parts Limited Warranty, online registration must be completed within 60 days of installation. Online registration is not required in California or Québec. The duration of warranty coverages in Texas differs in some cases.

Standard Features

- » Check flowrater for cooling and heat pump applications
- » Rifled aluminum tubing and corrugated aluminum fin coil
- » All-aluminum evaporator coil
- » Galvanized, leather grain-embossed finish
- » Rust-resistant, high-temperature, thermoplastic drain pans feature a low water-retention design
- » Upflow/downflow configuration
- » 21" depth for easier attic access
- » Foil-faced insulation covers the internal casing to reduce cabinet condensation
- » Split-seam front for easy access
- » DecaBDE-free UV-resistant drain pan
- » UV-resistant drain pan
- » AHRI certified; ETL listed

The Daikin brand All-aluminum CAPF Cased Upflow/Downflow Indoor Coils are made for split system air conditioners and heat pumps. This unit features aluminum tubing and corrugated aluminum fin coils and rustresistant, high-temperature, thermoplastic drain pans. The CAPF cabinet is painted nickel gray.



Model		Dimensions		Nominal Capacity	Connect	tion Size	Ship Weight
Model	W"	D"	H"	Range (tons)	Liquid"	Suction"	(lbs)
CAPF3137B6	171/2	21	30	2½ - 3	3/8	3/4	53
CAPF3743C6	21	21	30	21/2 - 31/2	3/8	%	63
CAPF3743D6	241/2	21	30	2½ - 3½	3∕8	%	75
CAPF4860C6	21	21	30	3 - 5	3/8	7∕8	65
CAPF4860D6	241/2	21	30	3 - 5	3/8	%	68
CAPF4961C6	21	21	30	31/2 - 5	3/8	%	73
CAPF4961D6	241/2	21	30	31/2 - 5	3/8	7∕8	76



* Complete warranty details available from your local dealer/contractor or at www.daikincomfort.com. To receive the 12-Year Parts Limited Warranty, online registration must be completed within 60 days of installation. Online registration is not required in California or Québec. The duration of warranty coverages in Texas differs in some cases.

CAUFA <u>Uncased Ind</u>oor Coil

Standard Features

- » Check flowrater for cooling and heat pump applications
- » All-aluminum evaporator coil
- » Rifled aluminum tubing and corrugated aluminum fin coil
- » 21" depth for easier attic access
- » Upflow/downflow configuration
- » Rust-resistant, high-temperature, thermoplastic drain pans feature a low water-retention design
- » UV-resistant drain pan
- » AHRI certified; ETL listed

The Daikin brand All-aluminum CAUFA Uncased Upflow/Downflow Indoor Coils are made for split system air conditioners and heat pumps. This coil features aluminum tubing and corrugated aluminum fins and rust-resistant, high-temperature, thermoplastic drain pan.



Model		Dimensions		Nominal Capacity	Connec	tion Size	Ship Weight	
Wodel	W"	D"	H"	Range (tons)	Liquid"	Suction"	(lbs)	
CAUFA1714A6	121/2	20	111/4	11/2	3/8	3/6	16	
CAUFA1714B6	16	20	11	11/2	3/6	3/8	18	
CAUFA1818A6	121/2	20	143/4	11/2	3/6	3/4	18	
CAUFA1818B6	16	20	141/2	11/2	3/8	3/4	20	
CAUFA1818C6	19.5	20	141/4	11/2	3/6	3/4	26	
CAUFA2318A6	121/2	20	143/4	1½ - 2	3/6	3/4	18	
CAUFA2318B6	16	20	141/2	1½ - 2	3/8	3/8	20	
CAUFA2318C6	19.5	20	141/4	1½ - 2	3/8	3/6	26	
CAUFA2418A6	121/2	20	143/4	1½ - 2	3/8	3/4	18	
CAUFA2418B6	16	20	141/2	1½ - 2	3/8	3/4	20	
CAUFA2418C6	191/2	20	141/4	1½ - 2	3/8	3/4	26	
CAUFA2422A6	121/2	20	18	2	3/8	3/4	26	
CAUFA2422B6	16	20	173/4	2	3/6	3/4	28	
CAUFA2422C6	191/2	20	171/2	2	3/8	3/4	30	
CAUFA2922A6	121/2	20	171/2	21/2	3/8	3/4	26	
CAUFA2922B6	16	20	173/4	21/2	3/8	3/4	28	
CAUFA2922C6	191/2	20	171/2	21/2	3/8	3/4	30	
CAUFA3022A6	121/2	20	18	2 - 21/2	3/8	3/4	26	
CAUFA3022B6	16	20	173/4	2 - 21/2	3/8	3/4	28	
CAUFA3022C6	191/2	20	171/2	2 - 21/2	3/8	3/4	30	
CAUFA3022D6	23	20	171/4	2 - 21/2	3/8	3/4	32	
CAUFA3526B	16	20	21	2 - 3	3/8	7∕8	30	
CAUFA3526C	191/2	20	203/4	2 - 3	3/6	7∕8	31	
CAUFA3626B6	16	20	21	2 - 3	3/8	7∕8	30	
CAUFA3626C6	191/2	20	203/4	2 - 3	3/8	7∕8	31	
CAUFA3626D6	23	20	203/4	2 - 3	3/8	7∕8	35	
CAUFA4226B6	16	20	24¾	3 - 31/2	3/8	7∕8	28	
CAUFA4226C6	191/2	20	24	3 - 31/2	3/8	7/8	30	
CAUFA4226D6	23	20	235/8	3 - 31/2	3/8	7∕8	33	



CAUF Uncased Indoor Coil

COMFORTABLE LIMITED WARRANTY* PROTECTION



* Complete warranty details available from your local dealer/contractor or at www.daikincomfort.com. To receive the 12-Year Parts Limited Warranty, online registration must be completed within 60 days of installation. Online registration is not required in California or Québec. The duration of warranty coverages in Texas differs in some cases.

Standard Features

- » Check flowrater for cooling and heat pump applications
- » All-aluminum evaporator coil
- » Rifled aluminum tubing and corrugated aluminum fin coil
- » 21" depth for easier attic access
- » Upflow/downflow configuration
- » Rust-resistant, high-temperature, thermoplastic drain pans feature a low water-retention design
- » UV-resistant drain pan
- » AHRI certified; ETL listed

The Daikin brand All-aluminum CAUF Uncased Upflow/Downflow Indoor Coils are made for split system air conditioners and heat pumps. This coil features aluminum tubing and corrugated aluminum fins and rust-resistant, high-temperature, thermoplastic drain pan.



Model		Dimensions		Nominal Capacity	Connect	tion Size	Ship Weight
Widuei	W"	D"	H"	Range (tons)	Liquid"	Suction"	(lbs)
CAUF3137B6	161/2	20 ¹ / ₈	27	2½ - 3	3∕8	3/4	53
CAUF3743C6	20	201/8	28 ¹ / ₁₆	2½ - 3½	3∕8	7∕8	46
CAUF3743D6	23	20 ¹ / ₈	27 ³ / ₈	2½ - 3½	3∕8	%	43
CAUF4860C6	20	20 ¹ / ₈	28	3 - 5	3∕8	%	48
CAUF4860D6	23	20 ¹ / ₈	28	3 - 5	3∕8	%	39
CAUF4961C6	20	20 ¹ / ₈	28	3½ - 5	3∕8	%	54
CAUF4961D6	23	20 ¹ / ₈	27	3½ - 5	3∕8	%	59

12 YEAR PARIS LIMITED WARRANTY

* Complete warranty details available from your local dealer/contractor or at www.daikincomfort.com. To receive the 12-Year Parts Limited Warranty, online registration must be completed within 60 days of installation. Online registration is not required in California or Québec. The duration of warranty coverages in Texas differs in some cases.

CHPE Cased Indoor Coil

Standard Features

- » Electronic Expansion Valve (EEV) models feature
 - Compatibility with Daikin One+ and Daikin One touch smart thermostats and other Daikin communicating equipment
 - Cooling and heat pump applications
 - Fault recall of six most recent faults
- » All-aluminum evaporator coil
- » Galvanized, leather grain-embossed finish
- » Rust-resistant, high-temperature, thermoplastic drain pans feature a low water-retention design
- » Dedicated Horizontal configuration
- » 21" depth for easier attic access
- » Foil-faced insulation covers the internal casing to reduce cabinet condensation
- » UV-resistant drain pan
- » Split-seam front for easy access
- » AHRI certified; ETL listed

The Daikin brand All-aluminum CHPE Cased Horizontal "A" Coils are made for the Daikin *Fit* air conditioner system. Each coil is made of quality galvanized steel with a painted, leather grain-embossed finish. This cabinet is painted Architectural Gray.



CHPE - Utilized by DX6VS only

Model	C	abinet Dimensio	ns	Nominal Capacity	Connect	tion Size	Ship Weight
Model	W"	D"	H"	Range (tons)	Liquid"	Suction"	(lbs)
CHPE2430B4	21 ¹ / ₈	26	171/2	1½	3∕8	3/4	56
CHPE3636B4	21 ¹ / ₈	26	171/2	2 - 3	3/8	3/4	59
CHPE3642C4	21 ¹ / ₈	26	21	2 - 3	3∕8	3/4	62
CHPE3743C4	21 ¹ / ₈	26	21	3 - 4	3/8	7/8	68
CHPE3743D4	21 ¹ / ₈	26	241/2	3 - 31/2	3∕8	7∕8	72
CHPE4860D4	21 ¹ / ₈	26	241/2	4 - 5	3/8	7/8	79

The manufacturing entity reserves the right to discontinue, or change at any time, specifications or designs without notice or without incurring obligations.



DAIKIN ONE+ SMART THERMOSTAT



DAIKIN ONE TOUCH SMART THERMOSTAT



CHPFCased Indoor Coil

COMFORTABLE LIMITED WARRANTY* PROTECTION



* Complete warranty details available from your local dealer/contractor or at www.daikincomfort.com. To receive the 12-Year Parts Limited Warranty, online registration must be completed within 60 days of installation. Online registration is not required in California or Québec. The duration of warranty coverages in Texas differs in some cases.

Standard Features

- » Check flowrater for cooling and heat pump applications
- » All-aluminum evaporator coil
- » Rust-resistant, high-temperature, thermoplastic drain pans feature a low water-retention design
- » Galvanized, leather grain-embossed finish
- » Horizontal configuration
- » 21" depth for easier attic access
- » Foil-faced insulation covers the internal casing to reduce cabinet condensation
- » UV-resistant drain pan
- » Split-seam front for easy access
- » AHRI certified; ETL listed

The Daikin brand All-aluminum CHPF Cased Horizontal "A" Coils are made for split system air conditioners and heat pumps. Each coil is made of quality galvanized steel with a painted, leather grain-embossed finish. This cabinet is painted Architectural Gray.



Model	C	abinet Dimensio	ns	Nominal Capacity	Connect	ion Size	Ship Weight
Widuei	W"	D"	H"	Range (tons)	Liquid"	Suction"	(lbs)
CHPF1824A6	21 ¹ / ₈	26	14	1½ - 2	3∕8	3/4	36
CHPF2430B6	211/8	26	171/2	1½ - 2½	3/8	3/4	55
CHPF3636B6	211/8	26	171/2	1½ - 3	3/8	3/4	50
CHPF3642C6	211/8	26	21	2 - 31/2	3∕8	3/4	63
CHPF3743C6	211/8	26	21	2 - 31/2	3/8	%	63
CHPF4860D6	211/8	26	241/2	3 - 5	3/8	%	77

12 YEAR PARTS LIMITED WARRANTY

* Complete warranty details available from your local dealer/contractor or at www.daikincomfort.com. To receive the 12-Year Parts Limited Warranty, online registration must be completed within 60 days of installation. Online registration is not required in California or Québec. The duration of warranty coverages in Texas differs in some cases.

CHPT / CHPTA Cased Horizontal Indoor Coils

Standard Features

- » Check flowrater for cooling and heat pump applications
- » All-aluminum evaporator coil
- » Rifled aluminum tubing and corrugated aluminum fin coil
- » 21" depth for easier attic access
- » Upflow/downflow configuration
- » Rust-resistant, high-temperature, thermoplastic drain pans feature a low water-retention design
- » UV-resistant drain pan
- » AHRI certified; ETL listed

The Daikin brand All-aluminum CHPT/CHPTA Cased Horizontal "A" Coils with factory installed TXV are made for split system air conditioners and heat pumps. This unit features aluminum tubing, corrugated aluminum fin coils and rust-resistant, high temperature, thermoplastic drain pans. The CHPT/CHPTA cabinet is painted nickel gray.





Model		Dimensions		Nominal Capacity	Connect	tion Size	Ship Weight	
iviodei	W"	D"	H"	Range (tons)	Liquid"	Suction"	(lbs)	
CHPTA1822A4	22"	21"	14"	1½	3/8"	3/4"	48	
CHPTA1822B4	22"	21"	171/2"	1½	3/8"	3/4"	52	
CHPTA2426B4	26"	21"	171/2"	2	3/8"	7/8"	57	
CHPTA2426C4	26"	21"	21"	2	3/8"	7/8"	59	
CHPTA3026B4	26"	21"	171/2"	21/2	3/8"	7/8"	61	
CHPTA3026C4	26"	21"	21"	21/2	3/8"	7/8"	64	
CHPTA3630B4	30"	21"	171/2"	3	3/8"	7/8"	66	
CHPTA3630C4	30"	21"	21"	3	3/8"	7/8"	70	
CHPT4860D4**	26"	211/8"	241/2"	3½ - 5	3/8"	7/8"	81	

Note: For a properly matched system and piston sizing information, refer to Daikin piston kit chart of the corresponding Daikin outdoor unit.



CSCF

Horizontal Slab Indoor Coil

COMFORTABLE LIMITED WARRANTY* PROTECTION



* Complete warranty details available from your local dealer/contractor or at www.daikincomfort.com. To receive the 12-Year Parts Limited Warranty, online registration must be completed within 60 days of installation. Online registration is not required in California or Québec. The duration of warranty coverages in Texas differs in some cases.

Standard Features

- » Check flowrater for cooling and heat pump applications
- » All-aluminum evaporator coil
- » Rust-resistant, high-temperature, thermoplastic drain pan with secondary drain connection
- » Foil-faced insulation covers the internal casing to reduce cabinet condensation
- » Compact, versatile, right or left horizontal position
- » Copper sweat connections
- » UV-resistant drain pan
- » AHRI certified; ETL listed

The Daikin brand CSCF Horizontal Slab Evaporator Coils are made for split system air conditioners and heat pumps. This unit features a check flowrater expansion device and rustresistant, high-temperature, thermoplastic drain pan. Each coil's cabinet has a quality, galvanized-steel finish.



Model	C	Cabinet Dimension	s	Nominal Capacity	Connect	tion Size	Ship Weight
Model	W"	D"	H"	Range (tons)	Liquid"	Suction"	(lbs)
CSCF1824N6	251/2	12	25	1½ - 2	3/8	3/4	43
CSCF3036N6	33½	12	25	1½ - 2½	3∕8	%	53
CSCF3642N6	39½	12	25	2½ - 3½	3/8	⅓ 8	43
CSCF4860N6	39½	12	25	3 - 5	3∕8	%	60



DP3CH

Packaged Air Conditioner 13.4 SEER2

COMFORTABLE LIMITED WARRANTY* PROTECTION



* Complete warranty details available from your local dealer/contractor or at www.daikincomfort.com. To receive the 12-Year Parts Limited Warranty, online registration must be completed within 60 days of installation. The duration of warranty coverages in Texas differs in some cases.

Additional requirements for annual maintenance are required for the Unit Replacement Limited Warranty. Online registration and some of the additional requirements are not required in California or Québec.

Standard Features

- » Energy-efficient compressor with internal relief valve
- » Multi-Speed ECM indoor blower motor
- » Quiet horizontal discharge
- » All-aluminum evaporator coil
- » Copper tube / aluminum fin condenser coil
- » Totally enclosed, permanently lubricated condenser fan motor
- » Fully charged R-410A system
- » 5 kW to 20 kW electric heat kit available as a field-installed option
- » Heavy-gauge galvanized-steel cabinet with attractive Nickel Gray powder-paint finish
- » Compressor sound blanket
- » One foot print; 2 heights
- » Aluminum foil-facing internal insulation reinforced with fiberglass scrim
- » Meets cabinet air leakage requirements when tested in accordance with ASHRAE standard 193
- » Fully insulated blower compartment with convenient access panels
- » Louvered condenser coil protection
- » When properly anchored, meets the 2020 Florida Building Code unit integrity requirements for hurricane-type winds (Anchor bracket kits available.)
- » AHRI Certified; ETL listed

The DP3CH packaged home air conditioner is designed for horizontal installation. It comes with an energy-efficient scroll compressor that delivers dependable cooling for lower energy bills compared to lower SEER2 units. Plus, you will be happy to know that your Daikin system uses chlorine-free R-410A refrigerant. Our packaged air conditioner units are also furnished with a variable-speed ECM blower motor that offers silent system startup and shutdown with extremely efficient performance. The heavy-gauge galvanized steel enclosure with a powder-coat finish will shield your system from extreme weather. Supports 2023 DOE Energy Efficiency Standards



Model	Cooling	Capacity	SEER2/	Electric	Voltage-	MCA	MOP	Di	mensio	ns	dBs	Ship Weight
Model	BTU/h	CFM	EER2	Heat (kW)	Phase	IVICA	IVIOF	W"	D"	Н"	uDS	(lbs)
DP3CH2441*	24,000	875	13.4 / 10.6	5, 8, 10	208/230-1	14.5	20	66	34	22	76	324
DP3CH3041*	30,000	1,050	13.4 / 10.6	5, 8, 10,15	208/230-1	21.6	35	66	34	22	76	324
DP3CH3641*	36,000	1,200	13.4 / 10.6	5, 8, 10,15	208/230-1	24.4	35	66	34	22	78	387
DP3CH4241*	42,000	1,200	13.4 / 10.6	5, 8, 10,15, 20	208/230-1	29.2	45	66	34	22	78	387
DP3CH4841*	48,000	1,600	13.4 / 10.6	5, 8, 10,15, 20	208/230-1	31.7	50	66	34	24	80	387
DP3CH6041*	60,000	1,600	13.4 / 10.6	5, 8, 10,15, 20	208/230-1	35.4	50	66	34	24	80	412





* Complete warranty details available from your local dealer/contractor or at www.daikincomfort.com. To receive 6-Year Unit Replacement Limited Warranty and 12-Year Parts Limited Warranty, online registration must be completed within 60 days of installation. The duration of warranty coverages in Texas differs in some cases.

Additional requirements for annual maintenance are required for the Unit Replacement Limited Warranty. Online registration and some of the additional requirements are not required in California or Québec.

DP5HH

Packaged Heat Pumps Up to 15.2 SEER2

Standard Features

- » High-efficiency scroll compressor
- » Variable-speed ECM blower motor
- » Quiet horizontal discharge
- » All-aluminum evaporator coil
- » Copper tube/aluminum fin coil
- » Totally enclosed, permanently lubricated condenser fan motor
- » Fully charged system
- » Electric heat kit available as a field-installed option
- » AHRI Certified: ETL Listed
- » Heavy-gauge galvanized-steel cabinet
- » UV-resistant grey powder-paint finish
- » Compressor sound blanket
- » Aluminum foil-facing internal insulation reinforced with fiberglass scrim
- » Meets cabinet air leakage requirements when tested in accordance with ASHRAE standard 193
- » Attractive Nickel Gray powder-paint finish
- » Fully insulated blower compartment has convenient access panels
- » Louvered condenser coil protection
- » One footprint; three heights
- » When properly anchored, meets the 2020 Florida Building Code unit integrity requirements for hurricane-type winds (Anchor bracket kits available.)

The DP5HH packaged heat pump has a high-efficiency scroll compressor that provides optimal performance. Two-stage* heating and cooling, a variable-speed ECM blower motor, and an all-aluminum evaporator coil are only a few of the features that come stock with this 15.2 SEER2 heat pump system. The heavy-gauged galvanized-steel cabinet with nice-looking nickel gray powder-paint finish makes this unit very attractive. Supports 2023 DOE Energy Efficiency Standards.

*Model specific, please refer to product specifications for more information.





	No	minal Ratir	ıgs	EL CO	OFFDO/	N. 1.			Di	mensio	ns		01: 14: 14
Model	Cooling (BTU/h)	Heating (BTU/h)	Cooling (CFM)	Electric Heat (kW)	SEER2/ EER2	Voltage- Phase	MCA	MOP	W"	D"	Н"	dBs	Ship Weight (Ibs)
DP5HH2441**	24,000	24,000	875	5, 8, 10	15.0 / 11.4	208/230-1	21.3	30	66	34	30	76	324
DP5HH3041**	30,000	30,000	1,050	5, 8, 10,15	15.2 / 11.4	208/230-1	22.9	35	66	34	30	76	324
DP5HH3641**	36,000	36,000	1,200	5, 8, 10,15	15.2 / 11.4	208/230-1	23.2	35	66	34	35	78	385
DP5HH4241*	42,000	42,000	1,300	5, 8, 10,15, 20	15.2 /11.4	208/230-1	30.6	50	66	34	35	79	385
DP5HH4841**	48,000	48,000	1,600	5, 8, 10,15, 20	15.2 / 11.2	208/230-1	34.7	50	66	34	35	78	415
DP5HH6041**	60,000	60,000	1,700	5, 8, 10,15, 20	15.2 / 11.4	208/230-1	40.2	60	66	34	38.5	80	415



DP5HM

Packaged Heat Pump 15.2 SEER2 / 6.8 HSPF

COMFORTABLE LIMITED WARRANTY* PROTECTION





* Complete warranty details available from your local dealer/contractor or at www.daikincomfort.com. To receive 6-Year Unit Replacement Limited Warranty and 12-Year Parts Limited Warranty, online registration must be completed within 60 days of installation. The duration of warranty coverages in Texas differs in some cases.

Additional requirements for annual maintenance are required for the Unit Replacement Limited Warranty. Online registration and some of the additional requirements are not required in California or Québec.

Standard Features

- » Two-stage heating & cooling
- » Energy-efficient two-stage scroll compressor with internal relief valve
- » Multi-speed ECM indoor blower motor
- » Liquid-line filter drier
- » Convertible airflow: horizontal or downflow
- » Copper tube/aluminum fin condenser coils
- » Compressor sound blanket
- » Heavy-gauge galvanized-steel cabinet with attractive two-tone Architectural Gray powder-paint finish
- » Aluminum foil-facing internal insulation reinforced with fiberglass scrim
- » Fully insulated air-handling compartment with convenient access panels
- » Louvered condenser coil protection
- » All-aluminum evaporator coil on 2- to 4-ton units
- » Copper Tube/ Aluminum Fin Evaporator coil (5 Ton)
- » Totally enclosed, permanently lubricated condenser fan motor
- » Electric heat kit available as a field-installed option
- » Compressor grommets for vibration isolation
- » Convenient access panels
- » Compressor sound blanket
- » Bottom, 2" high base rails for easier handling
- » Louvered condenser coil protection
- » When properly anchored, meets the 2020 Florida Building Code unit integrity requirements for hurricane-type winds (Anchor bracket kits available.)
- » AHRI Certified; ETL Listed

The DP5HM packaged heat pump has an energy-efficient compressor that provides optimum performance. Two-stage* heating and cooling, a variable-speed ECM blower motor, and an aluminum evaporator coil are just a few features that come standard with this 15.2 SEER2 heat pump system. The fully insulated heavy-gauge, zinc-coated steel cabinet with UV-resistant grey powder-paint finish (Sandstone Beige for the 5-ton model) makes this unit very attractive. Supports 2023 DOE Energy Efficiency Standards.

* Model specific, please refer to product specifications for more information.





	No	Nominal Ratings		Floatsia	SEER2/ Voltage-				Di	mensio	ns		Ohin Wainka
Model	Cooling (BTU/h)	Heating (BTU/h)	Cooling (CFM)	Electric Heat (kW)	EER2	Phase	MCA	МОР	W"	D"	H"	dBs	Ship Weight (lbs)
DP5HM2441A*	24,000	24,000	850	5, 8,10	15.2 / 11.4	208 / 230-1	19.2	30	47	51	343/4	76	376
DP5HM3041A*	30,000	30,000	1050	5, 8,10,15	15.2 / 11.4	208 / 230-1	22	35	47	51	343/4	76	385
DP5HM3641A*	36,000	36,000	1200	5, 8,10,15	15.2 / 11.4	208 / 230-1	23.3	35	47	51	423/4	81	492
DP5HM4241A*	42,000	42,000	1300	5, 8,10,15, 20	15.2 / 11.4	208 / 230-1	33.1	50	47	51	423/4	80	492
DP5HM4841A*	48,000	48,000	1600	5, 8,10,15, 20	15.2 / 11.2	208 / 230-1	34.7	50	47	51	423/4	79	492
DP5HM6041A*	60,000	60,000	2000	5, 8,10,15, 20	15.2 / 11.2	208 / 230-1	39	60	73 3/8	47 5/8	431/2	80	688

12 YEAR PARIS LIMITED WARRANTY

* Complete warranty details available from your local dealer/contractor or at www.daikincomfort.com. To receive 12-Year Parts Limited Warranty, online registration must be completed within 60 days of installation. The duration of warranty coverage in Texas differs in some cases.

Additional requirements for annual maintenance are required for the Unit Replacement Limited Warranty. Online registration and some of the additional requirements are not required in California or Québec.

DP3HH

Packaged Heat Pump 13.4 SEER2 / 6.70 HSPF2

Standard Features

- » Energy-efficient compressor with internal relief valve
- » Multi-speed ECM indoor blower motor
- » Quiet horizontal discharge
- » Copper tube/corrosion-resistant fin
- » Totally enclosed, permanently lubricated condenser fan motor
- » Fully charged system
- » Electric heat kit available as a field-installed option
- » Compressor sound blanket
- » AHRI Certified: ETL listed
- » Heavy-gauge galvanized-steel cabinet with attractive Nickel Gray powder-paint finish
- » Aluminum foil-facing internal insulation reinforced with fiberglass scrim
- » Meets cabinet air leakage requirements when tested in accordance with ASHRAE standard 193
- » Fully insulated blower compartment has convenient access panels
- » Louvered condenser coil protection
- » One footprint; three heights
- » When properly anchored, meets the 2020 Florida Building Code unit integrity requirements for hurricane-type winds (Anchor bracket kits available.)

The Daikin brand DP3HH Energy-Efficient Packaged Heat Pump features energy-efficient cooling and heating performance in one self-contained unit. This unit is housed in a heavy-gauge, galvanized-steel cabinet protected by a high-quality, UV-resistant powder-paint finish. The DP3HH allows for ground-level or rooftop applications. Supports 2023 DOE Energy Efficiency Standards



	N	ominal Rati	ngs						Di	mensio	ns		
Model	Cooling (BTU/h)	Heating (BTU/h)	Cooling (CFM)	Electric Heat (kW)	SEER2 / EER	Voltage- Phase	MCA	МОР	W"	D"	H"	dBs	Ship Weight (lbs)
DP3HH2441*	24,000	24,000	875	5, 8, 10	13.4 / 10.6	208/230-1	20.8	30	66	34	30	76	324
DP3HH3041*	30,000	30,000	1,050	5, 8, 10,15	13.4 / 10.6	208/230-1	22.4	35	66	34	30	76	324
DP3HH3641*	36,000	36,000	1,200	5, 8, 10,15	13.4 / 10.6	208/230-1	26	40	66	34	35	78	387
DP3HH4241*	42,000	42,000	1,300	5, 8, 10,15, 20	13.4 / 10.6	208/230-1	26.1	40	66	34	35	78	387
DP3HH4841*	48,000	48,000	1,570	5, 8, 10,15, 20	13.4 / 10.6	208/230-1	31.7	50	66	34	35	80	387
DP3HH6041*	60,000	60,000	1,700	5, 8, 10,15, 20	13.4 / 10.6	208/230-1	39.8	60	66	34	38½	80	412



DP3HM

Packaged Heat Pump

COMFORTABLE LIMITED WARRANTY* PROTECTION



* Complete warranty details available from your local dealer/contractor or at www.daikincomfort.com. To receive the 12-Year Parts Limited Warranty, online registration must be completed within 60 days of installation Online registration not required in California or Québec. The duration of warranty coverages in Texas differs in some cases. The duration of warranty coverages in Texas differs in some cases.

Standard Features

- » Energy-efficient compressor with internal relief valve
- » Two-stage cooling on 5-ton units
- » All-aluminum evaporator coil
- » Multi-Speed ECM indoor blower motor
- » Liquid-line filter drier
- » Convertible airflow: horizontal or downflow
- » Copper tube/aluminum fin condenser coils
- » Totally enclosed, permanently lubricated condenser fan motor
- » Electric heat kit available as a field-installed option
- » Heavy-gauge galvanized-steel cabinet with attractive UV-resistant powder-paint finish
- » Fully insulated air-handling compartment with convenient access panels
- » Aluminum foil-facing internal insulation reinforced with fiberglass scrim
- » Compressor sound blanket
- » Louvered condenser coil protection
- » One footprint; two heights
- » AHRI Certified; ETL Listed
- » When properly anchored, meets the 2020 Florida Building Code unit integrity requirements for hurricane-type winds (Anchor bracket kits available.)

The DP3HM packaged heat pump has an energy-efficient compressor that provides optimum performance. single-stage heating and cooling, a multi-speed ECM blower motor, and an aluminum evaporator coil are just a few features that come standard with this 13.4 SEER2 heat pump system. The fully insulated heavy-gauge, zinc-coated steel cabinet with UV-resistant grey powder-paint finish makes this unit very attractive. Supports 2023 DOE Energy Efficiency Standards.



20
23
SEER2

	No	ominal Ratin	igs	Electric	SEER2/	Voltage-			Di	mensio	ns		Ship Weight
Model	Cooling (BTU/h)	Heating (BTU/h)	Cooling (CFM)	Heat (kW)	EER2	Phase	MCA	MOP	W"	D"	H"	dBs	(lbs)
DP3HM2441**	24,000	24,000	850	5, 8, 10	13.4 / 10.6	208/230-1	21.4	30	47	51	343/4	76	380
DP3HM3041**	30,000	30,000	1,050	5, 8, 10, 15	13.4 / 10.6	208/230-1	23	35	47	51	343/4	76	390
DP3HM3641**	36,000	36,000	1,200	5, 8, 10, 15	13.4 / 10.6	208/230-1	24.4	35	47	51	423/4	81	400
DP14HM4241**	48,000	48,000	1,300	5, 8, 10, 15	13.4 / 10.6	208/230-1	29.2	45	47	51	423/4	80	485
DP14HM4841**	60,000	60,000	1,600	5, 8, 10, 15, 20	13.4 / 10.6	208/230-1	31.9	50	47	51	423/4	79	495
DP14HM6041A*	60,000	60,000	1,850	5, 8, 10, 15, 20	13.4 / 10.6	208/230-1	37.5	60	73%	475/8	431/2	80	495

¹ Tons







* Complete warranty details available from your local dealer/contractor or at www.daikincomfort.com. To receive the Lifetime Heat Exchanger Limited Warranty (good for as long as you own your home), 6-Year Unit Replacement Limited Warranty and 12-Year Parts Limited Warranty, online registration must be completed within 60 days of installation. The duration of warranty coverages in Texas differs in some cases.

Additional requirements for annual maintenance are required for the Unit Replacement Limited Warranty. Online registration and some of the additional requirements are not required in California or Québec.

DP5GM

Packaged Gas & Electric Up to 15.2 SEER2 / 8.0 HSPF

Standard Features

- » Heavy-duty stainless-steel heat exchanger
- » High-efficiency two-stage scroll compressor with factory-installed sound blanket
- » Multi-speed ECM indoor blower motor
- » Copper tube/aluminum fin evaporator coil (5 Ton)
- » All-aluminum evaporator coil (2-4 Ton)
- » Two-stage gas valve; natural gas with easy conversion to propane
- » Power-assisted combustion
- » All blower operation and all safety circuits complete with self-diagnostics
- » Loss-of-charge protection and high-pressure switch
- » Direct-spark ignition system with microprocessorbased control for the entire ignition sequence
- » Can not be installed in California's South Coast Air Quality Management District (SCAQMD) and San Joaquin Valley Air Pollution Control District (SJVAPCD).
- » All models comply with California Low NOx standards.
- » AHRI Certified; ETL Listed
- » Fully insulated heavy-gauge, zinc-coated steel cabinet with UV-resistant grey powder-paint finish (Sandstone Beige for the 5-ton model)
- » Aluminum foil-facing internal insulation reinforced with fiberglass scrim
- » Louvered condenser coil protection
- » Compressor sound blanket
- » Compressor grommets for vibration isolation
- » Horizontal or downflow application
- » Convenient access panels
- » Bottom 2" high base rails for easier handling
- » When properly anchored, meets the 2020 Florida Building Code unit integrity requirements for hurricane-type winds (Anchor bracket kits available.)

The DP5GM gas/electric packaged unit has an energy-efficient compressor that provides optimum performance. Two-stage heating and cooling, a variable-speed ECM blower motor, and an aluminum evaporator coil are just a few features that come standard with this 15.2 SEER2 gas/electric packaged unit. The fully insulated heavy-gauge, zinc-coated steel cabinet with UV-resistant grey powder-paint finish (Sandstone Beige for the 5-ton model) makes this unit very attractive. Supports 2023 DOE Energy Efficiency Standards.





Model	No	minal Rati	ngs	SEER2/	Voltage-	MCA	МОР	Di	mensio	ns	DBs	Ship Weight
Model	Cooling ¹	Heating ²	Cooling ³	EER2	Phase	WICA	WOI	W"	D"	H"	סחס	(lbs)
DP5GM2406041A*	24,000	60,000	800	15.2 / 11.2	208/230-1	18.4	25	47	51	341/2	77	380
DP5GM3008041A*	30,000	80,000	950	14.6/ 11.2	208/230-1	22.0	35	47	51	341/2	76	407
DP5GM3608041A*	36,000	80,000	1,200	15.2 / 11.2	208/230-1	25.8	35	47	51	421/2	78	480
DP5GM4210041A*	42,000	100,000	1,250	14.7/ 11.2	208/230-1	33.1	50	47	51	421/2	79	505
DP5GM4810041A*	48,000	100,000	1,300	15.0/ 11.2	208/230-1	33.7	50	47	51	421/2	78	500
DP5GM6014041A*	60,000	140,000	2,000	15.2/ 11.2	208/230-1	43.3	70	73%	475/8	431/2	78	655

¹ BTU/h ² BTU/h ³ CFM



DP5UM

Packaged Gas & Electric Up to 15.2 SEER2 / 81% AFUE

COMFORTABLE LIMITED WARRANTY* PROTECTION







* Complete warranty details available from your local dealer/contractor or at www.daikincomfort.com. To receive the Lifetime Heat Exchanger Limited Warranty (good for as long as you own your home), 6-Year Unit Replacement Limited Warranty and 12-Year Parts Limited Warranty, online registration must be completed within 60 days of installation. The duration of warranty coverages in Texas differs in some cases.

Additional requirements for annual maintenance are required for the Unit Replacement Limited Warranty. Online registration and some of the additional requirements are not required in California or Québec.

Standard Features

- » Heavy-duty stainless-steel heat exchanger
- » High-efficiency two-stage scroll compressor with factory-installed sound blanket
- » Multi-speed ECM indoor blower motor
- » All-aluminum evaporator coil
- » TXV expansion device
- » Single-stage gas valve
- » Power-assisted combustion
- » All blower operation and all safety circuits complete with self-diagnostics
- » Loss-of-charge protection and high-pressure switch
- » Direct-spark ignition system with microprocessorbased control for the entire ignition sequence
- » All Ultra-Low NOx DP5UM models comply with the 14 ng/J emission limit specified in the South Coast Air Quality Management District (SCAQMD) Rule 1111 and San Joaquin Valley Air Pollution Control District (SJVAPCD) Rule 4905. Learn more at www.aqmd.gov and www.valleyair.org.
- » AHRI Certified
- » ETL Listed
- » Fully insulated heavy-gauge, zinc-coated steel cabinet with UV-resistant grey powder-paint finish
- » Aluminum foil-facing internal insulation reinforced with fiberglass scrim
- » Louvered condenser coil protection
- » Compressor sound blanket
- » Compressor grommets for vibration isolation
- » Horizontal or downflow application
- » Convenient access panels
- » Bottom 2" high base rails for easier handling
- » When properly anchored, meets the 2020 Florida Building Code unit integrity requirements for hurricane-type winds (Anchor bracket kits available.)

The DP5UM Ultra-Low NOx gas/electric packaged air conditioner unit has an energy-efficient compressor that provides optimum performance. One-stage heating and two-stage cooling, it comes with factory-installed compressor sound blanket that provides great noise dampening. Heavy-duty stainless-steel heat exchanger, all-aluminum evaporator coil, and multi-speed ECM blower motor are just a few features that come stock with this 15.2 SEER2 gas / electric HVAC unit. The fully insulated heavy-gauge, zinc-coated steel cabinet with UV-resistant grey powder-paint finish makes this unit very attractive. Supports 2023 DOE Energy Efficiency Standards.





Model		Nominal Ratings		SEER2/	Voltage-	MCA	МОР	Di	mensio	ns	dBs	Ship Weight
Model	Cooling ¹	Gas Heating ²	CFM	EER	Phase	IVICA	IVIUP	W"	D"	H"	uds	(lbs)
DP5UM3008041A*	30,000	80,000	950	14.6/ 11.2	208/230-1	22.0	35	47	51	341/2	76	407
DP5UM3608041A*	36,000	80,000	1180	15.2/ 11.2	208/230-1	25.8	35	47	51	421/2	78	500

 $^{^{1}}$ BTU/h 2 BTU/h



* Complete warranty details available from your local dealer/contractor or at www.daikincomfort.com. To receive the Lifetime Heat Exchanger Limited Warranty (good for as long as you own your home), 12-Year Parts Limited Warranty, online registration must be completed within 60 days of installation. The duration of warranty coverages in Texas differs in some cases.

Additional requirements for annual maintenance are required for the Unit Replacement Limited Warranty. Online registration and some of the additional requirements are not required in California or Québec.

DP3GM

Packaged Gas & Electric Up to 13.4 SEER2

Standard Features

- » Heavy-duty stainless-steel heat exchanger
- » Energy-efficient compressor
- » All-aluminum evaporator coil
- » Flowrater expansion device on 2- to 4-ton units
- » TXV expansion device on 5-ton units
- » Multi-speed ECM blower motor
- » Redundant gas valve with easy conversion to propane
- » Power-assisted combustion
- » Direct spark ignition system includes a microprocessor-based control for the entire ignition sequence, all blower operation, and all safety circuits complete with self-diagnostics
- » Can not be installed in California's South Coast Air Quality Management District (SCAQMD) and San Joaquin Valley Air Pollution Control District (SJVAPCD).
- » All models comply with California Low NOx standards.
- » AHRI Certified; ETL Listed
- » Fully insulated heavy-gauge, zinc-coated steel cabinet with UV-resistant powder-paint finish
- » Horizontal or downflow application
- » Aluminum foil-facing internal insulation reinforced with fiberglass scrim
- » Compressor sound blanket
- » Convenient access panels
- » One roof curb fits all units
- » One foot print: two heights

The DP3GM gas/electric packaged air conditioner offers energy-efficient cooling and heating performance in one self-contained unit. It comes with factory-installed compressor sound blanket that provides great noise dampening. Heavy-duty stainless-steel heat exchanger, all-aluminum evaporator coil, and multi-speed ECM blower motor are just a few features that come stock with this 13.4 SEER2 gas / electric HVAC unit. The fully insulated heavy-gauge, zinc-coated steel cabinet with UV-resistant grey powder-paint finish makes this unit very attractive. Supports 2023 DOE Energy Efficiency Standards.





- » Bottom, 2" high base rails for easier handling
- » One footprint; two heights
- » When properly anchored, meets the 2020 Florida Building Code unit integrity requirements for hurricane-type winds (Anchor bracket kits available.)

	No	minal Ratiı	ngs 💮 💮	SEER2/	Voltage-			Di	mensio	ns		Ship Weight
Model	Cooling (BTU/h)	Heating (BTU/h)	CFM	EER2	Phase	MCA	MOP	W"	D"	H"	DBs	(lbs)
DP3GM2404041	24,000	40,000	800	13.4 / 10.6	208/230-1	21.6	35	47	51	341/2	78	435
DP3GM2406041	24,000	60,000	800	13.4 / 10.6	208/230-1	21.6	35	47	51	341/2	78	439
DP3GM3004041	30,000	40,000	1,000	13.4 / 10.6	208/230-1	22.8	35	47	51	341/2	78	438
DP3GM3006041	30,000	60,000	1,000	13.4 / 10.6	208/230-1	22.8	35	47	51	341/2	78	442
DP3GM3604041	36,000	40,000	1,200	13.4 / 10.6	208/230-1	22.8	35	47	51	341/2	78	470
DP3GM3606041	36,000	60,000	1,200	13.4 / 10.6	208/230-1	22.8	35	47	51	341/2	78	475
DP3GM3608041	36,000	80,000	1,200	13.4 / 10.6	208/230-1	22.8	35	47	51	341/2	78	480
DP3GM4206041	42,000	60,000	1,300	13.4 / 10.6	208/230-1	29.2	45	47	51	341/2	78	515
DP3GM4208041	42,000	80,000	1,300	13.4 / 10.6	208/230-1	29.2	45	47	51	341/2	78	520
DP3GM4806041	48,000	60,000	1,525	13.4 / 10.6	208/230-1	32.3	50	47	51	421/2	79	540
DP3GM4808041	48,000	80,000	1,525	13.4 / 10.6	208/230-1	32.3	50	47	51	421/2	79	545
DP3GM4810041	48,000	100,000	1,525	13.4 / 10.6	208/230-1	32.3	50	47	51	421/2	79	550
DP3GM6108041	60,000	80,000	1,750	13.4 / 10.6	208/230-1	41.0	60	47	51	421/2	78	555
DP3GM6110041	60,000	100,000	1,750	13.4 / 10.6	208/230-1	41.0	60	47	51	421/2	78	560
DP3GM6112041	60,000	120,000	1,750	13.4 / 10.6	208/230-1	41.0	60	47	51	421/2	78	565



DP3UM

Packaged Gas & Electric Ultra-Low NO_X

Up to 13.4 SEER2 / 81% AFUE

COMFORTABLE LIMITED WARRANTY* PROTECTION





* Complete warranty details available from your local dealer/contractor or at www.daikincomfort.com. To receive the Lifetime Heat Exchanger Limited Warranty (good for as long as you own your home), 12-Year Parts Limited Warranty, online registration must be completed within 60 days of installation. The duration of warranty coverages in Texas differs in some cases.

Additional requirements for annual maintenance are required for the Unit Replacement Limited Warranty. Online registration and some of the additional requirements are not required in California or Québec.

Standard Features

- » Heavy-duty stainless-steel heat exchanger
- » Energy-efficient scroll compressor
- » Multi-Speed ECM indoor blower motor
- » Single-stage gas valve
- » All-aluminum evaporator coil
- » Flowrater expansion device on 2- to 4-ton units
- » TXV expansion device on 5-ton units
- » Power-assisted combustion
- » Direct spark ignition system includes a microprocessor-based control for the entire ignition sequence, all blower operation, and all safety circuits complete with self-diagnostics
- » All Ultra-Low NOx DP3UM models comply with the 14 ng/J emission limit specified in the South Coast Air Quality Management District (SCAQMD) Rule 1111 and San Joaquin Valley Air Pollution Control District (SJVAPCD) Rule 4905. Learn more at www.aqmd.gov and www.valleyair.org.
- » AHRI Certified
- » ETL Listed
- » Fully insulated heavy-gauge, zinc-coated steel cabinet with UV-resistant powder-paint finish
- » Horizontal or downflow application
- » Aluminum foil-facing internal insulation reinforced with fiberglass scrim
- » Compressor sound blanket
- » Convenient access panels
- » One roof curb fits all units
- » One foot print: two heights
- » Bottom, 2" high base rails for easier handling
- » One footprint; two heights
- » When properly anchored, meets the 2020 Florida Building Code unit integrity requirements for hurricane-type winds (Anchor bracket kits available.)

The DP3UM Ultra-Low NOx gas/electric packaged air conditioner offers energy-efficient cooling and heating performance in one self-contained unit. It comes with a factory-installed compressor sound blanket that provides great noise dampening. Heavy-duty stainless-steel heat exchanger, all-aluminum evaporator coil, and multi-speed ECM blower motor are just a few features that come stock with this 13.4 SEER2 gas / electric HVAC unit. The fully insulated heavy-gauge, zinc-coated steel cabinet with UV-resistant grey powder-paint finish makes this unit very attractive. Supports 2023 DOE Energy Efficiency Standards.





	N	lominal Ratings		SEER2 / Voltage-				Di	imensio	ns		Ship Weight
Model	Cooling (BTU/h)	Heating (BTU/h)	CFM	EER2	Phase	MCA	MOP	W"	D"	H"	dBs	(lbs)
DP3UM2404041	24,000	40,000	800	13.4 / 10.6	208/230-1	21.6	35	47	51	341/2	78	435
DP3UM3006041	30,000	60,000	1,000	13.4 / 10.6	208/230-1	22.8	35	47	51	341/2	78	442
DP3UM3606041	36,000	60,000	1,200	13.4 /10.6	208/230-1	22.8	35	47	51	341/2	78	520
DP3UM4208041	42,000	80,000	1,300	13.4 /10.6	208/230-1	29.2	45	47	51	421/2	78	545
DP3UM4808041	48,000	80,000	1,525	13.4 / 10.6	208/230-1	32.3	50	47	51	421/2	79	555
DP3LIM6108041	60,000	80 000	1 700	134/106	208/230-1	41	60	47	51	421/2	78	555







* Complete warranty details available from your local dealer/contractor or at www.daikincomfort.com. To receive the Lifetime Heat Exchanger Limited Warranty (good for as long as you own your home), 6-Year Unit Replacement Limited Warranty and 12-Year Parts Limited Warranty, online registration must be completed within 60 days of installation. The duration of warranty coverages in Texas differs in some cases.

Additional requirements for annual maintenance are required for the Unit Replacement Limited Warranty. Online registration and some of the additional requirements are not required in California or Québec.

Packaged Dual-Fuel 13.4 SEER2 / 80% AFUE

Standard Features

- » Combines cooling with heat pump and gas heating for optimal year-long performance
- » High-efficiency scroll compressor
- » Heavy-duty stainless-steel tubular heat exchanger
- » Multi-Speed ECM indoor blower motor
- » All-aluminum evaporator coil
- » Copper tube / aluminum fin coil
- » Two-stage gas valve; natural gas with easy conversion to propane with accessory kit
- » Power-assisted combustion
- » Loss-of-charge protection
- » Direct spark ignition system with a microprocessorbased control for the entire ignition sequence
- » All blower operation and all safety circuits complete with self-diagnostics
- » Can not be installed in California's South Coast Air Quality Management District (SCAQMD) and San Joaquin Valley Air Pollution Control District (SJVAPCD).
- » All models comply with California Low NOx standards.
- » AHRI Certified; ETL Listed
- » Fully insulated heavy-gauge, zinc-coated steel cabinet with UV-resistant powder-paint finish
- » Compressor sound blanket
- » Louvered metal panel condenser coil protection
- » Aluminum foil-facing internal insulation reinforced with fiberglass scrim
- » Horizontal or downflow application
- » Convenient access panels
- » One roof curb fits all units
- » Bottom, 2" high base rails for easy handling
- » All models fit a standard-size pick-up truck
- » When properly anchored, meets the 2020 Florida Building Code unit integrity requirements for hurricane-type winds (Anchor bracket kits available.)

The Daikin Brand DP3DM High-Efficiency Packaged Dual-Fuel unit provides indoor comfort and energy-efficient cooling with heat pump and gas heating for optimal year-long performance in one self-contained unit. It comes with a factory-installed compressor sound blanket that provides great noise dampening. Heavy-duty stainless-steel heat exchanger, all-aluminum evaporator coil, and multi-speed ECM blower motor are just a few features that come stock with this 13.4 SEER2 Dual-Fuel HVAC unit. The fully insulated heavy-gauge, zinc-coated steel cabinet with UV-resistant grey powder-paint finish makes this unit very attractive. Supports 2023 DOE Energy Efficiency Standards.





Model	Nominal	Capacitie	s (BTU/h)	SEER2/	Voltage-	MCA	МОР	Di	mensio	ns	DBs	Ship Weight
Wodel	Cooling	Heating	Gas Heat	EER2	Phase	WOA	WO	W"	D"	Н"	סחפ	(lbs)
DP3DM2406041	24,000	24,000	60,000	13.4 / 10.6	208-230/ 1/ 61	20.8	30	47	51	341/2	76	440
DP3DM3008041	30,000	30,000	80,000	13.4 / 10.6	208-230/ 1/ 61	22.7	35	47	51	341/2	76	440
DP3DM3608041	36,000	36,000	80,000	13.4 / 10.6	208-230/ 1/ 61	25.1	40	47	51	34½	76	460
DP3DM4210041	42,000	42,000	100,000	13.4 / 10.6	208-230/ 1/ 61	29.2	45	47	51	421/2	76	545
DP3DM4810041	48,000	48,000	100,000	13.4 / 10.6	208-230/ 1/ 61	31.7	50	47	51	421/2	76	545







SkyAir Heat Pumps and Air Conditioners SkyAir

Quick and easy installation for a broad range of applications

SkyAir is the ultimate ducted and duct free solution for light commercial and residential whole house applications. Ranging from 18,000 Btu/h to 48,000 Btu/h, these innovative systems provide energy efficiency, technological reliability and installation flexibility.

SkyAir systems key features and benefits include:

- DC fan motor improves efficiency compared to conventional AC motors.
- Aero spiral fan and grille minimizes turbulence and increases sound reduction.
- Reluctance brushless DC compressor increases efficiency compared to fixed-speed compressor technology.
- > Swing Compressor Model Friction and refrigerant leakage are minimized for greater energy savings.
- > Long piping lengths up to 230 ft. allow layout flexibility.
- Anti-corrosion treatment on the outdoor heat exchanger increases durability.
- Low-Ambient cooling operation down to 0°F (with optional Air Adjustment Grille(s))

Model	
Wall-Mounted Units (FAQ Type)	 » For rooms with no false ceiling nor free floor space » Energy efficiency up to SEER 17.6 and 0 8.6 » Wide angle louvers distribute comfortable airflow with Auto-swing function » Quiet operation as low as 37 dB(A) (on L fan setting)
DC Duct Concealed (FBQ Type)	 » Medium external static pressure (ESP) capabilities offer up to 0.8 "W.G. » DC fan motor provides improved efficiency » Three user selected fan speeds available plus fan "Auto" logic » Built-in condensate pump » Bottom access for easy service » Low profile design at less than 12" high
Round Flow Sensing Cassette (FCQ Type)	 » 18 configurable airflow patterns ensure ideal air distribution » 360° airflow and three room sensors enables optimized occupant comfort and efficiency » Lower air velocities provide better airflow distribution » Optional self-cleaning filter panel to automatically clean filters on a set schedule. » Condensate pump provided as standard
Ceiling Suspended (FHQ Type)	 » Slim height at less than 8" » Auto-swing capability with 100° airflow pattern distributes comfortable airflow » Innovative stream fan technology keeps sound pressure levels low » Lateral servicing space allows installation in corners, narrow spaces, walls, and ceilings
Multi-positional Air Handling Unit (FTQ Type)	 » Up flow, downflow, horizontal left or horizontal right configurations for the indoor unit » Designed for zero clearance on three sides and only 24" clearance on the front for service. » 100% heating capacity at -4°F (-20C) on systems up to 3 tons, without electrical heat » Field-installed electric heater options available from 3kW to 19 kW (electric heater connection kit part no.

Sky4ir

- » Energy-Intelligent technology with variable-speed compressors for small offices, shops, retail, stores, restaurants, banks, or technical cooling
- » Provides reliable and high quality comfort with a smart use of energy and flexible installation and operation
- » Can provide total comfort over space heating and cooling needs

FTQ TAVJUD/A

Wide range of simple and/or intelligent controllers to choose from











BRC1H71W

BRC7E83 BRC7E818

RZR_TBVJUA (Cooling Only) RZQ_TBVJUA (Heat Pump)

AZAI6WSCDKA DTST-ONE-ADA-A



Available in Heat Pump Available in Cooling Only

							AZAL	6WSPDKC
		Sizes ava	ailable (rat	ted Coolin	g kBTU/h)		, , , , ,	01101 5110
Indoor Unit name	18	24	30	36	42	48	Matching Outdoor	Units
FAQ_TAVJU	:	:					RZR_TBVJUA (Cooling Only) RZQ_TBVJUA (Heat Pump)	0
FBQ TBVJU	•	•			•		RZR_TBVJUA (Cooling Only) RZQ_TBVJUA (Heat Pump)	0
154_15400								
FCQ_AAVJU	•	•	•				RZR_TBVJUA (Cooling Only) RZQ_TBVJUA (Heat Pump)	9
FHQ_PVJU FHQ_MVJU*		•		*	*		RZR_TAVJU(A) (Cooling Only) RZO_TAVJU(A) (Heat Pump)	



FAQ_TAVJU RZR_TBVJUA / RZQ_TBVJUA Wall-Mounted Unit

COMFORTABLE LIMITED WARRANTY* PROTECTION



* Complete warranty details available from your local dealer/contractor or at www.daikincomfort.com. Warranty registration not required to receive the 10-Year Parts Limited Warranty for residential or commercial installations. The duration of warranty coverages in Texas differs in some cases.

Sleek in design with comfort control features.

Standard Features

- » Energy efficiency up to SEER 17.6 and HSPF 8.4
- » Wide angle louvers distribute comfortable airflow
- » Auto-swing function ensures efficient air distribution
- » Front panel can be removed for easy cleaning
- » Quiet operation as low as 37 dB(A)
- » Optional wireless controller
- » Optional wired controller
- » Optional condensate pump





FAQ_TAVJU



BRC1E73



AZAI6WSCDKA

BRC7E818







BRC1H71W

AZAI6WSPDKC



RZR TBVJUA RZQ_TBVJUA

FAQ_TAVJU RZR_TBVJUA / RZQ_TBVJUA Wall-Mounted Unit

	Indoor Ur	it	FAQ18TA	VVJU UL	FAQ24TAVJU					
Model	Outdoor Unit (Coo	ling Only)	RZR18TB	RZR24T	RZR24TBVJUA					
	Outdoor Unit (He	at Pump)	RZQ18TB	VJUA	RZQ24TBVJUA					
Cooling Capacity*, Outs	side Temp 95°FDB		18,00	0	24,	000				
Heating Capacity*, Outs		Btu/h	20,00	0	27,1	000				
Heating Capacity*, Outs	side Temp 17°FDB		13,80	0	20,1					
COP Rated*			3.0		2.					
EER 2 (rated)			11.9		10	.2				
SEER 2 (rated)			16.9		17					
HSPF 2 (rated)			7.6		7.	8				
	Liquid			Ø 3/8	(Ø 9.5)					
Piping Connections	Gas	in. (mm)		Ø 5/8 (Ø 15.8)					
	Drain			Ø 1/2	(Ø 13)					
Max. Interunit Piping L	ength	ft. (m)		164	(50)					
Max. Interunit Height [Difference	11. (111)		98.4	(30)					
Chargeless		lbs. (kg)		15 ((4.5)					
Amount of Additional (Charge of Refrigerant	lbs./ft. (kg/m)	0.036 (0.0536)							
Operating Range – Coo		°F DB (°C DB)	23° - 122°F (-5 - 50°C)							
	tional Air Adjustment Grille	°F DB (°C DB)		<u> </u>	17.7° - 50°C)					
Operating Range – Hea		°F WB (°C WB)			20 - 15.5°C)					
	Indoor Unit		FAQ18TA	WJU U	FAQ18	TAVJU				
Airflow Rate	Н	cfm (m³/min)	500 (14.2) 635 (18)							
All llow nate	M	CIIII (IIIº/IIIIII)	400 (11	.3)	470 (13.3)					
Fan Type				Cross f	low fan					
Air Direction Control				N	/A					
Air Filter				Washable)						
Dimensions (H × W × D) i	:- ()	11-3/8 x 41-3/8 x 9-1/4							
Dimensions (H × VV × L	J)	in. (mm)	(290 x 1050 x 238)							
Weight		lbs. (kg)		31	(14)					
Sound Pressure Level (H / L)	dB(A)	43 / 3	7	47 / 41					
	Outdoor Unit		RZQ18TAVJUA / R	ZR18TAVJUA	RZQ24TAVJUA	RZR24TAVJUA				
Compressor	Motor Output	W		1,9	300					
D. ()	Туре	·		R-410A						
Refrigerant Charge		lbs. (kg)		6.4	(2.9)					
	5 15			2,682 (76)						
Airflow Rate	!!	-	39 x 37 x 12-5/8 (990 x 940 x 320)							
Airflow Rate Dimensions (H × W × D		in. (mm)			40 x 320)					
		in. (mm)		(990 x 9	40 x 320) (78)					

^{*} Capacities are net, including a deduction for cooling (an addition for heating) for indoor fan motor heat.

Outdoor Unit Optional Accessories								
KPW5G112	Air Adjustment Grille (RZR18, 24; RZQ18, 24)							
KEHJ5A160E	Drain Pan Heater (RZQ18, 24)							
KPS00344	Snow Visor (RZR18, 24; RZQ18, 24)							
VRVQA-SH-SF	Snow Hood Kit (RZR18, 24; RZQ18, 24)							



FBQ_TBVJU RZR_TBVJUA / RZQ_TBVJUA DC Duct Concealed

COMFORTABLE LIMITED WARRANTY* PROTECTION



* Complete warranty details available from your local dealer/contractor or at www.daikincomfort.com. Warranty registration not required to receive the 10-Year Parts Limited Warranty for residential or commercial installations. The duration of warranty coverages in Texas differs in some cases.

Sleek in design with comfort control features.

Premium Comfort Features

- » Medium external static pressure (ESP) capabilities offer up to 0.8 "W.G.
- » DC fan motor provides excellent efficiency
- » Three user selected fan speeds available plus fan "Auto" logic
- » Built-in condensate pump and drain pan inspection port
- » Bottom access for easy service
- » Low profile design at less than 10" high
- » Optional wired controller
- » Connect to Daikin Zoning Kit (Optional)



- » Increases the flexibility of the SkyAir systems in both residential and commercial applications by adding a Zoning Box to an indoor unit fan coil
- » Allows several separate ducts to supply air to different individually-controlled zones.
- » The DZK BACnet™ Interface will work with any BACnet/IP compatible Building Management System



Wired* Thermostat



Wireless* Thermostat



Wireless Lite* Thermostat *for DZK Kit



RZR_TBVJUA RZQ_TBVJUA











AZAI6WSCDKA

BRC1E73



DTST-ONE-ADA-A



BRC4C82 BRC082A43



BRC1H71W



AZAI6WSPDKC

FBQ_TBVJU RZR_TBVJUA / RZQ_TBVJUA DC Duct Concealed

	Indoor Unit		FBQ18TB	VJU _	FBQ24TB	VJU	FBQ30T	ГВУЈИ	FBQ36	TBVJU	FBQ42T	BVJU	FBQ48	BTBVJU	
Model	Outdoor Unit (Coolin	a Only)	RZR18TBV	JUA	RZR24TBV	JUA	RZR30TI	BVJUA	RZR36T	BVJUA	RZR42TE	BVJUA	RZR48	TBVJUA	
		Outdoor Unit (Heat Pump)			RZQ24TBV	RZQ30TI	BVJUA	RZQ36T		RZQ42TE	BVJUA	RZQ48	TBVJUA		
Cooling Capacity	*, Outside Temp 95°FDB		17,700		23,400		284	100	350	000	4000	00	46	6500	
	*, Outside Temp 47°FDB	Btu/h	20,600		27,400		348	300	400	000	4700	00	54	4000	
Heating Capacity	*, Outside Temp 17°FDB		14,000		19,000		240	100	280	000	3240	00	38	3000	
COP Rated			2.9		3.1		3.4	4	3.	.3	3.7	7	3	3.1	
EER2 (rated)			12.5		10.5		12.	.2	11	.7	19.	3	3	8.3	
SEER2 (rated)			15.5		15.4		16.	.5	16	i.9	15.	6	1	5.3	
HSPF2 (rated)			8.5		9.3		8.9	9	8.	.8	9.5	5	(9.3	
	Liquid							Ø 3/8	(Ø 9.5)						
Piping Connec-	Gas	in.						Ø 5/8 (Ø 15.8)						
tions	Drain	- (mm)						Ø 1 (Ø	0 25.4)						
Max. Interunit Pig	oing Length			164	1 (50)					230	(70)				
Max. Interunit He	eight Difference	ft. (m)						98.4	(30)						
Chargeless	0								(4.5)						
	TOI TO C.	lb/ft													
Amount of Additi	onal Charge of Refrigerant	(kg/m)	0.036 (0.0535)												
Operating Range	- Cooling	°F DB (°C DB)	23° – 122°F (-5 – 50°C)												
Cooling range wit	th Optional Air Adjustment Grille	°F DB (°C DB)	0° - 122°F (-17.7° - 50°C)												
Operating Range	- Heating*	°F WB (°C WB)	-4° - 60°F (-20 - 15.5°C)												
	Indoor Unit		FBQ18TB	VJU	FBQ24PB		FBQ30T		FBQ36		FBQ42T	BVJU	FBQ48	BTBVJU	
External Static Pr	essure	In. Wg (Pa)		Standard 0.40 <0.80-0.20> (100 <200-50>)***											
	Н	cfm	635 (18)	742 (21)	1094	(31)	1130	(32)	1377	(39)	137	77 (39)	
Airflow Rate	M	(m³/min)	565 (16)	635 (18)	847 (847 (24)		(27)	1130	(32)	113	30 (32)	
	L	(,	512 (14.	5)	565 (16)	795 (2	22.5)	795 (22.5)	918 (26)	918	8 (26)	
Fan	Туре		Sirocco Fan												
Air Direction Con	trol							N	/A						
Air Filter								N	/A						
Dimensions (H × ¹	$W \times D$)	in. (mm)		-11/16 × 39-3/8 (245 × 1,000	1/2				9-13/16 x 55-1/8 x 31-1/2 (245 x 1400 x 800)						
Weight		lbs. (kg)	77 (35)		82 (37)			101	(46)			104	(47)		
Sound Pressure L	evel (HH / H / L)	dB(A)	38/35/3	2	39/35/2	2	43/38	8/36	44/4	0/36		48/4	/44/39		
	Outdoor Unit		RZR18TBV RZQ18TBV		RZR24TBV RZQ24TBV		RZR30TE RZQ30TI		RZR36TI RZQ36T		RZR42TB RZQ42TE			TBVJUA / TBVJUA	
Compressor	Motor Output	W		1,9	900					3,5	500				
Refrigerant	Туре							R-4	10A						
Charge Ibs. (kg)					(2.9)					(3.6)					
	Airflow Rate H			2682 (76)					3,741 (106)						
Airflow Rate	Н			39 x 37 x 12-5/8 (990 x 940 x 320)					52-15/16 x 35-7/16 x 12-5/8 (1345 x 900 x 320)						
Airflow Rate Dimensions (H×)		in. (mm)	39 x 37 x	12-5/8	(990 x 940 x 32	(0)			52-15/16 x 3	35-7/16 x 12	2-5/8 (1345 x	900 x 320))		
		in. (mm) lbs. (kg)	39 x 37 x		(990 x 940 x 32 2 (78)	(0)			52-15/16 x 3		2-5/8 (1345 x (102)	900 x 320)		

^{*} Capacities are net, including a deduction for cooling (an addition for heating) for indoor fan motor heat.

Outdoor Unit Optional Accessories								
KPW5G112	Air Adjustment Grille (RZR18, 24; RZQ18, 24)							
KPW5F80 x 2	Air Adjustment Grille (RZR30, 36, 42, 48; RZQ30, 36, 42, 48)							
KEHJ5A160E	Drain Pan Heater (RZQ18, 24, 30, 36, 42, 48)							
KPS00344	Snow Visor (RZR18, 24, 30, 36, 42, 48; RZQ18, 24, 30, 36, 42, 48)							
VRVQA-SH-SF	Snow Hood Kit (RZR18, 24; RZQ18, 24)							
VRVQA-SH-DF	Snow Hood Kit (RZR30, 36, 42, 48; RZQ30, 36, 42, 48)							

	a MERV 13 filter, adaptor frame and easy to I can be installed on the following models only:
Kit Model	Indoor Unit
DFBS39A13	FBQ18-24TBVJU
DFBS55A13	FBQ30-48TBVJU



FCQ_AAVJU RZR_TBVJUA / RZQ_TBVJUA Round Flow Sensing Cassette

COMFORTABLE LIMITED WARRANTY* PROTECTION



* Complete warranty details available from your local dealer/contractor or at www.daikincomfort.com. Warranty registration not required to receive the 10-Year Parts Limited Warranty for residential or commercial installations. The duration of warranty coverages in Texas differs in some cases.

Customizable comfort ideal for open plan applications.

Premium Comfort Features

- » 18 configurable airflow patterns ensure ideal air distribution for maximized comfort and savings
- » 360° airflow and three room sensors enables optimized occupant comfort and efficiency
- » Lower air velocities provide better airflow distribution
- » Optional self-cleaning filter panel to automatically clean filters on a set schedule.
- » Condensate pump provided as standard
- » Outside air integration possible





FCQ_AAVJU







AZAI6WSCDKA E

BRC1E73

DTST-ONE-ADA-A





BRC1H71W

AZAI6WSPDKC





Self-Cleaning Air Filter Panel

FCQ_AAVJU RZR_TBVJUA / RZQ_TBVJUA Round Flow Sensing Cassette

	Indoo	r Unit	FCQ18AA	ULV	FCQ24	AAVJU	FCQ30AAVJ	U	FCQ36AAV	JU	FCQ42/	ULVAA	FCQ48	AAVJU	
Model	Outdoor Unit (Cooling Only)	RZR18TBVJUA RZR24TBVJUA				RZR30TBVJI	JA	RZR36TBVJ	UA	RZR42T	BVJUA	RZR481	RZR48TBVJUA	
	Outdoor Unit	(Heat Pump)	RZQ18TB\	VJUA	RZQ24	ГВУЈИА	RZQ30TBVJI	JA	RZQ36TBVJ	UA	RZQ42T	BVJUA	RZQ481	ГВУЈИА	
Cooling Capacity*, Outs			18,000)	24	,000	30000		36000		420	100	48	000	
Heating Capacity*, Out	side Temp 47°FDB	Btu/h	20000)	27	000	34000		40000		470	100	54	000	
Heating Capacity*, Out	side Temp 17°FDB	1	12,300)	18	,000	22,800		26,200		31,2	200	34,	,800	
COP Rated			4.3		3	3.8	4.5		4.3		4.	0	3	3.5	
EER2 (rated)			13		1	12	13		12.1		10	.3	8	3.2	
SEER2 (rated)			18.5		1	8.6	21		20		18	.9	1	18	
HSPF2 (rated)			9.2		Ç	3.1	10.1		10		10	.2	10	0.3	
	Liquid						0	3/8 ((Ø 9.5)						
Piping Connections	Gas	in.							Ø 15.8)						
	Drain	(mm)							1 25.4)						
Max. Interunit								- ((
Piping Length					164 (50)						230 (70)				
		ft. (m)							(00)						
Max. Interunit Height D	ifference							98.4	(30)						
Chargeless		lbs. (kg)						15 (4	4.5)						
Amount of Additional C Refrigerant	harge of	lb/ft (kg/m)					0.	036 (0	0.0535)						
Operating Range - Cool	ing	°F DB (°C DB)	23° – 122°F (-5 – 50° C)												
Cooling range with Opti Adjustment Grille		°F DB (°C DB)		0° - 122°F (-17.7° - 50°C)											
Operating Range - Heat	ing*	°F WB (°C WB)	-4° – 60°F (-20 – 15.5° C)												
	Indoor Unit	1 115 (0 115)	FCQ18AA	VJU	FCQ24	AAVJU	FCQ30AAVJ		FCQ36AAV.	JU	FCQ42/	AAVJU	FCQ48	AAVJU	
	Н		742 (21	.0)	777	(22.0)	1059 (30)		1165 (33.0)	1218 ((34.5)	1218	(34.5)	
Airflow Rate	M	cfm	618 (17.5) 618 (17.5) 918 (26.0) 918 (26.0) 971 (27.5) 971 (27.												
	L	(m³/min)	477 (13	.5)	477	(13.5)	882 (25.0)		671 (19.0)		742 (21.0)	742	(21.0)	
Fan Type			Turbo Fan												
Air Direction Control			N/A												
Air Filter								N/	/A						
Dimensions (H × W × D)	in. (mm)	9-11/16 x 3	33-1/16	x 33-1/16 (24	6 x 840 x 840)			11-11/32 x 33	3-1/16	x 33-1/16 (2	288 x 840 x 8	340)		
Weight	,	lbs. (kg)			51 (28.5)						58(26)				
Sound Pressure Level (H / M / L)		dB(A)		38/32/28	42/37/32 47 / 38 / 32			47 / 40 / 35							
	Outdoor Unit		RZR18TBV			BVJUA/	RZR30TBVJU				RZR42TE			BVJUA/	
	Motor		RZQ18TB\	AULV	KZQ24	TBVJUA	RZQ30TBVJ	JA	RZQ36TBVJ	UA	RZQ42T	RAJUA	KZU48	TBVJUA	
Compressor	Output	W			1,900		3,500								
Refrigerant	Тур							R-41	10A						
ŭ	Charge	lbs. (kg)			6.4 (2.9)						7.9 (3.6)				
Airflow Rate	Н	cfm (m³/min)			2682 (76)						,741 (106)				
Dimensions (H \times W \times D)	in. (mm)	39 x	37 x 12	2-5/8 (990 x 94	0 x 320)			52-15/16 x 35			345 x 900 x 3	320)		
Weight		lbs. (kg)			172 (78)						225 (102)				
		I	1			1	1 1					I	1	1	

^{*} Capacities are net, including a deduction for cooling (an addition for heating) for indoor fan motor heat.

Option	FCQ18-48AAVJU
Self-Cleaning Filter Panel	BYCQ54EEGFU
Standard Sensing Decoration Panel	BYCQ54EEFU

Outdoor Unit Optional Accessories								
KPW5G112	Air Adjustment Grille (RZR18, 24; RZQ18, 24)							
KPW5F80 x 2	Air Adjustment Grille (RZR30, 36, 42, 48; RZQ30, 36, 42, 48)							
KEHJ5A160E	Drain Pan Heater (RZQ18, 24, 30, 36, 42, 48)							
KPS00344	Snow Visor (RZR18, 24, 30, 36, 42, 48; RZQ18, 24, 30, 36, 42, 48)							
VRVQA-SH-SF	Snow Hood Kit (RZR18, 24; RZQ18, 24)							
VRVQA-SH-DF	Snow Hood Kit (RZR30, 36, 42, 48; RZQ30, 36, 42, 48)							



FHQ_PVJU / FHQ_MVJU RZR_TAVJUA / RZQ_TAVJUA Ceiling Suspended

COMFORTABLE LIMITED WARRANTY* PROTECTION



* Complete warranty details available from your local dealer/contractor or at www.daikincomfort.com. Warranty registration not required to receive the 10-Year Parts Limited Warranty for residential or commercial installations. The duration of warranty coverages in Texas differs in some cases.

A slim solution for open or structured ceilings.

Premium Comfort Features

- » Slim in height at less than 8"
- » Auto-swing capability with 100° airflow pattern distributes comfortable airflow
- » Innovative stream fan technology keeps sound pressure levels low
- » Lateral servicing space allows installation in corners, narrow spaces, walls, and ceilings
- » Flat panel design makes cleaning simple
- » Concealed piping
- » Optional wired controller
- » Optional condensate pump







FHQ_PVJU FHQ_MVJU







BRC1H71W









BRC7E83

FHQ_PVJU / FHQ_MVJU RZR_TAVJUA / RZQ_TAVJUA Ceiling Suspended

Model	Outdoor Unit	or Unit (Cooling Only) it (Heat Pump)	FHQ18 RZR18T RZQ18T	AVJUA	FHQ24 RZR241 RZQ241		FHQ30 RZR30T RZQ30T	AVJUA		MVJU AVJUA AVJUA	FHQ42 RZR42T RZQ42T	AVJUA	
		,,,,,,,,,,,,,,,,,,,,,,,,,,,,,,,,,,,,,,,	Cooling Heating* Cooling Heating* Cooling Heating*							Heating*		Heating*	
Capacity Rated		Btu/h	18,000	20,000	24,000	27,000	30,000	34,000	36,000	40,000	40,500	40,000	
COP Rated*			3.		3	.5	3.			.8	2		
EER Rated			12		11		10			.5	8		
SEER			16		16			6		4	1		
HSPF*			9.	.1	9	.3	8.		8	.2	8	2	
Piping	Liquid	in.					Ø 3/8						
Connections	Gas Drain	(mm)					Ø 5/8 (Ø 3/4 (
Max. Interunit Piping Length					164	(50)				230	(70)		
1 0 0	Height Difference	ft. (m)					98.4	(30)					
Chargeless							15 ((4.5)					
Amount of Addi Refrigerant	itional Charge of	lb/ft (kg/m)					0.036 (0.0535)					
Operating Rang	e - Cooling	°F DB (°C DB)					23° – 115°F	(-5 - 50°C)					
Cooling range v Air Adjustment		°F DB (°C DB)					0° - 122°F (-	17.7° - 50°C)					
Operating Rang	e - Heating*	°F WB (°C WB)					-4° - 60°F (-	20 - 15.5°C)					
	Indoor Unit		FHQ18	PVJU	FHQ24	IPVJU	FHQ30	PVJU	FHQ36	MVJU	FHQ42	MVJU	
	Н	cfm	790 (22.4)	790 (22.4) 790 (22.4)				830	(23.5)	850 (24.1)		
Airflow Rate	M	(m³/min)	N/		N		N/					/Α	
	L	, ,	670	(19)	670	(19)	670	(/	670	(19)	700 (19.8)	
Fan	T	уре					Siroco						
Air Direction Co	ntrol			N/A									
Air Filter							N	/A					
Dimensions		in.					7-11/16 x 62	-5/8 x 26-3/4					
$(H \times W \times D)$		(mm)					(195 x 15						
Weight		lbs. (kg)					90 ((41)					
Sound Pressure (H / L)	Level	dB(A)			45	/ 41			46	/ 41	47 /	42	
	Outdoor Uni	t	RZR18TAVJUA / RZR24TAVJUA / RZR30TAVJUA / RZ018TAVJUA RZ024TAVJUA RZ030TAVJUA						RZR36T/ RZQ361		RZR42T/ RZQ42T		
Compressor	Motor Output	W	1,900 3,500										
Refrigerant		уре	R-410A										
Tierrigerant	Charge	lbs. (kg)	6.4 (2.9) 7.9 (3.6)										
Airflow Rate	Н	cfm (m³/min)		2682	, ,					(106)			
Dimensions (H	$\times W \times D$)	in. (mm)	39	x 37 x 12-5/8		(0)		52-15/16		2-5/8 (1345 x 9	00 x 320)		
Weight		lbs. (kg)		172	(78)				225	(102)			
Sound Pressure Level	Н	dB(A)	58	61*	58	61*	57	59*	57	59*	57	59*	

 $[\]ensuremath{^{*}}\xspace$ Applicable to heat pump models only, refer to installation manual for more details.

Outdoor Unit Optional Accessories								
KPW5G112	Air Adjustment Grille (RZR18, 24; RZQ18, 24)							
KPW5F80 x 2	Air Adjustment Grille (RZR30, 36, 42; RZQ30, 36, 42)							
KEHJ5A160E	Drain Pan Heater (RZQ18, 24, 30, 36, 42)							
KPS00344	Snow Visor (RZR18, 24, 30, 36, 42; RZQ18, 24, 30, 36, 42)							
VRVQA-SH-SF	Snow Hood Kit (RZR18, 24; RZQ18, 24)							
VRVQA-SH-DF	Snow Hood Kit (RZR30, 36, 42; RZQ30, 36, 42)							



FTQ_TAVJUD/A RZR_TBVJUA / RZQ_TBVJUA

Multi-Position Air Handling Unit

COMFORTABLE LIMITED WARRANTY* PROTECTION



* Complete warranty details available from your local dealer/contractor or at www.daikincomfort.com. Warranty registration not required to receive the 10-Year Parts Limited Warranty for residential or commercial installations. The duration of warranty coverages in Texas differs in some cases.

An intelligent alternative to traditional unitary systems.

Standard Features

- » Upflow downflow, horizontal left or horizontal right configurations for the indoor unit
- » Designed for zero clearance on three sides and only 24" clearance on the front for service.
- » 100% heating capacity at -4°F on systems up to 3 tons, without electrical heat
- » Field-installed electric heater options available from 3 kW to 19 kW
- » Factory installed disconnect switch





RZR_TBVJUA RZQ_TBVJUA



FTQ_TAVJU



AZAIOVVSCDN

BRC1E73



BRC1H71W







AZAI6WSPDKC

FTQ_TAVJUD/A RZR_TBVJUA / RZQ_TBVJUA Multi-Position Air Handling Unit

	Indoor	Unit	FTQ18TAVJUD	FTQ24TAVJUD	FTQ30TAVJUD	FTQ36TAVJUD	FTQ42TAVJUD	FTQ48TAVJUD						
Model	Indoor (Without Factory	Unit Disconnect)	FTQ18TAVJUA	FTQ24TAVJUA	FTQ30TAVJUA	FTQ36TAVJUA	FTQ42TAVJUA	FTQ48TAVJUA						
Model	Outdoor Unit (C		RZR18TBVJUA	RZR24TBVJUA	RZR30TBVJU	RZR36TBVJUA	RZR42TBVJUA	RZR48TBVJUA						
	Outdoor Unit (RZQ18TBVJUA	RZQ24TBVJUA	RZQ30TBVJU		RZQ42TBVJUA	RZQ48TBVJUA						
Cooling Capacity*,	Outside Temp 95°FDB		17,200	23,400	29,500	35,000	40,500	47,000						
	Outside Temp 47°FDB	Btu/h	20.000	27.000	34,000	40.000	47,000	54,000						
	Outside Temp 17°FDB	1	13,600	19,400	24,000	28,500	33,000	36,800						
COP (rated)			3.0	3.3	3.5	3.3	3.5	3.3						
EER2 (rated)			11.7	9.9	11.9	11.2	10.6	9.1						
SEER2 (rated)			15.6											
HSPF2 (rated)			8.1 8.7 9.1 8.8 9.2 8.8											
Piping	Liquid		Ø 3/8 (Ø 9.5)											
Connections	Gas	in. (mm)		Ø 5/8 (Ø 15.8)										
	Drain			Ø 3/4 (Ø 19.1)										
Max. Interunit Pipi	ing Length		164	(50)			0 (70)							
Max. Interunit Hei	ight Difference	ft. (m)			9	8.4 (30)								
Chargeless						5 (4.5)								
FTQ Additional Ch	arget	lbs	0	.1		0.71	1	.05						
Amount of Addition	nal Charge	lb/ft (kg/m)	0.036 (0.0536)											
Operating Range -	· Coolina	°F DB (°C DB)			23° – 12	2°F (-5 – 50° C)								
Cooling range with Air Adjustment Gr	h Optional	°F DB (°C DB)				(-17.7° - 50°C)								
Operating Range -		°F WB (°C WB)		-4° – 60°F (-20 – 15.5° C)										
3 3	- U		FTQ18TAVJUD /	FTQ18TAVJUD / FTQ24TAVJUD / FTQ30TAVJUD / FTQ36TAVJUD / FTQ42TAVJUD / FTQ										
	Indoor Unit		FTQ18TAVJUA	FTQ24TAVJUA	FTQ30TAVJUA	FTQ36TAVJUA	FTQ42TAVJUA	FTQ48TAVJUA						
External Static Pre		ln. wg				.1"-0.9"								
	Н	cfm	600 (17.0)	800 (22.7)	1000 (28.3)	1050 (29.7)	1400 (39.6)	1520 (43.1)						
Airflow Rate	M	(m³/min)	510 (14.4)	680 (19.3)	850 (24.1)	900 (25.5)	1190 (32.7)	1290 (36.5)						
	L L	, ,	420 (11.9)	560 (15.9)	700 (19.8)	750 (21.2)	980 (27.8)	1060 (30)						
Fan	Туре)			Sirocco	FC Centrifugal								
Air Direction Cont	rol					N/A								
Air Filter Dimensions (H × V	M D)			45 475 047	1140 445 500\	N/A	T 50.4 01 01.7	1057 500 500)						
Weight	V × U)	in. (mm) lbs. (kg)		45 X 17.5 X Z1 (115 (52.2)	1143 x 445 x 533)	140 (63.5)		1357 x 533 x 533) 1 (68)						
Sound Pressure Le	2/0			1				1						
(H/M/L)	5461	dB(A)	53 / 50 / 47	45 / 41 / 38	52 / 48 / 44	52 / 48 / 44	54 / 50 / 46	54 / 50 / 46						
Outdoor Unit														
	Outdoor Unit		RZR18TBVJUA / RZQ18TBVJU	RZR24TBVJUA / RZQ24TBVJUA	RZR30TBVJUA RZQ30TBVJU		RZR42TBVJUA / RZQ42TBVJUA	RZR48TBVJUA / RZQ48TBVJUA						
Compressor		W	RZQ18TBVJU	RZR24TBVJUA / RZQ24TBVJUA	RZR30TBVJUA RZQ30TBVJUA	RZQ36TBVJUA	RZQ42TBVJUA	RZR48TBVJUA / RZQ48TBVJUA						
Compressor	Motor Output		RZQ18TBVJU	RZQ24TBVJUA	RZQ30TBVJUA	RZQ36TBVJUA								
Compressor Refrigerant	Motor Output		RZQ18TBVJU 1,	RZQ24TBVJUA 300	RZQ30TBVJUA	RZQ36TBVJUA 3 R-410A	RZQ42TBVJUA ,500							
	Motor Output	lbs. (kg)	RZQ18TBVJU 1,9	RZQ24TBVJUA	RZQ30TBVJUA	RZQ36TBVJUA 3 R-410A 7.9	RZQ42TBVJUA							
Refrigerant	Motor Output Type Charge H	lbs. (kg)	RZQ18TBVJU 1,9 6.4 2,68	RZO24TBVJUA 900 (2.9)	RZQ30TBVJUA	RZQ36TBVJUA 3-410A 7.9 3,74	RZQ42TBVJUA ,500 3 (3.6) 11 (106)	RZQ48TBVJUA						
Refrigerant Airflow Rate Dimensions (H × V	Motor Output Type Charge H	lbs. (kg) cfm (m³/min) in. (mm)	1,4 6.4 2,68 39 x 37 x 12-5/8	(2.9) 2 (76) (990 x 940 x 320)	RZQ30TBVJUA	RZ036TBVJUA 3 3-410A 7.9 52-15/16 x 35-7/16 x	RZQ42TBVJUA ,500 3 (3.6) 1.1 (106) 12-5/8 (1345 x 900 x 32)	RZQ48TBVJUA						
Refrigerant Airflow Rate	Motor Output Type Charge H	lbs. (kg) cfm (m³/min)	1,4 6.4 2,68 39 x 37 x 12-5/8	RZO24TBVJUA 2000 (2.9) 2 (76)	RZQ30TBVJUA	RZ036TBVJUA 3 3-410A 7.9 52-15/16 x 35-7/16 x	RZQ42TBVJUA ,500 3 (3.6) 11 (106)	RZQ48TBVJUA						

 $[\]hbox{* Capacities are net, including a deduction for cooling (an addition for heating) for indoor fan motor heat.}\\$

Electric Heater Options													
Model Name	3kW	5kW	6kW	8kW	10kW	15kW*	19kW*						
FTQ18TAVJUD(A)		•	•	•	•								
FTQ24TAVJUD(A)													
FTQ30TAVJUD(A)													
FTQ36TAVJUD(A)													
FTQ42TAVJUD(A)													
FTQ48TAVJUD(A)		•	•	•		•	•						

* Two-stage heater control

All combinations of indoor unit capacity & heater capacity may be configured as either Auxiliary Heat or Heat Pump Lockout Heat. Refer to the installation manual for more details.

Outdoor Unit O	Outdoor Unit Optional Accessories										
KPW5G112	Air Adjustment Grille (RZR18, 24; RZQ18, 24)										
KPW5F80 x 2	Air Adjustment Grille (RZR30, 36, 42, 48; RZQ30, 36, 42, 48)										
KEHJ5A160E	Drain Pan Heater (RZQ18, 24, 30, 36, 42, 48)										
KPS00344	Snow Visor (RZR18, 24, 30, 36, 42, 48; RZQ18, 24, 30, 36, 42, 48)										
VRVQA-SH-SF	Snow Hood Kit (RZR18, 24; RZQ18, 24)										
VRVOA-SH-DF	Snow Hood Kit (B7R30, 36, 42, 48; B7030, 36, 42, 48)										







Light CommercialCommercial Comfort



Commercial comfort. No compromise.

Get curb appeal, energy efficient performance and outstanding product limited warranties*.

Get on the ground floor with one of the world's largest HVAC manufacturers and start growing your business. Daikin commercial splits and packaged units offer ease of installation, efficient operation and outstanding product limited warranty* coverage. Whether you need a straight cooling unit, heat pump or gas/electric, you'll find cogent features such as 5mm condensing coils, outstanding heat pump features and our most durable tubular heat exchanger. When you want the best, don't compromise. Demand Daikin!

*Complete warranty details available from your local distributor or manufacturer's representative or at www.daikincomfort.com.

Light Commercial Product Overview

				DX14 series 3-5 ton
	Air Conditioner	Standard Efficiency	TO THE REAL PROPERTY.	DX14 series 7½ and 10 ton
			WIN.	DZ14 series 3-5 ton
Light	Heat Pump	Standard Efficiency	STREET, STREET	DZ14 series 7½ and 10 ton
Commercial Split	Air Handler	Standard Efficiency	A.*	DAX series Multi-position
		High Efficiency		DRG series 3-6 ton
	Gas/Electric			DRG series 7½-12½ ton
	Gas/Electric			DFG series 3-6 ton
		Standard Efficiency		DFG series 7½-12½ ton
				DFG series 15-25 ton
		High Efficience		DRC series 3-6 ton
Light Commercial		High Efficiency		DRC series 7½-12½ ton
Packaged	Air Conditioner			DFC series 3-6 ton
		Standard Efficiency		DFC series 7½-12½ ton
				DFC series 15-25 ton
		High Efficiency		DRH series 3-6 ton
	Heat Pump	Standard Efficiency		DFH series 3-5 ton
		Standard Efficiency		DFH series 7½-10 ton



DFC - Standard-Efficiency Air Conditioner Direct-Drive3 to 5 Tons



*Complete warranty details available from your local dealer/contractor or manufacturer's representative or at www.daikincomfort.com.

The Daikin DFC Commercial Packaged Air Conditioners feature high-efficiency scroll compressors, and easy access for servicing. These units are housed in a heavy-gauge, galvanized-steel cabinet with UV-resistant powder-paint finish.



- » R-410A chlorine-free refrigerant
- » Direct-Drive supply fan
- » Copper tube/aluminum fin coils and Micro Channel condensers
- » 24-volt Electromechanical controls package
- » Easy accessibility using our tool-less filter access
- » Screw on style pressure switches for ease of replacement
- » Convertible airflow orientation to serve downflow or horizontal applications
- » AHRI Certified; ETL Listed
- » Built to be a direct replacement for most rooftop units without the need of a curb adapter

Model	Nominal (Capacities¹	EER/SEER	EER2/SEER2	Voltage-	Electric	D	imensio	ns	Sound Level	Ship Weight
Model	Cooling	CFM	LLIVOLLII	LLIIZ/OLLIIZ	Phase	Heat (kW)	W"	D"	H"	dB(A)	(lbs)
DFC0361D000001S	35,000	1,160	NA	11/13.4	208/230-1	5,10,15	73%	475/8	39 %	73	554
DFC0363D000001S	35,000	1,160	11.5/14	11/13.4	208/230-3	5,10,15	73%	475/8	39 1/8	73	552
DFC0364D000001S	35,000	1,160	11.5/14	11/13.4	460-3	5,10,15	73%	475/8	39 1/8	73	560
DFC0367D000001S	35,000	1,160	11.5/14	11/13.4	575-3	5,10,15	73%	475/8	39 1/8	73	560
DFC0481D000001S	47,000	1,570	NA	11/13.4	208/230-1	5,10,15,20	73%	48 5/16	39 1/8	78.4	577
DFC0483D000001S	47,000	1,570	11.5/14	11/13.4	208/230-3	5,10,15,20	73%	48 5/16	39 1/8	78.4	572
DFC0484D000001S	47,000	1,570	11.5/14	11/13.4	460-3	5,10,15,20	73%	475/8	39 1/8	78.4	576
DFC0487D000001S	47,000	1,570	11.5/14	11/13.4	575-3	5,10,15,20	733/8	475/8	39 1/8	78.4	576
DFC0601D000001S	59,000	1,820	NA	11/13.4	208/230-1	5,10,15,20	74	48 5/16	39 1/8	78.3	582
DFC0603D000001S	59,000	1,820	11.5/14	11/13.4	208/230-3	5,10,15,20	74	48 5/16	39 1/8	78.3	578
DFC0604D000001S	59,000	1,820	11.5/14	11/13.4	460-3	5,10,15,20	74	48 5/16	39 1/8	78.3	582
DFC0607D000001S	59,000	1,820	11.5/14	11/13.4	575-3	5,10,15,20	74	48 5/16	39 1/8	78.3	582

¹ BTU/h | Daikin North America LLC reserves the right to discontinue or change at any time specifications or designs without notice or without incurring obligations.



DFC - Standard-Efficiency Air Conditioner Direct-Drive6 Tons



The Daikin DFC Commercial Packaged Air Conditioners feature high-efficiency scroll compressors, two-stage cooling, and easy access for servicing. These units are housed in a heavy-gauge, galvanized-steel cabinet with UV-resistant powder-paint finish.

- » R-410A chlorine-free refrigerant
- » Two-stage scroll compressor for partial load applications
- » Direct-Drive supply fan
- » Screw on style pressure switches for ease of replacement
- » Copper tube/aluminum fin coils and Micro Channel condensers
- » 24-volt Electromechanical controls package
- » Easy accessibility using our tool-less filter access
- » Convertible airflow orientation to serve downflow or horizontal applications
- » AHRI Certified; ETL Listed
- » Built to be a direct replacement for most rooftop units without the need of a curb adapter

Model	Nominal Capacities ¹		EER/IEER	Voltage-	Electric		Dimension	S	Sound Level	Ship Weight
Wiodei	Cooling	CFM	EEN/IEEN	Phase	Heat (kW)	W"	D"	H"	dB(A)	(lbs)
DFC0723D000001S	69,000	2,100	11.2/15.5	208/230-3	5,10,15,20,30	74	48 5/16	431/2	81	724
DFC0724D000001S	69,000	2,100	11.2/15.5	460-3	5,10,15,20,30	74	48 5/16	431/2	81	724
DFC0727D000001S	69,000	2,100	11.2/15.5	575-3	5,10,15,20,30	74	48 5/16	431/2	81	724
DFC0723W000001F	69,000	2,100	11.2/15.5	208/230-3	5,10,15,20,30	74	48 5/16	431/2	81	724
DFC0724W000001F	69,000	2,100	11.2/15.5	460-3	5,10,15,20,30	74	48 5/16	431/2	81	724
DFC0727W000001F	69,000	2,100	11.2/15.5	575-3	5,10,15,20,30	74	48 5/16	431/2	81	724

¹ BTU/h | Daikin North America LLC reserves the right to discontinue or change at any time specifications or designs without notice or without incurring obligations.



DFC – Standard-Efficiency Air Conditioner Direct-Drive71/2 to 121/2 Tons



*Complete warranty details available from your local distributor or manufacturer's representative or at www.daikincomfort.com.

The Daikin DFC Commercial Packaged Air Conditioners feature high-efficiency scroll compressors, two-stage cooling, and easy access for servicing. These units are housed in a heavy-gauge, galvanized-steel cabinet with UV-resistant powder-paint finish.



- » R-410A chlorine-free refrigerant
- » Two (2) single-stage scroll compressors individually circuited
- » Direct-Drive supply fan
- » Screw on style pressure switches for ease of replacement
- » Copper tube/aluminum fin coils and Micro Channel condensers
- » 24-volt Electromechanical controls package
- » Easy accessibility using our tool-less filter access
- » Convertible airflow orientation to serve downflow or horizontal applications
- » AHRI Certified; ETL Listed
- » Built to be a direct replacement for most rooftop units without the need of a curb adapter

Model	Nominal C	apacities¹	EER/IEER	Voltage-	Electric		Dimension	S	Sound Level		
Model	Cooling	CFM	EEN/IEEN	Phase	Heat (kW)	W"	D"	H"	dB(A)	(lbs)	
DFC0903D000001S	86,000	3,020	11.2/15	208/230-3	15,30,45	90%	60³⁄ ₁₆	54%	82.6	1060	
DFC0904D000001S	86,000	3,020	11.2/15	460-3	15,30,45	90%	603/16	545/8	82.6	1060	
DFC0907D000001S	86,000	3,020	11.2/15	575-3	15,30,45	90%	603/16	54%	82.6	1060	
DFC1023D000001S	97,000	3,230	11.2/15	208/230-3	15,30,45	905/8	603/16	545/8	82.6	1080	
DFC1024D000001S	97,000	3,230	11.2/15	460-3	15,30,45	905/8	603/16	545/8	82.6	1080	
DFC1027D000001S	97,000	3,230	11.2/15	575-3	15,30,45	905/8	603/16	545/8	82.6	1080	
DFC1203D000001S	116,000	3,380	11.2/15	208/230-3	15,30,45	905/8	603/16	545/8	82.6	1139	
DFC1204D000001S	116,000	3,380	11.2/15	460-3	15,30,45	90%	603/16	54%	82.6	1139	
DFC1207D000001S	116,000	3,380	11.2/15	575-3	15,30,45	90%	60³⁄ ₁₆	54%	82.6	1139	
DFC1503D000001S	140,000	4,200	11/14.4	208/230-3	15,30,45	905/8	603/16	54%	86.8	1230	
DFC1504D000001S	140,000	4,200	11/14.4	460-3	15,30,45	90%	60 ³ / ₁₆	545/8	86.8	1230	
DFC1507D000001S	140,000	4,200	11/14.4	575-3	15,30,45	90%	603/16	54%	86.8	1230	
DFC1503L000001F	140,000	4,200	11/14.4	208/230-3	15,30,45	90%	603/16	545/8	86.8	1230	
DFC1504L000001F	140,000	4,200	11/14.4	460-3	15,30,45	905/8	603/16	54%	86.8	1230	
DFC1507L000001F	140,000	4,200	11/14.4	575-3	15,30,45	90%	603/16	545/8	86.8	1230	

¹ BTU/h | Daikin North America LLC reserves the right to discontinue or change at any time specifications or designs without notice or without incurring obligations.



DFC – Standard-Efficiency Air Conditioner Direct-Drive15 to 25 Tons



The Daikin DFC Commercial Packaged Air Conditioners feature high-efficiency scroll compressors, two-stage cooling, and easy access for servicing. These units are housed in a heavy-gauge, galvanized-steel cabinet with UV-resistant powder-paint finish.

- » R-410A chlorine-free refrigerant
- » Two (2) single-stage scroll compressors individually circuited
- » Two (2) direct-drive supply fans
- » 24-volt Electromechanical controls package
- » Screw on style pressure switches for ease of replacement
- » Copper tube/aluminum fin coils and Micro Channel condensers
- » Dedicated downflow orientation convertible with an adapter.
- » AHRI Certified; ETL Listed
- » Screw on style pressure switches for ease of replacement

Model	Nominal C	Nominal Capacities ¹		Voltage-	Electric	[Dimensions		Sound Level	Ship Weight	
Model	Cooling	CFM	EER/IEER	Phase	Heat (kW)	W"	D"	H"	dB(A)	(lbs)	
DFC1803D000001S	172,000	5,000	11/14	208/230-3	30,45,60	133%	881/2	51%	88	1839	
DFC1804D000001S	172,000	5,000	11/14	460-3	30,45,60	133%	881/2	51%	88	1839	
DFC1807D000001S	172,000	5,000	11/14	575-3	30,45,60	133%	881/2	51%	88	1839	
DFC2403D000001S	230,000	6,500	11/14	208/230-3	30,45,60,75	133%	881/2	51	88	2108	
DFC2404D000001S	230,000	6,500	11/14	460-3	30,45,60,75	133%	881/2	51	88	2108	
DFC2407D000001S	230,000	6,500	11/14	575-3	30,45,60,75	133%	881/2	51	88	2108	
DFC3003D000001S	290,000	8,200	10/13	208/230-3	30,45,60,75	133%	881/2	51	92	2198	
DFC3004D000001S	290,000	8,200	10/13	460-3	30,45,60,75	133%	881/2	51	92	2198	
DFC3007D000001S	290,000	8,200	10/13	575-3	30,45,60,75	133%	881/2	51	92	2198	

 $^{^1\,}BTU/h\,|\,Daik in \,North\,America\,LLC\,reserves\,the\,right\,to\,discontinue\,or\,change\,at\,any\,time\,specifications\,or\,designs\,without\,notice\,or\,without\,incurring\,obligations.$



DRC - High-EfficiencyAir Conditioner Direct-Drive3 to 5 Tons



*Complete warranty details available from your local distributor or manufacturer's representative or at www.daikincomfort.com.

The Daikin DRC Commercial Packaged Air Conditioners feature high-efficiency scroll compressors, two-stage cooling, and easy access for servicing. These units are housed in a heavy-gauge, galvanized-steel cabinet with UV-resistant powder-paint finish.



- » R-410A chlorine-free refrigerant
- » Two-stage scroll compressor
- » ECM Direct-Drive supply fan
- » Copper tube/aluminum fin coils on condenser and evaporator
- » 24-volt Electromechanical controls package
- » Easy accessibility using our tool-less filter access
- » Convertible airflow orientation to serve downflow or horizontal applications
- » AHRI Certified; ETL Listed
- » Built to be a direct replacement for most rooftop units without the need of a curb adapter

Model	Nominal C	Nominal Capacities ¹		SEER2/EER2	Voltage-	Electric		Dimension	S	Sound Level	Ship Weight
Wouei	Cooling	CFM	SEER/EER	SEENZ/EENZ	Phase	Heat (kW)	W"	D"	H"	dB(A)	(lbs)
DRC0361D000001S	36,000	1,180	-	16.4/12.1	208/230-1	5,10,15	74	475/8	39%	75	595
DRC0363D000001S	36,000	1,180	17/12.8	-	208/230-3	5,10,15	74	475/8	39%	75	595
DRC0364D000001S	36,000	1,180	17/12.8	-	460-3	5,10,15	74	475/8	39%	75	595
DRC0367D000001S	36,000	1,180	17/12.8	-	575-3	5,10,15	74	475/8	39%	75	595
DRC0481D000001S	47,000	1,500	-	16.4/12	208/230-1	5,10,15,20	74	475/8	431/2	73	648
DRC0483D000001S	48,000	1,500	17/13.0	-	208/230-3	5,10,15,20	74	475/8	431/2	73	648
DRC0484D000001S	48,000	1,500	17/13.0	-	460-3	5,10,15,20	74	475/8	431/2	73	648
DRC0487D000001S	48,000	1,500	17/13.0	-	575-3	5,10,15,20	74	475/8	431/2	73	648
DRC0601D000001S	58,000	1,850	-	16.2/11.9	208/230-1	5,10,15,20	74	475/8	431/2	76	664
DRC0603D000001S	59,000	1,850	16.5/12.1	-	208/230-3	5,10,15,20	74	475/8	431/2	76	664
DRC0604D000001S	59,000	1,850	16.5/12.1	-	460-3	5,10,15,20	74	475/8	431/2	76	664
DRC0607D000001S	59,000	1,850	16.5/12.1	-	575-3	5,10,15,20	74	475/8	431/2	76	664

BTU/h | Daikin North America LLC reserves the right to discontinue or change at any time specifications or designs without notice or without incurring obligations.



DRC - High-Efficiency Air Conditioner Direct-Drive 6 Tons

*Complete warranty details available from your local distributor or manufacturer's representative or at www.daikincomfort.com.



The Daikin DRC Commercial Packaged Air Conditioners feature high-efficiency scroll compressors, two-stage cooling, and easy access for servicing. These units are housed in a heavy-gauge, galvanized-steel cabinet with UV-resistant powder-paint finish.

- » R-410A chlorine-free refrigerant
- » Two-stage scroll compressor
- » ECM Direct-Drive supply fan
- » Copper tube/aluminum fin coils on condenser and evaporator
- » 24-volt Electromechanical controls package
- » Easy accessibility using our tool-less filter access
- » Convertible airflow orientation to serve downflow or horizontal applications
- » AHRI Certified; ETL Listed
- » Built to be a direct replacement for most rooftop units without the need of a curb adapter

Model	Nominal Capacities ¹		IEER / EER Voltage		Electric		Dimension	s	Sound Level	Ship Weight	
Wiodei	Cooling	CFM	IEEN/EEN	Phase	Heat (kW)	W"	D"	H"	dB(A)	(lbs)	
DRC0723D000001S	72,000	2,200	17.1/12.1	208/230-3	5,10,15,20,30	74	475/8	53¾	81	715	
DRC0724D000001S	72,000	2,200	17.1/12.2	460-3	5,10,15,20,30	74	475/8	53¾	81	715	
DRC0727D000001S	72,000	2,200	17.1/12.3	575-3	5,10,15,20,30	74	475/8	53¾	81	715	

¹ BTU/h | Daikin North America LLC reserves the right to discontinue or change at any time specifications or designs without notice or without incurring obligations.



DRC – High-Efficiency Air Conditioner Direct-Drive $7\frac{1}{2}$ to $12\frac{1}{2}$ Tons



*Complete warranty details available from your local distributor or manufacturer's representative or at www.daikincomfort.com.

The Daikin DRC Commercial Packaged Air Conditioners feature high-efficiency scroll compressors, two-stage cooling, and easy access for servicing. These units are housed in a heavy-gauge, galvanized-steel cabinet with UV-resistant powder-paint finish.



- » R-410A chlorine-free refrigerant
- » Two-stage scroll compressor
- » ECM Direct-Drive supply fan
- » Copper tube/aluminum fin coils on condenser and evaporator
- » 24-volt Electromechanical controls package
- » Easy accessibility using our tool-less filter access
- » Convertible airflow orientation to serve downflow or horizontal applications
- » AHRI Certified; ETL Listed
- » Built to be a direct replacement for most rooftop units without the need of a curb adapter

Model	Nominal C	apacities¹	EED /JEED	Voltage-	Electric		Dimension	s	Sound Level	Ship Weight	
Model	Cooling	CFM	EER/IEER	Phase	Heat (kW)	W"	D"	H"	dB(A)	(lbs)	
DRC0903D000001S	90,000	3,000	12.4/17	208/230-3	10,15,20,30,45	93¾	60%	54%	83	1162	
DRC0904D000001S	90,000	3,000	12.4/17	460-3	10,15,20,30,45	93¾	60%	54%	83	1162	
DRC0907D000001S	90,000	3,000	12.4/17	575-3	10,15,20,30,45	93¾	60%	54%	83	1162	
DRC1023D000001S	102,000	3,100	12.3/17	208/230-3	10,15,20,30,45	93¾	60%	54%	80	1173	
DRC1024D000001S	102,000	3,100	12.3/17	460-3	10,15,20,30,45	93¾	60%	54%	80	1173	
DRC1027D000001S	102,000	3,100	12.3/17	575-3	10,15,20,30,45	93¾	60%	54%	80	1173	
DRC1203D000001S	115,000	3,550	12.2/17	208/230-3	10,15,20,30,45,60	93¾	60%	54%	82	1192	
DRC1204D000001S	115,000	3,550	12.2/17	460-3	10,15,20,30,45,60	93¾	60%	54%	82	1192	
DRC1207D000001S	115,000	3,550	12.2/17	575-3	10,15,20,30,45,60	93¾	60%	54%	82	1192	
DRC1503D000001S	137,000	3,800	11.7/16	208/230-3	10,15,20,30,45,60	93¾	60%	58 ³ ⁄ ₅	81	1270	
DRC1504D000001S	137,000	3,800	11.7/16	460-3	10,15,20,30,45,60	93¾	60%	583/5	81	1270	
DRC1507D000001S	137,000	3,800	11.7/16	575-3	10,15,20,30,45,60	93¾	60%	583/5	81	1270	

¹ BTU/h | Daikin North America LLC reserves the right to discontinue or change at any time specifications or designs without notice or without incurring obligations.



DFH - Standard-Efficiency Heat Pump Direct-Drive3 to 5 Tons

*Complete warranty details available from your local distributor or manufacturer's representative or at www.daikincomfort.com.



The Daikin DFH Commercial Packaged Heat Pumps feature high-efficiency scroll compressors, two-stage cooling, and easy access for servicing. These units are housed in a heavy-gauge, galvanized-steel cabinet with UV-resistant powder-paint finish.

- » R-410A chlorine-free refrigerant
- » Direct-Drive supply fan
- » Copper tube/aluminum fin coils and Micro Channel condensers
- » Screw on style pressure switches for ease of replacement
- » 24-volt Electromechanical controls package
- » Easy accessibility using our tool-less filter access
- » Convertible airflow orientation to serve downflow or horizontal applications
- » AHRI Certified; ETL Listed
- » Built to be a direct replacement for most rooftop units without the need of a curb adapter

	Nomi	inal Capa	cities¹						D	imensio	ns		Ship
Model	Cooling	CFM	Heating	EER2	SEER2	HSPF2	Voltage- Phase	Electric Heat (kW)	W"	D"	H"	Sound Level dB(A)	Weight (lbs)
DFH0361D000001S	35,000	1,170	33,400	11	13.4	6.7	208/230-1	5,10,15	74	485/16	39%	73	606
DFH0363D000001S	35,000	1,170	33,400	11	13.4	6.7	208/230-3	5,10,15	74	485/16	39%	73	605
DFH0364D000001S	35,000	1,170	33,400	11	13.4	6.7	460-3	5,10,15	74	485/16	39%	73	613
DFH0367D000001S	35,000	1,170	33,400	11	13.4	6.7	575-3	5,10,15	74	485/16	39%	73	613
DFH0481D000001S	46,000	1,600	46,000	11	13.4	6.7	208/230-1	5,10,15,20	74	485/16	39%	78.4	657
DFH0483D000001S	46,000	1,600	46,000	11	13.4	6.7	208/230-3	5,10,15,20	74	485/16	39%	78.4	652
DFH0484D000001S	46,000	1,600	46,000	11	13.4	6.7	460-3	5,10,15,20	74	485/16	39%	78.4	656
DFH0487D000001S	46,000	1,600	46,000	11	13.4	6.7	575-3	5,10,15,20	74	485/16	39%	78.4	656
DFH0601D000001S	58,000	1,840	54,000	11	13.4	6.7	208/230-1	5,10,15,20	74	485/16	431/2	78.3	670
DFH0603D000001S	58,000	1,840	54,000	11	13.4	6.7	208/230-3	5,10,15,20	74	485/16	39%	78.3	666
DFH0604D000001S	58,000	1,840	54,000	11	13.4	6.7	460-3	5,10,15,20	74	485/16	39%	78.3	670
DFH0607D000001S	58,000	1,840	54,000	11	13.4	6.7	575-3	5,10,15,20	74	485/16	39%	78.3	670

¹ BTU/h | Daikin North America LLC reserves the right to discontinue or change at any time specifications or designs without notice or without incurring obligations.



DFH - Standard-Efficiency Air Conditioner Direct-Drive6 Tons



*Complete warranty details available from your local distributor or manufacturer's representative or at www.daikincomfort.com.

The Daikin DFH Commercial Packaged Air Conditioners feature high-efficiency scroll compressors, and easy access for servicing. These units are housed in a heavy-gauge, galvanized-steel cabinet with UV-resistant powder-paint finish.



- » R-410A chlorine-free refrigerant
- » Direct-Drive supply fan
- » Copper tube/aluminum fin coils and Micro Channel condensers
- » Screw on style pressure switches for ease of replacement
- » 24-volt Electromechanical controls package
- » Easy accessibility using our tool-less filter access
- » Convertible airflow orientation to serve downflow or horizontal applications
- » AHRI Certified; ETL Listed
- » Built to be a direct replacement for most rooftop units without the need of a curb adapter

Model	Non	ninal Capac	cities¹	EER	IEER	COP-47	Voltage-	Electric	D	imensio	ns	Sound Level	Ship Weight
model.	Cooling	CFM	Heating				Phase	Heat (kW)	W"	D"	Н"	dB(A)	(lbs)
DFH0723D000001S	68,000	2,350	67,000	11	14.5	3.4	208/230-3	5,10,15,20,30	74	48 5/16	431/2	81.5	715
DFH0724D000001S	68,000	2,350	67,000	11	14.5	3.4	460-3	5,10,15,20,30	74	48 5/16	431/2	81.5	715
DFH0727D000001S	68,000	2,350	67,000	11	14.5	3.4	575-3	5,10,15,20,30	74	48 5/16	431/2	81.5	715
DFH0723W000001F	68,000	2,350	67,000	11	14.5	3.4	208/230-3	5,10,15,20,30	74	48 5/16	431/2	81.5	719
DFH0724W000001F	68,000	2,350	67,000	11	14.5	3.4	460-3	5,10,15,20,30	74	48 5/16	431/2	81.5	719
DFH0727W000001F	68,000	2,350	67,000	11	14.5	3.4	575-3	5,10,15,20,30	74	48 5/16	431/2	81.5	719

¹ BTU/h | Daikin North America LLC reserves the right to discontinue or change at any time specifications or designs without notice or without incurring obligations.



DFH - Standard-Efficiency Heat Pump Direct-Drive7½ to 10 Tons



*Complete warranty details available from your local distributor or manufacturer's representative or at www.daikincomfort.com.

The Daikin DFH Commercial Packaged Heat Pumps feature high-efficiency scroll compressors, two-stage cooling, and easy access for servicing. These units are housed in a heavy-gauge, galvanized-steel cabinet with UV-resistant powder-paint finish.



- » R-410A chlorine-free refrigerant
- » Two (2) single-stage scroll compressors individually circuited
- » Direct-Drive supply fan
- » Copper tube/aluminum fin coils and Micro Channel condensers
- » 24-volt Electromechanical controls package
- » Easy accessibility using our tool-less filter access
- » Screw on style pressure switches for ease of replacement
- » Convertible airflow orientation to serve downflow or horizontal applications
- » AHRI Certified; ETL Listed
- » Built to be a direct replacement for most rooftop units without the need of a curb adapter

	Cooling D000001\$ 86,000 D000001\$ 86,000 D000001\$ 100,000 D000001\$ 100,000 D000001\$ 100,000 D000001\$ 116,000 D000001\$ 116,000	N	Iominal Capaciti	es ¹					Di	mensic	ons		Ship
Model	Cooling	СҒМ	Heating CAP 47F btu/hr	Heating CAP 17F btu/hr	EER/ IEER	COP-47	Voltage- Phase	Electric Heat (kW)	W"	D"	H"	Sound Level dB(A)	Weight (lbs)
DFH0903D000001S	86,000	3,000	85,000	49,000	11/14.1	3.4	208/230-3	15,30,45	90%	60%	54%	86.8	1200
DFH0904D000001S	86,000	3,000	85,000	49,000	11/14.1	3.4	460-3	15,30,45	905/8	60%	545/8	86.8	1200
DFH0907D000001S	86,000	3,000	85,000	49,000	11/14.1	3.4	575-3	15,30,45	905/8	60%	545/8	86.8	1200
DFH1023D000001S	100,000	3,000	100,000	61,000	11/14.1	3.4	208/230-3	15,30,45	905/8	60%	545/8	83.7	1214
DFH1024D000001S	100,000	3,000	100,000	61,000	11/14.1	3.4	460-3	15,30,45	905/8	60%	545/8	83.7	1214
DFH1027D000001S	100,000	3,000	100,000	61,000	11/14.1	3.4	575-3	15,30,45	905/8	603/8	545/8	83.7	1214
DFH1203D000001S	116,000	3,850	116,000	65,000	11/14.1	3.4	208/230-3	15,30,45	905/8	60%	545/8	86.8	1234
DFH1204D000001S	116,000	3,850	116,000	65,000	11/14.1	3.4	460-3	15,30,45	905/8	603/8	545/8	86.8	1234
DFH1207D000001S	116,000	3,850	116,000	65,000	11/14.1	3.4	575-3	15,30,45	90%	60%	54%	86.8	1234

¹ BTU/h | Daikin North America LLC reserves the right to discontinue or change at any time specifications or designs without notice or without incurring obligations.



DRH - High-Efficiency Heat Pump Direct-Drive 3 to 5 Tons

*Complete warranty details available from your local distributor or manufacturer's representative or at www.daikincomfort.com.



The Daikin DRH Commercial Packaged Heat Pumps feature high-efficiency scroll compressors, two-stage cooling, and easy access for servicing. These units are housed in a heavy-gauge, galvanized-steel cabinet with UV-resistant powder-paint finish.

- » R-410A chlorine-free refrigerant
- » Two-stage scroll compressor for partial load applications
- » ECM Direct-Drive supply fan
- » Copper tube/aluminum fin coils and Micro Channel condensers
- » 24-volt Electromechanical controls package
- » Easy accessibility using our tool-less filter access
- » Convertible airflow orientation to serve downflow or horizontal applications
- » AHRI Certified; ETL Listed
- » Built to be a direct replacement for most rooftop units without the need of a curb adapter

		No	minal Capaciti	es ¹					W 1:	Electric	Di	mensic	ons	Sound	Ship
Model	Cooling	CFM	Heating CAP 47F btu/hr	Heating CAP 17F btu/hr		HSPF	EER2 / SEER2	HSPF2	Voltage- Phase	Heat (kW)	W"	D"	H"	Level dB(A)	Weight (lbs)
DRH0361D000001S	36,000	1200	36,000	20,000	-	-	12/16.2	7.4	208/230-1	5,10,15	74	485/16	39%	75	766
DRH0363D000001S	36,000	1200	36,000	20,000	12.6/17	8.2	-	-	208/230-3	5,10,15	74	485/16	39%	75	766
DRH0364D000001S	36,000	1200	36,000	20,000	12.6/17	8.2	-	-	460-3	5,10,15	74	485/16	39%	75	766
DRH0367D000001S	36,000	1200	36,000	20,000	12.6/17	8.2	-	-	575-3	5,10,15	74	485/16	39%	75	766
DRH0481D000001S	47,500	1,600	48,000	29,000	-	-	12/16.2	7.4	208/230-1	5,10,15,20	74	485/16	39%	73	679
DRH0483D000001S	48,000	1,600	48,000	29,000	12.6/17	8.2	-	-	208/230-3	5,10,15,20	74	485/16	39%	73	679
DRH0484D000001S	48,000	1,600	48,000	29,000	12.6/17	8.2	-	-	460-3	5,10,15,20	74	485/16	39%	73	679
DRH0487D000001S	48,000	1,600	48,000	29,000	12.6/17	8.2	-	-	575-3	5,10,15,20	74	485/16	39%	73	679
DRH0601D000001S	57,000	1,850	59,000	33,000	-	-	11.7/16	7.4	208/230-1	5,10,15,20	74	485/16	39%	76	688
DRH0603D000001S	59,000	1,850	59,000	33,000	12.1/16.5	8.2	-	-	208/230-3	5,10,15,20	74	485/16	39%	76	688
DRH0604D000001S	59,000	1,850	59,000	33,000	12.1/16.5	8.2	-	-	460-3	5,10,15,20	74	485/16	39%	76	688
DRH0607D000001S	59,000	1,850	59,000	33,000	12.1/16.5	8.2	-	-	575-3	5,10,15,20	74	485/16	39%	76	688

¹ BTU/h | Daikin North America LLC reserves the right to discontinue or change at any time specifications or designs without notice or without incurring obligations.



DRH - High-Efficiency Heat Pump Direct-Drive6 Tons



*Complete warranty details available from your local distributor or manufacturer's representative or at www.daikincomfort.com.

The Daikin DRH Commercial Packaged Heat Pumps feature high-efficiency scroll compressors, two-stage cooling, and easy access for servicing. These units are housed in a heavy-gauge, galvanized-steel cabinet with UV-resistant powder-paint finish.



- » R-410A chlorine-free refrigerant
- » Two-stage scroll compressor for partial load applications
- » ECM Direct-Drive supply fan
- » Copper tube/aluminum fin coils on condenser and evaporator
- » 24-volt Electromechanical controls package
- » Easy accessibility using our tool-less filter access
- » Convertible airflow orientation to serve downflow or horizontal applications
- » AHRI Certified; ETL Listed
- » Built to be a direct replacement for most rooftop units without the need of a curb adapter

		N	Iominal Capaciti	es ¹			W. E.	FI		mensio	ons		Ship
Model	Cooling CF	CFM	Heating CAP 47F btu/hr	Heating CAP 17F btu/hr	EER / IEER	COP-47	Voltage- Phase	Electric Heat (kW)	W"	D"	H"	Sound Level dB(A)	Weight (lbs)
DRH0723D000001S	69,000	2,200	61,000	33,000	11.5/17	3.4	208/230-3	5,10,15,20,30	74	485/16	53¾	81	766
DRH0724D000001S	69,000	2,200	61,000	33,000	11.5/17	3.4	460-3	5,10,15,20,30	74	485/16	53¾	81	766
DRH0727D000001S	69,000	2,200	61,000	33,000	11.5/17	3.4	575-3	5,10,15,20,30	74	485/16	53¾	81	766

¹ BTU/h | Daikin North America LLC reserves the right to discontinue or change at any time specifications or designs without notice or without incurring obligations.





DFG - Standard-Efficiency Gas/Electric Direct-Drive3 to 5 Tons



The Daikin DFG Commercial Packaged Gas/Electric feature high-efficiency scroll compressors, two-stage cooling, and easy access for servicing. These units are housed in a heavy-gauge, galvanized-steel cabinet with UV-resistant powder-paint finish.

- » R-410A chlorine-free refrigerant
- » Direct-Drive supply fan
- » Copper tube/aluminum fin coils and Micro Channel condensers
- » Wrinkle Bend Technology on gas heat exchangers
- » Furnace in-shot gas burner manifold/ Ultra-low NOx burner technology
- » 24-volt Electromechanical controls package
- » Easy accessibility using our tool-less filter access
- » Screw on style pressure switches for ease of replacement
- » Convertible airflow orientation to serve downflow or horizontal applications
- » AHRI Certified; ETL Listed
- » Built to be a direct replacement for most rooftop units without the need of a curb adapter

M-4-1	Nomir	nal Capac	cities¹	FED / CEED	FEDO (CEEDO	Voltage-		Dimension	ıs	Sound Level	Ship Weight
Model	Cooling	CFM	Heating	EER / SEER	EER2 /SEER2	Phase	W"	D"	H"	dB(A)	(lbs)
DFG0361DL00001S	35,000	1,160	45,000	NA	11/13.4	208/230-1	73%	475/8	39%	73	570
DFG0361DH00001S	35,000	1,160	90,000	NA	11/13.4	208/230-1	73%	475/8	39%	73	582
DFG0363DL00001S	35,000	1,160	45,000	11.5 /14	11/13.4	208/230-3	73%	475/8	39%	73	568
DFG0363DM00001S	35,000	1,160	70,000	11.5 /14	11/13.4	208/230-3	73%	475/8	39%	73	574
DFG0363DH00001S	35,000	1,160	90,000	11.5 /14	11/13.4	208/230-3	73%	475/8	39%	73	580
DFG0364DL00001S	35,000	1,160	45,000	11.5 /14	11/13.4	460-3	73%	475/8	39%	73	576
DFG0364DM00001S	35,000	1,160	70,000	11.5 /14	11/13.4	460-3	73%	475/8	39%	73	581
DFG0364DH00001S	35,000	1,160	90,000	11.5 /14	11/13.4	460-3	73%	475/8	39%	73	586
DFG0367DH00001S	35,000	1,160	90,000	11.5 /14	11/13.4	575-3	73%	475/8	39%	73	586
DFG0481DL00001S	47,000	1,570	90,000	NA	11/13.4	208/230-1	73%	475/8	39%	78.4	607
DFG0481DH00001S	47,000	1,570	115,000	NA	11/13.4	208/230-1	73%	475/8	39%	78.4	623
DFG0483DL00001S	47,000	1,570	70,000	11.5 /14	11/13.4	208/230-3	73%	475/8	39%	78.4	602
DFG0483DM00001S	47,000	1,570	90,000	11.5 /14	11/13.4	208/230-3	73%	475/8	39%	78.4	610
DFG0483DH00001S	47,000	1,570	115,000	11.5 /14	11/13.4	208/230-3	73%	475/8	39%	78.4	618
DFG0484DL00001S	47,000	1,570	70,000	11.5 /14	11/13.4	460-3	73%	475/8	39%	78.4	606
DFG0484DM00001S	47,000	1,570	90,000	11.5 /14	11/13.4	460-3	73%	475/8	39%	78.4	614
DFG0484DH00001S	47,000	1,570	115,000	11.5 /14	11/13.4	460-3	73%	475/8	39%	78.4	622
DFG0487DH00001S	47,000	1,570	115,000	11.5 /14	11/13.4	575-3	73%	475/8	39%	78.4	622
DFG0601DL00001S	59,000	1,820	90,000	NA	11/13.4	208/230-1	73%	475/8	39%	78.3	611
DFG0601DH00001S	59,000	1,820	140,000	NA	11/13.4	208/230-1	73%	475/8	39%	78.3	628
DFG0603DL00001S	59,000	1,820	90,000	11.5 /14	11/13.4	208/230-3	73%	475/8	39%	78.3	607
DFG0603DM00001S	59,000	1,820	115,000	11.5 /14	11/13.4	208/230-3	73%	475/8	39%	78.3	620
DFG0603DH00001S	59,000	1,820	140,000	11.5 /14	11/13.4	208/230-3	73%	475/8	39%	78.3	624
DFG0604DL00001S	59,000	1,820	90,000	11.5 /14	11/13.4	460-3	733/8	475/8	39%	78.3	611
DFG0604DM00001S	59,000	1,820	115,000	11.5 /14	11/13.4	460-3	733/8	475/8	39%	78.3	624
DFG0604DH00001S	59,000	1,820	140,000	11.5 /14	11/13.4	460-3	733/8	475/8	39%	78.3	628
DFG0607DH00001S	59,000	1,820	140,000	11.5 /14	11/13.4	575-3	73%	475/8	39%	78.3	628

¹ BTU/h | Daikin North America LLC reserves the right to discontinue or change at any time specifications or designs without notice or without incurring obligations.



DFG - Standard-Efficiency Gas/Electric Direct-Drive Ultra Low Nox 3 to 5 Tons (cont.)





*Complete warranty details available from your local distributor or manufacturer's representative or at www.daikincomfort.com.

	Nomi	nal Capa	cities¹	FED / OFFD	EEDO / OEEDO	Voltage-	[Dimension	IS	Sound Level	Ship Weight
Model	Cooling	CFM	Heating	EER / SEER	EER2 / SEER2	Phase	W"	D"	H"	dB(A)	(lbs)
					ULN M	odels					
DFG0361D600001F	35,000	1,160	60,000	NA	11/13.4	208/230-1	73%	475/8	39%	73	576
DFG0361D800001F	35,000	1,160	80,000	NA	11/13.4	208/230-1	73%	475/8	39%	73	582
DFG0361D100001F	35,000	1,160	100,000	NA	11/13.4	208/230-1	73%	475/8	39%	73	589
DFG0363D600001F	35,000	1,160	60,000	11.5 /14	11/13.4	208/230-3	73%	475/8	39%	73	574
DFG0363D800001F	35,000	1,160	80,000	11.5 /14	11/13.4	208/230-3	73%	475/8	39%	73	580
DFG0363D100001F	35,000	1,160	100,000	11.5 /14	11/13.4	208/230-3	73%	475/8	39%	73	587
DFG0364D600001F	35,000	1,160	60,000	11.5 /14	11/13.4	460-3	73%	475/8	39%	73	581
DFG0364D800001F	35,000	1,160	80,000	11.5 /14	11/13.4	460-3	73%	475/8	39%	73	586
DFG0364D100001F	35,000	1,160	100,000	11.5 /14	11/13.4	460-3	73%	475/8	39%	73	590
DFG0481DH80001F	47,000	1,570	80,000	NA	11/13.4	208/230-1	73%	475/8	39%	78.4	607
DFG0481D100001F	47,000	1,570	100,000	NA	11/13.4	208/230-1	73%	475/8	39%	78.4	623
DFG0483D800001F	47,000	1,570	80,000	11.5 /14	11/13.4	208/230-3	73%	475/8	39%	78.4	610
DFG0483D100001F	47,000	1,570	100,000	11.5 /14	11/13.4	208/230-3	73%	475/8	39%	78.4	618
DFG0484D800001F	47,000	1,570	80,000	11.5 /14	11/13.4	460-3	73%	475/8	39%	78.4	614
DFG0484D100001F	47,000	1,570	100,000	11.5 /14	11/13.4	460-3	73%	475/8	39%	78.4	622
DFG0601D1000001F	59,000	1,820	100,000	NA	11/13.4	208/230-1	73%	475/8	39%	78.3	624
DFG0601D8000001F	59,000	1,820	80,000	NA	11/13.4	208/230-1	73%	475/8	39%	78.3	611
DFG0603D1000001F	59,000	1,820	100,000	11.5 /14	11/13.4	208/230-3	73%	475/8	39%	78.3	620
DFG0603D8000001F	59,000	1,820	80,000	11.5 /14	11/13.4	208/230-3	73%	475/8	39%	78.3	607
DFG0604D1000001F	59,000	1,820	100,000	11.5 /14	11/13.4	460-3	73%	475/8	39%	78.3	624
DFG0604D8000001F	59,000	1,820	80,000	11.5 /14	11/13.4	460-3	73%	475/8	39%	78.3	611

¹ BTU/h | Daikin North America LLC reserves the right to discontinue or change at any time specifications or designs without notice or without incurring obligations.





DFG - Standard-Efficiency Gas/Electric Direct-Drive6 Tons



The Daikin DFG Commercial Packaged Gas/Electric feature high-efficiency scroll compressors, two-stage cooling, and easy access for servicing. These units are housed in a heavy-gauge, galvanized-steel cabinet with UV-resistant powder-paint finish.

- » R-410A chlorine-free refrigerant
- » Two-stage scroll compressor
- » Direct-Drive supply fan
- » Copper tube/aluminum fin coils and Micro Channel condensers
- » Screw on style pressure switches for ease of replacement
- » Wrinkle Bend Technology on gas heat exchangers
- » 24-volt Electromechanical controls package
- » Easy accessibility using our tool-less filter access
- » Convertible airflow orientation to serve downflow or horizontal applications
- » AHRI Certified; ETL Listed
- » Built to be a direct replacement for most rooftop units without the need of a curb adapter

Model	Nom	inal Capacit	ties¹	EED /JEED	Voltage-		Dimension	S	Sound Level	Ship Weight
Model	Cooling	CFM	Heating	EER/IEER	Phase	W"	D"	H"	dB(A)	(lbs)
DFG0723DL00001S	69,000	2100	90,000	11.2/15.5	208/230-3	73%	475/8	39%	82	680
DFG0723DM00001S	69,000	2100	115,000	11.2/15.5	208/230-3	73%	475/8	39%	82	688
DFG0723DH00001S	69,000	2100	140,000	11.2/15.5	208/230-3	73%	475/8	39%	82	696
DFG0724DL00001S	69,000	2100	90,000	11.2/15.5	460-3	73%	475/8	39%	82	680
DFG0724DM00001S	69,000	2100	115,000	11.2/15.5	460-3	73%	475/8	39%	82	688
DFG0724DH00001S	69,000	2100	140,000	11.2/15.5	460-3	73%	475/8	39%	82	696
DFG0727DL00001S	69,000	2100	90,000	11.2/15.5	575-3	73%	475/8	39%	82	680
DFG0727DM00001S	69,000	2100	115,000	11.2/15.5	575-3	73%	475/8	39%	82	688
DFG0727DH00001S	69,000	2100	140,000	11.2/15.5	575-3	73%	475/8	39%	82	696
DFG0723WL00001F	69,000	2100	90,000	11.2/15.5	208/230-3	73%	475/8	39%	82	684
DFG0723WM00001F	69,000	2100	115,000	11.2/15.5	208/230-3	73%	475/8	39%	82	692
DFG0723WH00001F	69,000	2100	140,000	11.2/15.5	208/230-3	73%	475/8	39%	82	700
DFG0724WL00001F	69,000	2100	90,000	11.2/15.5	460-3	73%	475/8	39%	82	684
DFG0724WM00001F	69,000	2100	115,000	11.2/15.5	460-3	73%	475/8	39%	82	692
DFG0724WH00001F	69,000	2100	140,000	11.2/15.5	460-3	73%	475/8	39%	82	700
DFG0727WL00001F	69,000	2100	90,000	11.2/15.5	575-3	73%	475/8	39%	82	684
DFG0727WM00001F	69,000	2100	115,000	11.2/15.5	575-3	73%	475/8	39%	82	692
DFG0727WH00001F	69,000	2100	140,000	11.2/15.5	575-3	73%	475/8	39%	82	700

¹ BTU/h | Daikin North America LLC reserves the right to discontinue or change at any time specifications or designs without notice or without incurring obligations.



DFG - Standard-Efficiency Gas/Electric Direct-Drive 71/2 to 121/2 Tons





*Complete warranty details available from your local distributor or manufacturer's representative or at www.daikincomfort.com.

The Daikin DFG Commercial Packaged Gas/Electric Units feature the chlorine-free refrigerant R-410A. Other features include our dual-diameter tubular heat exchanger and a high-efficiency scroll compressor. These units are housed in a heavy-gauge, galvanized-steel cabinet with UV-resistant powder-paint finish.



- » R-410A chlorine-free refrigerant
- » Two (2) single-stage scroll compressors individually circuited
- » Direct-Drive supply fan
- » Copper tube/aluminum fin coils and Micro Channel condensers
- » Wrinkle Bend Technology on gas heat exchangers
- » 24-volt Electromechanical controls package
- » Easy accessibility using our tool-less filter access
- » Screw on style pressure switches for ease of replacement
- » Convertible airflow orientation to serve downflow or horizontal applications
- » AHRI Certified; ETL Listed
- » Built to be a direct replacement for most rooftop units without the need of a curb adapter

20-1-1	Nom	inal Capacit	ties¹	EER/IEER	Voltage-		Dimension	S	Sound Level	Ship Weight
Model	Cooling	CFM	Heating	ECH/ICCH	Phase	W"	D"	H"	dB(A)	(lbs)
DFG0903DL00001S	86,000	3,020	130,000	11.2/14.8	208/230-3	90%	60 ³ / ₁₆	54%	82.6	1120
DFG0903DM00001S	86,000	3,020	180,000	11.2/14.8	208/230-3	905/8	60 ³ / ₁₆	545/8	82.6	1130
DFG0903DH00001S	86,000	3,020	225,000	11.2/14.8	208/230-3	905/8	60 ³ / ₁₆	545/8	82.6	1140
DFG0904DL00001S	86,000	3,020	130,000	11.2/14.8	460-3	905/8	60 ³ / ₁₆	545/8	82.6	1120
DFG0904DM00001S	86,000	3,020	180,000	11.2/14.8	460-3	905/8	60 ³ / ₁₆	545/8	82.6	1130
DFG0904DH00001S	86,000	3,020	225,000	11.2/14.8	460-3	905/8	60 ³ / ₁₆	545/8	82.6	1140
DFG0907DL00001S	86,000	3,020	130,000	11.2/14.8	575-3	905/8	60 ³ / ₁₆	545/8	82.6	1120
DFG0907DM00001S	86,000	3,020	180,000	11.2/14.8	575-3	905/8	60 ³ / ₁₆	545/8	82.6	1130
DFG0907DH00001S	86,000	3,020	225,000	11.2/14.8	575-3	90%	60 ³ / ₁₆	545/8	82.6	1140
DFG1023DL00001S	97,000	3,230	130,000	11.2/14.8	208/230-3	90%	60 ³ / ₁₆	545/8	82.6	1140
DFG1023DM00001S	97,000	3,230	180,000	11.2/14.8	208/230-3	905/8	60 ³ / ₁₆	545/8	82.6	1150
DFG1023DH00001S	97,000	3,230	225,000	11.2/14.8	208/230-3	905/8	60 ³ / ₁₆	545/8	82.6	1160
DFG1024DL00001S	97,000	3,230	130,000	11.2/14.8	460-3	905/8	60 ³ / ₁₆	545/8	82.6	1140
DFG1024DM00001S	97,000	3,230	180,000	11.2/14.8	460-3	90%	60 ³ / ₁₆	54%	82.6	1150
DFG1024DH00001S	97,000	3,230	225,000	11.2/14.8	460-3	90%	60 3/16	54%	82.6	1160
DFG1027DL00001S	97,000	3,230	130,000	11.2/14.8	575-3	90%	60 ³ / ₁₆	54%	82.6	1140
DFG1027DM00001S	97,000	3,230	180,000	11.2/14.8	575-3	905/8	60 ³ / ₁₆	545/8	82.6	1150
DFG1027DH00001S	97,000	3,230	225,000	11.2/14.8	575-3	905/8	60 ³ / ₁₆	54%	82.6	1160
DFG1203DL00001S	116,000	3,380	130,000	11.2/14.8	208/230-3	90%	60 ³ / ₁₆	545/8	82.6	1199
DFG1203DM00001S	116,000	3,380	180,000	11.2/14.8	208/230-3	905/8	60 ³ / ₁₆	545/8	82.6	1209
DFG1203DH00001S	116,000	3,380	240,000	11.2/14.8	208/230-3	905/8	60 ³ / ₁₆	54%	82.6	1219
DFG1204DL00001S	116,000	3,380	130,000	11.2/14.8	460-3	905/8	60 ³ / ₁₆	545/8	82.6	1199
DFG1204DM00001S	116,000	3,380	180,000	11.2/14.8	460-3	90%	60 ³ / ₁₆	545/8	82.6	1209

Gas/Electric Direct-Drive 7½ to 12½ Tons (cont.)

	Nom	inal Capacit	ties¹	EED /JEED	Voltage-		Dimension	S	Sound Level	Ship Weight
Model	Cooling	CFM	Heating	EER / IEER	Phase	W"	D"	H"	dB(A)	(lbs)
DFG1204DH00001S	116,000	3,380	240,000	11.2/14.8	460-3	90%	60 ³ / ₁₆	545/8	82.6	1219
DFG1207DL00001S	116,000	3,380	130,000	11.2/14.8	575-3	905/8	60 ³ / ₁₆	545/8	82.6	1199
DFG1207DM00001S	116,000	3,380	180,000	11.2/14.8	575-3	90%	60 ³ / ₁₆	545/8	82.6	1209
DFG1207DH00001S	116,000	3,380	240,000	11.2/14.8	575-3	90%	60 ³ / ₁₆	545/8	82.6	1219
DFG1503DL00001S	140,000	4,200	130,000	11/14.2	208/230-3	90%	60 ³ / ₁₆	545/8	86.8	1290
DFG1503DM00001S	140,000	4,200	180,000	11/14.2	208/230-3	90%	60 ³ / ₁₆	545/8	86.8	1300
DFG1503DH00001S	140,000	4,200	240,000	11/14.2	208/230-3	90%	60 ³ / ₁₆	545/8	86.8	1310
DFG1504DL00001S	140,000	4,200	130,000	11/14.2	460-3	90%	60 ³ / ₁₆	545/8	86.8	1290
DFG1504DM00001S	140,000	4,200	180,000	11/14.2	460-3	905/8	60 ³ / ₁₆	545/8	86.8	1300
DFG1504DH00001S	140,000	4,200	240,000	11/14.2	460-3	90%	60 ³ / ₁₆	545/8	86.8	1310
DFG1507DL00001S	140,000	4,200	130,000	11/14.2	575-3	90%	60 ³ / ₁₆	545/8	86.8	1290
DFG1507DM00001S	140,000	4,200	180,000	11/14.2	575-3	90%	60 ³ / ₁₆	545/8	86.8	1300
DFG1507DH00001S	140,000	4,200	240,000	11/14.2	575-3	905/8	60 ³ / ₁₆	545/8	86.8	1310
DFG1503LL00001F	140,000	4,200	130,000	11/14.2	208/230-3	90%	60 ³ / ₁₆	545/8	86.8	1290
DFG1503LM00001F	140,000	4,200	180,000	11/14.2	208/230-3	90%	60 ³ / ₁₆	545/8	86.8	1300
DFG1503LH00001F	140,000	4,200	240,000	11/14.2	208/230-3	90%	60 ³ / ₁₆	545/8	86.8	1310
DFG1504LL00001F	140,000	4,200	130,000	11/14.2	460-3	90%	60 ³ / ₁₆	545/8	86.8	1290
DFG1504LM00001F	140,000	4,200	180,000	11/14.2	460-3	90%	60 ³ / ₁₆	545/8	86.8	1300
DFG1504LH00001F	140,000	4,200	240,000	11/14.2	460-3	90%	60 ³ / ₁₆	545/8	86.8	1310
DFG1507LL00001F	140,000	4,200	130,000	11/14.2	575-3	905/8	60 ³ / ₁₆	545/8	86.8	1290
DFG1507LM00001F	140,000	4,200	180,000	11/14.2	575-3	905/8	60 ³ / ₁₆	54%	86.8	1300
DFG1507LH00001F	140,000	4,200	240,000	11/14.2	575-3	90%	60 ³ / ₁₆	545/8	86.8	1310

¹ BTU/h | Daikin North America LLC reserves the right to discontinue or change at any time specifications or designs without notice or without incurring obligations.

DFG – Base-Efficiency Gas/Electric Direct-Drive15 to 25 Tons





*Complete warranty details available from your local distributor or manufacturer's representative or at www.daikincomfort.com.

The Daikin DFG Commercial Packaged Gas/ Electric Units feature the chlorine-free refrigerant R-410A. Other features include our dual-diameter tubular heat exchanger and a high-efficiency scroll compressor. These units are housed in a heavy-gauge, galvanized-steel cabinet with UV-resistant powderpaint finish.



- » R-410A chlorine-free refrigerant
- » Two (2) single-stage scroll compressors individually circuited
- » Two (2) direct-drive supply fans
- » Copper tube/aluminum fin coils and Micro Channel condensers
- » Wrinkle Bend Technology available on gas heat exchangers
- » 24-volt Electromechanical controls package
- » Dedicated downflow orientation convertible with an adapter.
- » AHRI Certified; ETL Listed
- » Screw on style pressure switches for ease of replacement

Model	Nom	inal Capaci	ties¹	EER / IEER	Voltage-		Dimension	S	Sound Level	Ship Weight
Model	Cooling	CFM	Heating	EEK/IEEK	Phase	W"	D"	H"	dB(A)	(lbs)
DFG1803DL00001S	172,000	5,000	260,000	10.8/14	208/230-3	133 7/8	881/2	51 ² / ₃	80.4	2025
DFG1803DM00001S	172,000	5,000	360,000	10.8/14	208/230-3	133 7/8	881/2	51 ² / ₃	80.4	2025
DFG1803DH00001S	172,000	5,000	400,000	10.8/14	208/230-3	133 7/8	881/2	51 ² / ₃	80.4	2025
DFG1804DL00001S	172,000	5,000	260,000	10.8/14	460-3	133 7/8	881/2	51 ² / ₃	80.4	2025
DFG1804DM00001S	172,000	5,000	360,000	10.8/14	460-3	133 7/8	881/2	51 ² / ₃	80.4	2025
DFG1804DH00001S	172,000	5,000	400,000	10.8/14	460-3	133 7/8	881/2	51 ² / ₃	80.4	2025
DFG1807DL00001S	172,000	5,000	260,000	10.8/14	575-3	133 7/8	881/2	51 ² / ₃	80.4	2025
DFG1807DM00001S	172,000	5,000	360,000	10.8/14	575-3	133 7/8	881/2	51 ² / ₃	80.4	2025
DFG1807DH00001S	172,000	5,000	400,000	10.8/14	575-3	133 7/8	881/2	51 ² / ₃	80.4	2025
DFG2403DL00001S	230,000	6,500	260,000	10.8/14	208/230-3	133 7/8	881/2	51	92.1	2294
DFG2403DM00001S	230,000	6,500	360,000	10.8/14	208/230-3	133 7/8	881/2	51	92.1	2294
DFG2403DH00001S	230,000	6,500	400,000	10.8/14	208/230-3	133 7/8	881/2	51	92.1	2294
DFG2404DL00001S	230,000	6,500	260,000	10.8/14	460-3	133 7/8	881/2	51	92.1	2294
DFG2404DM00001S	230,000	6,500	360,000	10.8/14	460-3	133 7/8	881/2	51	92.1	2294
DFG2404DH00001S	230,000	6,500	400,000	10.8/14	460-3	133 7/8	881/2	51	92.1	2294
DFG2407DL00001S	230,000	6,500	260,000	10.8/14	575-3	133 7/8	881/2	51	92.1	2294
DFG2407DM00001S	230,000	6,500	360,000	10.8/14	575-3	133 7/8	881/2	51	92.1	2294
DFG2407DH00001S	230,000	6,500	400,000	10.8/14	575-3	133 7/8	881/2	51	92.1	2294
DFG3003DL00001S	290,000	8,200	260,000	9.8/13	208/230-3	133 7/8	881/2	51	91.3	2385
DFG3003DM00001S	290,000	8,200	360,000	9.8/13	208/230-3	133 7/8	881/2	51	91.3	2385
DFG3003DH00001S	290,000	8,200	400,000	9.8/13	208/230-3	133 7/8	881/2	51	91.3	2385
DFG3004DL00001S	290,000	8,200	260,000	9.8/13	460-3	133 7/8	881/2	51	91.3	2385
DFG3004DM00001S	290,000	8,200	360,000	9.8/13	460-3	133 7/8	881/2	51	91.3	2385
DFG3004DH00001S	290,000	8,200	400,000	9.8/13	460-3	133 7/8	881/2	51	91.3	2385
DFG3007DL00001S	290,000	8,200	260,000	9.8/13	575-3	133 7/8	881/2	51	91.3	2385
DFG3007DM00001S	290,000	8,200	360,000	9.8/13	575-3	133 7/8	881/2	51	91.3	2385
DFG3007DH00001S	290,000	8,200	400,000	9.8/13	575-3	133 7/8	881/2	51	91.3	2385

¹ BTU/h | Daikin North America LLC reserves the right to discontinue or change at any time specifications or designs without notice or without incurring obligations.





DRG - High-Efficiency Gas/Electric Direct-Drive 3-6 Tons



The Daikin DRG Commercial Packaged Gas/Electric Units feature the chlorine-free refrigerant R-410A. Other features include our dual-diameter tubular heat exchanger and a high-efficiency scroll compressor. These units are housed in a heavy-gauge, galvanized-steel cabinet with UV-resistant powder-paint finish.

- » R-410A chlorine-free refrigerant
- » Two-stage scroll compressor for partial load applications
- » ECM Direct-Drive supply fan
- » Copper tube/aluminum fin coils on condenser and evaporator
- » Wrinkle Bend Technology available on gas heat exchangers
- » 24-volt Electromechanical controls package
- » Easy accessibility using our tool-less filter access
- » Convertible airflow orientation to serve downflow or horizontal applications
- » AHRI Certified; ETL Listed
- » Built to be a direct replacement for most rooftop units without the need of a curb adapter

20-1-1	Nom	inal Capac	ities¹	FED/OFFD	FFD2/CFFD2	Voltage-		Dimensions	S	Sound Level	Ship Weight
Model	Cooling	CFM	Heating	EER/SEER	EER2/SEER2	Phase	W"	D"	H"	dB(A)	(lbs)
DRG0361DL00001S	36,000	1,200	45,000	-	12.1/16.4	208/230-1	74	485/16	39%	75	630
DRG0361DM00001S	36,000	1,200	70,000	-	12.1/16.4	208/230-1	74	485/16	39%	75	630
DRG0361DH00001S	36,000	1,200	115,000	-	12.1/16.4	208/230-1	74	485/16	39%	75	630
DRG0363DL00001S	36,000	1,200	45,000	12.8 / 17	-	208/230-3	74	485/16	39%	75	630
DRG0363DM00001S	36,000	1,200	70,000	12.8 / 17	-	208/230-3	74	485/16	39%	75	630
DRG0363DH00001S	36,000	1,200	115,000	12.8 / 17	-	208/230-3	74	485/16	39%	75	630
DRG0364DL00001S	36,000	1,200	45,000	12.8 / 17	-	460-3	74	485/16	39%	75	630
DRG0364DM00001S	36,000	1,200	70,000	12.8 / 17	-	460-3	74	485/16	39%	75	630
DRG0364DH00001S	36,000	1,200	115,000	12.8 / 17	-	460-3	74	485/16	39%	75	630
DRG0367DL00001S	36,000	1,200	45,000	12.8 / 17	-	575-3	74	485/16	39%	75	630
DRG0367DM00001S	36,000	1,200	70,000	12.8 / 17	-	575-3	74	485/16	39%	75	630
DRG0367DH00001S	36,000	1,200	115,000	12.8 / 17	-	575-3	74	485/16	39%	75	630
DRG0481DL00001S	47,000	1,600	70,000	-	12/16.4	208/230-1	74	485/16	431/2	73	705
DRG0481DM00001S	47,000	1,600	115,000	-	12/16.4	208/230-1	74	485/16	431/2	73	705
DRG0481DH00001S	47,000	1,600	140,000	-	12/16.4	208/230-1	74	485/16	431/2	73	705
DRG0483DL00001S	48,000	1,600	70,000	13 / 17	-	208/230-3	74	485/16	431/2	73	705
DRG0483DM00001S	48,000	1,600	115,000	13 / 17	-	208/230-3	74	485/16	431/2	73	705
DRG0483DH00001S	48,000	1,600	140,000	13 / 17	-	208/230-3	74	485/16	431/2	73	705
DRG0484DL00001S	48,000	1,600	70,000	13 / 17	-	460-3	74	485/16	431/2	73	705
DRG0484DM00001S	48,000	1,600	115,000	13 / 17	-	460-3	74	485/16	431/2	73	705
DRG0484DH00001S	48,000	1,600	140,000	13 / 17	-	460-3	74	485/16	431/2	73	705
DRG0487DL00001S	58,000	1,600	70,000	13 / 17	-	575-3	74	485/16	431/2	73	705
DRG0487DM00001S	58,000	1,600	115,000	13 / 17	-	575-3	74	485/16	431/2	73	705
DRG0487DH00001S	58,000	1,600	140,000	13 / 17	-	575-3	74	485/16	431/2	73	705

¹ BTU/h | Daikin North America LLC reserves the right to discontinue or change at any time specifications or designs without notice or without incurring obligations.



DRG – High-Efficiency Gas/Electric Direct-Drive3 to 6 Tons (cont.)





*Complete warranty details available from your local distributor or manufacturer's representative or at www.daikincomfort.com.

20.00	Nom	inal Capac	cities¹	FFD/CFFB	FFD2/CFF D 2	Voltage-		Dimension	s	Sound Level	Ship Weight
Model	Cooling	CFM	Heating	EER/SEER	EER2/SEER2	Phase	W"	D"	H"	dB(A)	(lbs)
DRG0601DL00001S	58,000	2,000	70,000	-	11.9/16.2	208/230-1	74	485/16	431/2	76	713
DRG0601DM00001S	58,000	2,000	115,000	-	11.9/16.2	208/230-1	74	485/16	431/2	76	713
DRG0601DH00001S	58,000	2,000	140,000	-	11.9/16.2	208/230-1	74	485/16	431/2	76	713
DRG0603DL00001S	60,000	2,000	70,000	12.1 / 16.5	-	208/230-3	74	485/16	431/2	76	713
DRG0603DM00001S	60,000	2,000	115,000	12.1 / 16.5	-	208/230-3	74	485/16	431/2	76	713
DRG0603DH00001S	60,000	2,000	140,000	12.1 / 16.5	-	208/230-3	74	485/16	431/2	76	713
DRG0604DL00001S	60,000	2,000	70,000	12.1 / 16.5	-	460-3	74	485/16	431/2	76	713
DRG0604DM00001S	60,000	2,000	115,000	12.1 / 16.5	-	460-3	74	485/16	431/2	76	713
DRG0604DH00001S	60,000	2,000	140,000	12.1 / 16.5	-	460-3	74	485/16	431/2	76	713
DRG0607DL00001S	60,000	2,000	70,000	12.1 / 16.5	-	575-3	74	485/16	431/2	76	713
DRG060DM00001S	60,000	2,000	115,000	12.1 / 16.5	-	575-3	74	485/16	431/2	76	713
DRG0607DH00001S	60,000	2,000	140,000	12.1 / 16.5	-	575-3	74	485/16	431/2	76	713
					ULN Mo	dels					
DRG0361D600001F	36,000	1,200	60,000	-	12.1/16.4	208/230-1	74	485/16	39%	75	630
DRG0361D800001F	36,000	1,200	80,000	-	12.1/16.4	208/230-1	74	485/16	39%	75	630
DRG0363D600001F	36,000	1,200	60,000	12.8/17	-	208/230-3	74	485/16	39%	75	630
DRG0363D800001F	36,000	1,200	80,000	12.8/17	-	208/230-3	74	485/16	39%	75	630
DRG0364D600001F	36,000	1,200	60,000	12.8/17	-	460-3	74	485/16	39%	75	630
DRG0364D800001F	36,000	1,200	80,000	12.8/17	-	460-3	74	485/16	39%	75	630
DRG0361D100001F	36,000	1,200	100,000	-	12.1/16.4	208/230-1	74	485/16	39%	75	630
DRG0363D100001F	36,000	1,200	100,000	12.8/17	-	208/230-3	74	485/16	39%	75	630
DRG0364D100001F	36,000	1,200	100,000	12.8/17	-	460-3	74	485/16	39%	75	630
DRG0481D800001F	47,000	1,600	80,000	-	12/16.4	208/230-1	74	485/16	431/2	73	705
DRG0483D800001F	48,000	1,600	80,000	13/17	-	208/230-3	74	485/16	431/2	73	705
DRG0484D800001F	48,000	1,600	80,000	13/17	-	460-3	74	485/16	431/2	73	705
DRG0481D100001F	47,000	1,600	100000	-	12/16.4	208/230-1	74	485/16	431/2	73	705
DRG0483D100001F	48,000	1,600	100000	13/17	-	208/230-3	74	485/16	431/2	73	705
DRG0484D100001F	48,000	1,600	100000	13/17	-	460-3	74	485/16	431/2	73	705
DRG0601D800001F	58,000	2000	80,000	-	11.9/16.2	208/230-1	74	485/16	431/2	76	713
DRG0603D800001F	60,000	2000	80,000	12.1/16.5	-	208/230-3	74	485/16	431/2	76	713
DRG0604D800001F	60,000	2000	80,000	12.1/16.5	-	460-3	74	485/16	431/2	76	713
DRG0601D100001F	58,000	2000	100000	-	11.9/16.2	208/230-1	74	485/16	431/2	76	713
DRG0603D100001F	60,000	2000	100000	12.1/16.5	-	208/230-3	74	485/16	431/2	76	713
DRG0604D100001F	60,000	2000	100000	12.1/16.5	-	460-3	74	485/16	431/2	76	713

¹ BTU/h | Daikin North America LLC reserves the right to discontinue or change at any time specifications or designs without notice or without incurring obligations.

Madel	Nom	inal Capaci	ties¹	IEED / EED	V-k Di		Dimension	S	Sound Level	Ship Weight
Model	Cooling	CFM	Heating	IEER / EER	Voltage-Phase	W"	D"	H"	dB(A)	(lbs)
DRG0723DM00001S	72,000	2,400	125,000	17.1/12.1	208/230-3	74	485/16	53¾	81	763
DRG0723DH00001S	72,000	2,400	150,000	17.1/12.1	208/230-3	74	485/16	53¾	81	763
DRG0724DL00001S	72,000	2,400	70,000	17.1/12.1	460-3	74	485/16	53¾	81	763
DRG0724DM00001S	72,000	2,400	125,000	17.1/12.1	460-3	74	485/16	53¾	81	763
DRG0724DH00001S	72,000	2,000	150,000	17.1/12.1	460-3	74	485/16	53¾	81	763
DRG0727DL00001S	72,000	2,400	70,000	17.1/12.1	575-3	74	485/16	53¾	81	763
DRG0727DM00001S	72,000	2,400	125,000	17.1/12.1	575-3	74	485/16	53¾	81	763
DRG0727DH00001S	72,000	2,400	150,000	17.1/12.1	575-3	74	485/16	53¾	81	763

¹ BTU/h | Daikin North America LLC reserves the right to discontinue or change at any time specifications or designs without notice or without incurring obligations.





DRG - High-Efficiency Gas/Electric Direct-Drive 71/2 to 121/2 Tons



The Daikin DRG Commercial Packaged Gas/ Electric feature the chlorine-free refrigerant R-410A. Other features include a high-efficiency scroll compressor and easy access for servicing. These units are housed in a heavy-gauge, galvanized-steel cabinet with UV-resistant powder-paint finish.

- » R-410A chlorine-free refrigerant
- » Dual single-stage scroll compressor for partial load applications
- » ECM Direct-Drive supply fan
- » Copper tube/aluminum fin coils on condenser and evaporator
- » Wrinkle Bend Technology available on gas heat exchangers
- » 24-volt Electromechanical controls package
- » Easy accessibility using our tool-less filter access
- » Convertible airflow orientation to serve downflow or horizontal applications
- » AHRI Certified; ETL Listed
- » Built to be a direct replacement for most rooftop units without the need of a curb adapter

Market	Nom	inal Capaci	ties¹	EED /JEED	Voltage-		Dimension	S	Sound Level	Ship Weight
Model	Cooling	CFM	Heating	EER / IEER	Phase	W"	D"	H"	dB(A)	(lbs)
DRG0903DL000001S	90,000	3,000	130,000	12.2 / 16	208/230-3	93¾	60%	549⁄20	83	1237
DRG0903DM000001S	90,000	3,000	180,000	12.2 / 16	208/230-3	93¾	603/8	549⁄20	83	1247
DRG0903DH000001S	90,000	3,000	225,000	12.2 / 16	208/230-3	93¾	60%	549⁄20	83	1256
DRG0904DL00001S	90,000	3,000	130,000	12.2 / 16	460-3	93¾	60%	549⁄20	83	1237
DRG0904DM00001S	90,000	3,000	180,000	12.2 / 16	460-3	93¾	60%	549⁄20	83	1247
DRG0904DH00001S	90,000	3,000	225,000	12.2 / 16	460-3	93¾	60%	549⁄20	83	1256
DRG0907DL00001S	90,000	3,000	130,000	12.2 / 16	575-3	93¾	60%	549⁄20	83	1237
DRG0907DM00001S	90,000	3,000	180,000	12.2 / 16	575-3	93¾	60%	549⁄20	83	1247
DRG0907DH00001S	90,000	3,000	225,000	12.2 / 16	575-3	93¾	60%	549⁄20	83	1256
DRG1023DL00001S	102,000	3,100	130,000	12.2/17	208/230-3	933/4	60%	549⁄20	80	1248
DRG1023DM00001S	102,000	3,100	180,000	12.2/17	208/230-3	93¾	60%	549⁄20	80	1258
DRG1023DH00001S	102,000	3,100	225,000	12.2/17	208/230-3	93¾	60%	549⁄20	80	1267
DRG1024DL00001S	102,000	3,100	130,000	12.2/17	460-3	93¾	60%	549⁄20	80	1248
DRG1024DM00001S	102,000	3,100	180,000	12.2/17	460-3	93¾	60%	549⁄20	80	1258
DRG1024DH00001S	102,000	3,100	225,000	12.2/17	460-3	93¾	60%	549⁄20	80	1267
DRG1027DL00001S	102,000	3,100	130,000	12.2/17	575-3	93¾	60%	549⁄20	80	1248
DRG1027DM00001S	102,000	3,100	180,000	12.2/17	575-3	93¾	60%	549⁄20	80	1258
DRG1027DH00001S	102,000	3,100	225,000	12.2/17	575-3	93¾	60%	549⁄20	80	1267

¹ BTU/h | Daikin North America LLC reserves the right to discontinue or change at any time specifications or designs without notice or without incurring obligations.



DRG – High-Efficiency Gas/Electric Direct-Drive $7\frac{1}{2}$ to $12\frac{1}{2}$ Tons (cont.)





*Complete warranty details available from your local distributor or manufacturer's representative or at www.daikincomfort.com.

	Nom	inal Capacit	ties¹	EED /JEED	Voltage-		Dimension	s	Sound Level	Ship Weight
Model	Cooling	CFM	Heating	EER / IEER	Phase	W"	D"	H"	dB(A)	(lbs)
DRG1203DL00001S	115,000	3,550	130,000	12.2/17	208/230-3	93¾	60%	54%	82	1267
DRG1203DM00001S	115,000	3,550	180,000	12.2/17	208/230-3	93¾	60%	54%20	82	1277
DRG1203DH00001S	115,000	3,550	240,000	12.2/17	208/230-3	93¾	603/8	54%	82	1290
DRG1204DL00001S	115,000	3,550	130,000	12.2/17	460-3	93¾	603/8	54%	82	1267
DRG1204DM00001S	115,000	3,550	180,000	12.2/17	460-3	93¾	60%	54%20	82	1277
DRG1204DH00001S	115,000	3,550	240,000	12.2/17	460-3	93¾	60%	54%20	82	1290
DRG1207DL00001S	115,000	3,550	130,000	12.2/17	575-3	93¾	60%	54%20	82	1267
DRG1207DM00001S	115,000	3,550	180,000	12.2/17	575-3	93¾	60%	54%20	82	1277
DRG1207DH00001S	115,000	3,550	240,000	12.2/17	575-3	93¾	60%	54%	82	1290
DRG1503DL00001S	137,000	3,800	130,000	11.5/15.5	208/230-3	93¾	603/8	583/5	81	1345
DRG1503DM00001S	137,000	3,800	180,000	11.5/15.5	208/230-3	93¾	60%	58⅓	81	1355
DRG1503DH00001S	137,000	3,800	240,000	11.5/15.5	208/230-3	93¾	60%	58¾	81	1368
DRG1504DL00001S	137,000	3,800	130,000	11.5/15.5	460-3	93¾	60%	58¾	81	1345
DRG1504DM00001S	137,000	3,800	180,000	11.5/15.5	460-3	93¾	60%	58¾	81	1355
DRG1504DH00001S	137,000	3,800	240,000	11.5/15.5	460-3	93¾	60%	54%20	81	1368
DRG1507DL00001S	137,000	3,800	130,000	11.5/15.5	575-3	93¾	60%	58¾	81	1345
DRG1507DM00001S	137,000	3,800	180,000	11.5/15.5	575-3	93¾	603/8	58⅓	81	1355
DRG1507DH00001S	137,000	3,800	240,000	11.5/15.5	575-3	93¾	60%	58 ³ / ₅	81	1368

¹ BTU/h | Daikin North America LLC reserves the right to discontinue or change at any time specifications or designs without notice or without incurring obligations.



DP14CM – Three-Phase Packaged Air Conditioners3 to 5 Tons



The Daikin DP14CM Commercial Packaged Air Conditioner provides energy-efficient cooling and cooling performance in one self-contained unit. This unit uses the chlorine-free refrigerant R-410A. The DP14CM is housed in a heavy-gauge, galvanized-steel cabinet that offers a high-quality, UV-resistant powder-paint finish and allows for a ground-level or rooftop mount.

- » Energy-efficient compressor with internal relief valve
- » Fully charged R-410A system
- » EEM blower motor; PSC blower motor on 3-ton units
- » Copper tube/aluminum fin coils
- » Totally enclosed, permanently lubricated condenser fan motor
- » Electric heat kit available as a field-installed option
- » Convertible airflow horizontal or downflow
- » Louvered condenser coil protection
- » Heavy-gauge galvanized-steel cabinet with attractive nickel gray powder-paint finish
- » Fully insulated air-handling compartment with convenient access panels

Model	Nomina	l Ratings	SEER / EER	Voltage Phase		Dimensions		JD/A\	Ship Weight
Model	Cooling ¹	CFM	SEEN/EEN	Voltage-Phase	W"	D"	H"	dB(A)	(lbs)
DP14CM3643A*	35,000	1,200	14.0 / 11.0	208/230-3	47	51	34¾	80.1	365
DP14CM4843A*	45,500	1,600	14.0 / 11.0	208/230-3	47	51	423/4	81.7	435
DP14CM6043A*	56,000	1,700	14.0 / 11.0	208/230-3	47	51	423/4	80.2	458

¹Tons | Daikin North America LLC reserves the right to discontinue or change at any time specifications or designs without notice or without incurring obligations.



DP14HM - Three-Phase Packaged Heat Pumps3 to 5 Tons



*Complete warranty details available from your local distributor or manufacturer's representative or at www.daikincomfort.com.

The Daikin DP14HM Commercial Packaged Heat Pump provides energy-efficient cooling and heating performance in one self-contained unit. This unit uses the chlorine-free refrigerant R-410A. This unit is housed in a heavy-gauge, galvanized-steel cabinet that offers a high-quality, UV-resistant powder-paint finish and allows for a ground-level or rooftop mount.



- » Energy-efficient compressor with internal relief valve
- » Fully charged with R-410A chlorine-free refrigerant
- » EEM blower motor
- » Copper tube/aluminum fin coil
- » Convertible airflow horizontal or downflow
- » Totally enclosed, permanently lubricated condenser fan motor
- » Electric heat kit available as a field-installed accessory
- » Heavy-gauge galvanized-steel cabinet
- » Attractive nickel gray powder-paint finish
- » Fully insulated blower compartment with convenient access panels
- » Louvered condenser coil protection
- » One footprint; two heights

		Nomina	al Capaciti	es						Dimensions				
Model	Cooling ¹	CFM	Heating CAP 47F btu/hr	Heating CAP 17F btu/hr	SEER / EER	COP-47F	COP-17F	HSPF	Voltage- Phase	W"	D"	H"	dB(A)	Ship Weight (lbs)
DP14HM3643A*	34,400	1,200	33,200	19,000	14.0 / 11.0	3.6	2.2	8	208/230-3	47	51	34¾	81	400
DP14HM4843A*	48,000	1,600	45,500	26,600	14.0 / 11.0	3.6	2.2	8	208/230-3	47	51	423/4	79	475
DP14HM6043A*	58,000	1,850	57,000	31,400	14.0 / 11.0	3.5	2.2	8	208/230-3	47	51	423/4	80	495

¹Tons, 2 BTU/h | Daikin North America LLC reserves the right to discontinue or change at any time specifications or designs without notice or without incurring obligations.



DP14GM / UM - Three-Phase Packaged Gas/Electric3 to 5 Tons



The Daikin DP14GM Commercial Packaged Gas/Electric Units feature the chlorine-free refrigerant R-410A. Other features include our corrosion-resistant tubular heat exchanger and an energy-efficient scroll compressor. These units are housed in a heavy-gauge, galvanized-steel cabinet with UV-resistant powder-paint finish.

- » Energy-efficient compressor with internal relief valve
- » EEM blower motor; PSC blower motor on 3-ton units
- » Durable, corrosion-resistant aluminized-steel tubular heat exchanger
- » Fully charged R-410A system
- » Copper tube/aluminum fin coils
- » Gas valve for natural gas with easy conversion to propane
- » Direct-spark ignition system includes a microprocessor-based control for the entire ignition sequence
- » All blower operation and all safety circuits complete with self-diagnostics
- » All models comply with California Low NO_X standards
- » AHRI Certified; ETL Certified
- » Heavy-gauge, galvanized-steel cabinet with UV-resistant powder-paint finish
- » Fully insulated cabinet
- » One roof curb fits all units

- » One footprint; one height
- » Convenient access panels
- » Fits in a standard-size pick-up truck
- » For installation in California's South Coast Air Quality Management District (SCAQMD) only: This furnace does not meet the SCAQMD Rule 1111 14 ng/J NOx emission limit, and thus is subject to a mitigation fee of up to \$450. This furnace is not eligible for the SCAQMD Clean Air Furnace Rebate Program: www.CleanAirFurnaceRebate.com.

Model	No	Nominal Capacities			Voltage-		Dimension	s	dB(A)	Ship Weight	
Wodel	Cooling ¹	CFM	Heating ²	SEER / EER	Phase	W"	D"	H"	ub(A)	(lbs)	
DP14GM3608043A*	35,000	1,200	80,000	14.0 / 11.0	208/230-3	47	51	343/4	78	480	
DP14GM4808043A*	46,000	1,525	80,000	14.0 / 11.0	208/230-3	47	51	423/4	80	545	
DP14GM6108043A*	56,500	1,750	80,000	14.0 / 11.0	208/230-3	47	51	423/4	80	555	
DP14GM6112043A*	56,500	1,750	120,000	14.0 / 11.0	208/230-3	47	51	423/4	80	565	
				ULN Mod	els						
DP14UM3608043C*	34,200	1,200	80,000	14.0 / 11.0	208/230-3	47	51	343/4	78	520	
DP14UM4808043C*	46,500	1,525	80,000	14.0 / 11.0	208/230-3	47	51	423/4	80	555	
DP14UM6108043C*	56,500	1,750	80,000	14.0 / 11.0	208/230-3	47	51	423/4	78	555	

¹Tons, 2 BTU/h | Daikin North America LLC reserves the right to discontinue or change at any time specifications or designs without notice or without incurring obligations.



DX13SA - 13 SEER Air Conditioners

3 to 5 Tons



*Complete warranty details available from your local distributor or manufacturer's representative or at www.daikincomfort.com.

The Daikin DX13SAThree-Phase Air Conditioner uses the chlorine-free refrigerant R-410A and features operating sound levels that are among the best in the heating and cooling industry. With its 13 SEER rating, the DX13SA will help reduce energy consumption throughout the life of the system compared to lower SEER-rated equipment.



DESIGNED FOR EXCEPTIONAL DURABILITY, ENERGY EFFICIENCY, AND OUTSTANDING PERFORMANCE.

- » R-410A chlorine-free refrigerant
- » Energy-efficient compressor
- » Factory-installed filter drier
- » Copper tube/enhanced aluminum fin coil
- » Complies with ASHRAE Standard 90.1
- » AHRI Certified; ETL Listed
- » Louvered sound control top design
- » Steel louver coil guard
- » Heavy-gauge galvanizedsteel cabinet
- » Attractive nickel gray powder-paint finish
- » Top and side maintenance access
- » Single-panel access to controls with space provided for field-installed accessories

Model	Cooling Capacity	CEED	SEER Voltage-Phase		Dimensions		Servic	e Valve	dB(A)	Ship Weight
Wouei	(BTU/h)	SEEN	Phase	W"	D"	H"	Liquid"	Suction"	ub(A)	(lbs)
DX13SA0363**	36,000	13.0	208/230-3	29"	29	28¾	1∕8	3/4	74	196
DX13SA0364**	36,000	13.0	460-3	29"	29	28¾	1∕8	3/4	74	196
DX13SA0483**	48,000	13.0	208/230-3	29"	29	361/4	7/8	7/8	76	190
DX13SA0484**	48,000	13.0	460-3	29"	29	361/4	1∕8	%	76	189
DX13SA0603**	60,000	13.0	208/230-3	351/2	351/2	381/4	%	%	72	301
DX13SA0604**	60,000	13.0	460-3	351/2	35½	381/4	7∕8	7/8	72	301



DX14XA - 11.2 EER / 15.2 IEER Air Conditioners $7\frac{1}{2}$ & 10 Tons



The Daikin DX14XA Commercial Air Conditioner cabinet features a powder-paint finish over heavy-gauge galvanized steel that provides premium durability and improved UV protection. Designed for ground-level or rooftop mount, the base pan elevates the unit above the slab to provide excellent water drainage and keep the coil away from debris that can collect inside the unit. The unit's attractive louvered metal guard protects the coil from damage and strengthens the unit.

DESIGNED FOR EXCEPTIONAL DURABILITY, ENERGY EFFICIENCY, AND OUTSTANDING PERFORMANCE.

- » R-410A chlorine-free refrigerant
- » Two-stage energy-efficient compressor with internal relief valve
- » High-capacity, steel-cased filter drier
- » High-efficiency copper tube/aluminum fin coil High- and low-pressure switches
- » AHRI Certified: ETL Listed
- » Louvered sound control top design
- » Steel louver coil guard protects coil from damage and adds strength to the unit
- » Bottom pan rails elevate unit above slab
- » Heavy-gauge galvanized-steel cabinet
- » Attractive nickel gray powder-paint finish

Model	Cooling Capacity	EER / IEER	Voltage-Phase		Dimension	S	Servic	e Valve	dB(A)	Ship Weight
Wiodei	(BTU/h)	EEN / IEEN	voilage-Filase	W"	D"	H"	Liquid"	Suction"	ub(A)	(lbs)
DX14XA0903A	90,000	11.2 / 15.2	208/230-3	351/2"	351/2"	411/2"	5/8"	13/8"	83.7	325
DX14XA0904A	90,000	11.2 / 15.2	460-3	351/2"	351/2"	411/2"	5/8"	13/8"	83.7	325
DX14XA1203A	115,000	11.2 / 15.2	208/230-3	351/2"	351/2"	411/2"	5/8"	13/8"	84.7	345
DX14XA1204A	115,000	11.2 / 15.2	460-3	351/2"	351/2"	411/2"	5/8"	13/8"	84.7	340



DZ14SA – 14 SEER Heat Pumps

3 to 5 Tons



*Complete warranty details available from your local distributor or manufacturer's representative or at www.daikincomfort.com.

The Daikin Commercial Heat Pump cabinet features a powder-paint finish over heavy-gauge galvanized steel that provides premium durability and improved UV protection. Designed for ground-level or rooftop mount, the base pan elevates the unit above the slab to provide excellent water drainage and keep the coil away from debris that can collect inside the heat pump. The unit's attractive louvered metal guard protects the coil from damage and strengthens the unit.



DESIGNED FOR EXCEPTIONAL DURABILITY, ENERGY EFFICIENCY, AND OUTSTANDING PERFORMANCE.

- » R-410A chlorine-free refrigerant
- » Energy-efficient scroll compressor
- » Low-pressure switch
- » Liquid refrigerant return protection
- » Factory-installed, bi-flow liquid line filter drier
- » Copper tube/enhanced aluminum fin coil
- » Reliable time-initiated, temperture-terminated defrost control
- » Contactor with lug connection
- » Ground lug connection
- » AHRI Certified; ETL Listed
- » Louvered sound control top design
- » Steel louver coil guard

- » Heavy-gauge galvanized-steel cabinet
- » Attractive nickel gray powder-paint finish
- » Top and side maintenance access
- » Service ports and controls are accessible while unit is operating

Model	Nominal Cap	acities (BTU/h)	SEER	Voltage-Phase		Dimensions		Servic	e Valve	dB(A)	Ship Weight
Wouei	Cooling	Heating	SEEN	Phase	W"	D"	Н"	Liquid"	Suction"	ub(A)	(lbs)
DZ14SA0363**	34,600	32,800	14.0	208/230-3	29	29	321/4	3/8	7∕8	74	232
DZ14SA0364**	34,600	32,800	14.0	460-3	29	29	321/4	3/8	7∕8	74	231
DZ14SA0483**	45,000	44,500	14.0	208/230-3	29	29	341/4	3/8	11//8	76	235
DZ14SA0484**	45,000	44,500	14.0	460-3	29	29	341/4	3/8	11//8	76	234
DZ14SA0603**	56,500	59,000	14.0	208/230-3	35½	35½	341/4	3/8	11//8	75	262
DZ14SA0604**	56,500	59,000	14.0	460-3	35½	35½	341/4	3/8	11//8	75	261



DZ14XA - 11 EER / 14.5 IEER Heat Pumps7½ & 10 Tons



The Daikin DZ14XA Commercial Heat Pump cabinet features a powder-paint finish over heavy-gauge galvanized steel that provides premium durability and improved UV protection. Designed for ground-level or rooftop mount, the base pan elevates the unit above the slab to provide excellent water drainage and keep the coil away from debris that can collect inside the unit. The unit's attractive louvered metal guard protects the coil from damage and strengthens the unit.

DESIGNED FOR EXCEPTIONAL DURABILITY, ENERGY EFFICIENCY, AND OUTSTANDING PERFORMANCE.

- » R-410A chlorine-free refrigerant
- » Two-stage energy-efficient compressor with internal relief valve
- » High-capacity, steel-cased, bi-flow heat pump filter drier
- » Discharge line muffler
- » Liquid refrigerant return protection
- » Check flowrater heating mode expansion device
- » Low-pressure switch
- » Reliable, time-initiated, temperatureterminated defrost control
- » Brass liquid and suction line service valves
- » High-efficiency copper tube/ aluminum fin coil

- » AHRI Certified; ETL Listed
- » Louvered sound control top design
- » Heavy-gauge galvanized-steel cabinet
- » Steel louver coil guard protects coil from damage and adds strength to the unit
- » Attractive nickel gray powder-paint finish

		ing Capacities				FFR /	EER/		Dimensions			e Valve		Ship Weight
Model	Cooling	Heating CAP 47F btu/hr	Heating CAP 17F btu/hr	COP (47F)	COP (17F)	IEER	Voltage-Phase	W"	D"	H"	Liquid"	Suction"	dB(A)	(lbs)
DZ14XA0903A	90,000	78,000	50,000	3.4	2.25	11 / 14.5	208/230	351/2	35½	411/2	5/8"	13/8"	83.3/85.3	355
DZ14XA0904A	90,000	78,000	50,000	3.4	2.25	11 / 14.5	460	351/2	35½	411/2	5/8"	13/8"	83.3/85.4	355
DZ14XA1203A	115,000	97,000	60,000	3.4	2.25	11 / 14.5	208/230	351/2	351/2	411/2	5/8"	13/8"	85.1/86.1	375
DZ14XA1204A	115,000	97,000	60,000	3.4	2.25	11 / 14.5	460	35½	35½	411/2	5/8"	13/8"	85.1/86.1	370



DAX - Multi-Speed Upflow Air Handler71/2 & 10 Tons



*Complete warranty details available from your local distributor or manufacturer's representative or at www.daikincomfort.com.

The Daikin DAX Multi-Speed, Multi-Position Air Handlers are suitable for upflow or left side horizontal installations to accompany your 7½ and 10-ton split-system units. These unit feature a fully insulated fiberglass blanket for quiet, efficient operation.



DESIGNED FOR EXCEPTIONAL DURABILITY, ENERGY EFFICIENCY, AND OUTSTANDING PERFORMANCE.

- » Circuited for use with one (1) 7½-ton or one (1) 10-ton cooling-only or heat pump system. Also circuited for use with two (2) 4-ton or two (2) 5-ton cooling-only units
- » Copper tube/aluminum fin coils
- » TXV control; 7½-ton unit has one (2) thermal expansion valves; 10-ton unit has two (2) thermal expansion valves
- » Draw-thru centrifugal blower is directdriven for quiet, efficient operation
- » Heavy-gauge, reinforced, galvanized-steel cabinet

- » Fully insulated with fiberglass blanket
- » Horizontal and vertical condensate pans
- » Built-in filter rack (2" filter included)
- » Entry on top of panel for both low and high voltages
- » Removable access panels make servicing of unit faster and easier

	Nominal			CFM Voltage-			S	Servic	e Valve	Ship Weight
Model	Cooling (BTU/h)	Heat (kW)	@ 0.3" ESP	Phase Phase	W"	D"	H"	Liquid"	Suction"	(11.)
DAX09043	90,000	15, 20, 30	3,000	208/240-3	481/8	24	601/2	3/8"	11/8"	430
DAX09044	90,000	15, 20, 30	3,000	460-3	481/8	24	601/2	3/8"	11/8"	430
DAX12043	120,000	15, 20, 30	4,000	208/240-3	481/8	24	601/2	3/8"	11/8"	430
DAX12044	120,000	15, 20, 30	4,000	460-3	481/8	24	601/2	3/8"	11/8"	430

^{*}For two refrigerant lines



Controls, Thermostats and **Sensors**

Field Accessory part number	Description	Fits Model Size	Field- Installed	Factory- Installed	Operating Weight, lb
	Thermostats, Sensors and Accessories				
DT4272C	Comm Touch Digital Stat w/ Wi-Fi 4h/2c	3-25 ton	√		1
DT4273C	Comm Touch Digital Stat w/Wi-Fi & Humidity Control 4h/2cc	3-25 ton	√		1
PSPAC-WS	Remote indoor sensor	3-25 ton	√		1
250803400	AppStat™ RTU 2H/2C Econ	3-25 ton	√		1
250803600	AppStat™ HPU 3H/2C Econ (Heat Pump)	3-25 ton	√		1
D4271C	4h/2c Commercial 7day Programmable Wi-Fi Capable thermostat	3-25 ton	$\sqrt{}$		1
D4272C	4h/2c Commercial 7day Programmable Wi-Fi Capable Hum/dehum thermostat	3-25 ton	√		1
C7232A1024	CO ₂ Sensor (Wall Mtd)	3-25 ton			1
C7232B1022	CO ₂ Sensor (Duct Mtd)	3-25 ton	√		1
D2270C	Mini Wi-Fi Thermostat	3-25 ton	√		1
TSTATD2152-2	Value Series 2h/1c 5+2 prgm (Heat Pump)	3-25 ton	√		1
TSTATD2100-2	Value Series 2h/1c No prgm (Heat Pump)	3-25 ton	√		1
TSTATD1100-2	Value Series 1h/1c No prgm	3-25 ton	√		1
TSTATD1152-2	Value Series 1h/1c 5+2 prgm	3-25 ton	√		1
PSPAC-AW	Add-A-Wire	3-25 ton	√		1
PSPAC-2W	2-Wire Kit	3-25 ton	√		1
PSPAC-OS	Wired Indoor / Outdoor Remote Sensor	3-25 ton	√		1
PSPAC-DS	Wired Duct Sensor	3-25 ton	√		1
PSPAC-WFMS	Wireless Wi-Fi Mini Sensor	3-25 ton	√		1
PSPAC-LR	Lock Ring for Premium Commercial Thermostats	3-25 ton	√		1
PSPAC-PWF	Wi-Fi Module	3-25 ton	√		1
PSPAC-WP	Wall Plate - Premium & Value Series	3-25 ton	√		1
PSPAC-WPT	Wall Plate Color Touch Screen	3-25 ton	√		1
PSPAC-WPM-S	Wall Plate Premium Mini - Small	3-25 ton	√		1
PSPAC-WPM-M	Wall Plate Premium Mini - Medium	3-25 ton	√		1
PSPAC-WPM-L	Wall Plate Premium Mini - Large	3-25 ton	√		1
C7400S1000	Differential Enthalpy Sensor	3-25 ton	√		1
	DDC Controls and Sensors		1		
0130M00584	DDC Lonworks® Comm Card	3-25 ton	√		1
0130L00220	DDC Duct Mounted Co ₂ Sensor	3-25 ton	√		1
0130L00221	DDC Space Enthalpy Sensor Duct Mounted	3-25 ton	√		1
0130L00222	DDC Dry-Bulb Sensor 4" Duct Mounted	3-25 ton	√		1
0130L00223	DDC Od Enthalpy Sensor	3-25 ton	√		1
0130L00224	DDC Space Enthalpy Sensor Wall Mounted	3-25 ton	√		1
0130L00225	DDC Space Co ₂ Sensor Wall Mounted	3-25 ton	√		1
0130L00226	DDC Space Dry-Bulb Sensor Wall Mounted	3-25 ton	√		1
0130L00228	DDC Dry-Bulb Sensor 8" Duct Mounted	3-25 ton	√		1
0270L02252	DDC Low-Leak (Title 24) Downflow Economizer w/ Dry-bulb Sensor	15-25 ton	√		281
DLAKT23	DDC Low Ambient Kit 230v	15-20 ton	√		32
DLAKT24	DDC Low Ambient Kit 460v	15-20 ton	√		32
DLAKT25	DDC Low Ambient Kit 575v	15-20 ton	√		32
LAKT300DDC	DDC Low Ambient Kit	25 ton	√		32
3PMNDK03	Phase Monitor DDC Assy	15-25 ton	√ √		2

Curbs and Restraints Clips

Field Accessory part number	Description	Fits Model Size	Field- Installed	Factory- Installed	Operating Weight, Ib
	Curbs				
0221L00014	Roof Curb 14" Tall, Knocked Down	3-6 ton	√		80
0221L00019	Roof Curb 14" Tall Seismic with Hold Down Brackets, Knocked Down	3-6 ton	√		102
0221L00020	Roof Curb 14" Tall Wind-Rated Hurricane with Hold Down Brackets, Welded	3-6 ton	√		140
0221L00015	Roof Curb 24" Tall, Knocked Down	3-6 ton	√		109
0270L01153	Roof Curb 14" Tall, Knocked Down	7.5-12.5 ton	√		116
0221L00017	14" Tall Seismic Curb	7.5-12.5 ton	√		120
0221L00018	14" Tall Wind-Rated/Hurricane Curb	7.5-12.5 ton	√		160
0270L01154	Roof Curb 24" Tall, Knocked Down	7.5-12.5 ton	√		174
14CURB180300	14" Roof Curb	15-25 tons	√		285
18CURB180300	18" Roof Curb	15-25 tons	√		315
24CURB180300	24" Roof Curb	15-25 tons	√		360
HZCURB180300EDR	Horizontal Curb End Discharge Roofed In	15-25 tons	√		950
HZCURB180300NSR	Horizontal Curb Non-Service Side Discharge Roofed In	15-25 tons	√		950
HZCURB180300SSR	Horizontal Curb Service Side Discharge Roofed In	15-25 tons	√		950
HZCURB180300EDS	Horizontal Curb End Discharge Slab Mount	15-25 tons	√		850
HZCURB180300NSS	Horizontal Curb Non-Service Side Discharge Slab Mount	15-25 tons	√		850
HZCURB180300SSS	Horizontal Curb Service Side Discharge Slab Mount	15-25 tons	√		850
SHZRETPNL180300	Horizontal Return Panel	15-25 tons	√		50
	Restraint Clips	·		·	
0270L01261	Hold Down Bracket Kit	3-6 ton	√		8
0270L01250	Hold Down Bracket Kit for Daikin Roof curb	3-6 ton	√		8
0270L01262	Hold Down Bracket Kit	7.5-12.5 ton	√		8
0270L01251	Hold Down Bracket Kit for Daikin Roof curb	7.5-12.5 ton	√		8
GHRC-180300	Hurricane Restraint Clips	15-25 tons	√		2



Economizers

Field Accessory part number	Description	Fits Model Size	Field- Installed	Factory- Installed	Operating Weight, Ib
	Downflow Low Leak Economizers				
0270L01156	Downflow Economizer Standard Low-Leak JADE® Dry-Bulb	3-6 ton	√	√	65
0270L01753	Downflow Economizer Standard Low-Leak JADE Ethalpy Sensor	3-6 ton	√	√	65
0270L01754	Downflow Economizer Standard Low-Leak JADE Enthalpy Sensor	7.5-12.5 ton	√	√	103
0270L01123	Downflow Economizer Standard Low-Leak JADE Dry-Bulb	7.5-12.5 ton	√	√	103
0270L02330	Low-Leak (Title 24) Downflow Economizer w/ Enthalpy Sensor	15-25 tons	√	√	281
0270L02333	Economizer Hood for 0270L02330	15-25 tons	√		-
	Downflow Ultra Low Leak Economizers				
0270L01755	Downflow Economizer Ultra Low-Leak (Title 24) JADE Ethalpy Sensor	3-6 ton	√	√	65
0270L01158	Downflow Economizer Ultra Low-Leak (Title 24) JADE Dry-Bulb	3-6 ton	√	√	65
0270L01756	Downflow Economizer Ultra Low-Leak (Title 24) JADE Enthalpy Sensor	7.5-12.5 ton	√	√	103
0270L01125	Downflow Economizer Ultra Low-Leak (Title 24) JADE Dry-Bulb	7.5-12.5 ton	√	√	103
GHRC-180300	Hurricane Restraint Clips	15-25 tons	√		2
	Horizontal Low Leak Economizers				
SHZECNJ180300B	Low-Leak (Title 24) Internal Horizontal Economizer w/ Enthalpy Sensor	15-25 tons	√		416
	Horizontal Ultra Low Leak Economizers				
0270L01163	Horizontal Economizer Ultra Low-Leak (Title 24) JADE Dry-Bulb, 39" cabinet	3-5 ton	√		88
0270L01759	Horizontal Economizer Ultra Low-Leak (Title 24) JADE Enthalpy Sensor, 39" cabinet	3-5 ton	√		88
0270L01598	Horizontal Economizer Ultra Low-Leak (Title 24) JADE Dry-Bulb, 43" cabinet	6 ton	√		88
0270L01757	Horizontal Economizer Ultra Low-Leak (Title 24) JADE Enthalpy Sensor, 43" cabinet	6 ton	√		88
0270L01600	Horizontal Economizer Ultra Low-Leak (Title 24) JADE Dry-Bulb, 53" cabinet	6 ton	√		88
0270L01758	Horizontal Economizer Ultra Low-Leak (Title 24) JADE Enthalpy Sensor, 53" cabinet	6 ton	√		88
0270L01760	Horizontal Economizer Ultra Low-Leak (Title 24) JADE Enthalpy Sensor	7.5-12.5 ton	√		128
0270L01130	Horizontal Economizer Ultra Low-Leak (Title 24) JADE Dry-Bulb	7.5-12.5 ton	√		128
	Downflow (DDC) Low Leak Economizers				
0270L01157	DDC Downflow Economizer Standard Low-Leak Dry-Bulb	3-6 ton	√	√	65
0270L01124	DDC Downflow Economizer Standard Low-Leak Dry-Bulb	7.5-12.5 Ton	√	√	103
	Downflow (DDC) Ultra Low Leak Economizers				
0270L01159	DDC Downflow Economizer Ultra Low-Leak (Title 24) Dry-Bulb	3-6 ton	√	√	65
0270L01126	DDC Downflow Economizer Ultra Low-Leak (Title 24) Dry-Bulb	7.5-12.5 Ton	√	√	103
	Horizontal (DDC) Ultra Low Leak Economizers				
0270L01164	DDC Horizontal Economizer Ultra Low-Leak (Title 24) Dry-Bulb, 39" cabinet	3 ton	√		88
0270L01599	DDC Horizontal Economizer Ultra Low-Leak (Title 24) Dry-Bulb, 43" cabinet	4-5 ton	√		88
0270L01601	DDC Horizontal Economizer Ultra Low-Leak (Title 24) Dry-Bulb, 53" cabinet	6 ton	√		88
0270L01131	DDC Horizontal Economizer Ultra Low-Leak (Title 24) Dry-Bulb Sensor	7.5-12.5 Ton	√		128

Field Accessory part number	Description	Fits Model Size	Field- Installed	Factory- Installed	Operating Weight, Ib
	Power Exhausts 230 Volt				
0270L01167	Power Exhaust Prop Downflow Economizer, 230 V	3-6 ton	√		57
0270L01170	Power Exhaust Prop Horizontal Economizer, 230 V	3-6 ton	√		47
0270L01134	Power Exhaust Prop Downflow Economizer 208/230 V	7.5-12.5 ton	√		94
0270L01137	Power Exhaust Prop Horizontal Economizer 208/230 V	7.5-12.5 ton	√		76
SHPE1803002	Horizontal Power Exhaust 208/230v	15-25 tons	√		200
SPE1803002	Downflow Power Exhaust (208/230v)	15-25 tons	√		98
	Power Exhausts 460 Volt	'	'	,	
0270L01171	Power Exhaust Prop Horizontal Economizer, 460 V	3-6 ton	√		57
0270L01168	Power Exhaust Prop Downflow Economizer, 460 V	3-6 ton	√		47
0270L01135	Power Exhaust Prop Downflow Economizer 460 V	7.5-12.5 ton	√		94
0270L01138	Power Exhaust Prop Horizontal Economizer 460 V	7.5-12.5 ton	√		76
SHPE1803004	Horizontal Power Exhaust 460v	15-25 tons	√		200
SPE1803004	Downflow Power Exhaust (460v)	15-25 tons	√		98
	Power Exhausts 575 Volt	'		,	
SHPE1803007	Horizontal Power Exhaust 575v	15-25 tons	√		200
SPE1803007	Downflow Power Exhaust (575v)	15-25 tons	√		98



Base Efficiency	LACKSM011	LACKSM012	LACKSM013	LACKSM014	LACKSM015	LACKSM016	LACKMD011	LACKMD012	LACKMD013	LACKMD014	LACKMD015	LACKMD016	LACKMD017	LACKMD018	LACKMD019	High Efficiency
DBC/DBG036	B/H/D															DRC/DRG036
DBC/DBG048	B/H/D															DRC/DRG048
DBC/DBG060	В	Н	D													DRC/DRG060
DBC/DBG072	B/H/D															DRC/DRG072
DBC/DBG090							В	Н				D				DRC/DRG090
DBC/DBG102							В	Н				D				DRC/DRG0102
DBC/DBG120							В	Н				D				DRC/DRG0120
DBC/DBG150							В		Н				D			DRC/DRG0150
DBH036				B/H/D												DRH036
DBH048				В	Н	D										DRH048
DBH060				В	Н	D										DRH060
				H/D												DRH072
DBH090											В					
DBH102											В					
DBH120											В					
DBH150										В						
DFC/DFG036	В/Н															
DFC/DFG048	В/Н															
DFC/DFG060	В															
DFC/DFG072	В/Н															
DFC/DFG090														В		
DFC/DFG102														В		
DFC/DFG120														В		
DFC/DFG150														В		
DFH036				В												
DFH048				В												
DFH060				В												
DFH072				В												
DFH090															В	
DFH102															В	
DFH120															В	

B - Base Efficiency

H - High Efficiency without DDC

D - High Efficiency with DDC

	Low Ambient Kits 15-25 Ton Models	
DLAKT23	Low Ambient Kit, 208=230V - non DDC	DB* 15-20 Tons
DLAKT24	Low Ambient Kit, 460V - non DDC	DB* 15-20 Tons
DLAKT25	Low Ambient Kit, 575V - non DDC	DB* 15-20 Tons
DLAKT05	Low Ambient Kit (All Voltages) - non DDC	DB* 25 Tons
DLAKT300	Low Ambient Kit (All Voltages) DDC	DB* 15-25 Tons
LACKLG011	Low Ambient Kit (All Voltages)	DF* 15 Tons
LACKLG012	Low Ambient Kit (All Voltages)	DF* 20 Tons
LACKLG013	Low Ambient Kit (All Voltages)	DF* 25 Tons

Electrical Heat Kit – DB and DR Models

Field Accessory part number	Description	Fits Model Size	Field- Installed	Factory- Installed	Operating Weight, Ib
	208/230 Volt Single Phase	'			
EHXD-1S05	Electric Heater, Direct Drive, 208-230V, 1PH, 5kW	3-5 ton	√	√	
EHXD-1S10	Electric Heater, Direct Drive, 208-230V, 1PH, 10kW	3-5 ton	√	√	
EHXD-1S16	Electric Heater, Direct Drive, 208-230V, 1PH, 15kW	3 ton	√	√	
EHXD-1S15	Electric Heater, Direct Drive, 208-230V, 1PH, 15kW	4-5 ton	√	√	
EHXD-1S22	Electric Heater, Direct Drive, 208-230V, 1PH, 20kW	4-5 ton	√	√	
EHXD-1S06	Electric Heater, Direct Drive, 208-230V, 1PH, 5kW	5 ton	√		
EHXD-1S11	Electric Heater, Direct Drive, 208-230V, 1PH, 10kW	5 ton	√		
EHXD-1S17	Electric Heater, Direct Drive, 208-230V, 1PH, 15kW	5 ton	√		
EHXD-1S23	Electric Heater, Direct Drive, 208-230V, 1PH, 20kW	5 ton	√		
	208/230 Volt Three Phase (Direct Drive)	'		,	,
EHXD-3S06	Electric Heater, Direct Drive, 208-230V, 3PH, 5kW	5 ton	√		
EHXD-3S11	Electric Heater, Direct Drive, 208-230V, 3PH, 10kW	5 ton	√		
EHXD-3S17	Electric Heater, Direct Drive, 208-230V, 3PH, 15kW	5 ton	√		
EHXD-3S23	Electric Heater, Direct Drive, 208-230V, 3PH, 20kW	5 ton	√		
EHXD-3S05	Electric Heater, Direct Drive, 208-230V, 3PH, 5kW	3-5 ton	√	√	
EHXD-3S10	Electric Heater, Direct Drive, 208-230V, 3PH, 10kW	3-5 ton	√	√	
EHXD-3S16	Electric Heater, Direct Drive, 208-230V, 3PH, 15kW	3 ton	√	√	
EHXD-3S15	Electric Heater, Direct Drive, 208-230V, 3PH, 15kW	4-5 ton	√	√	
EHXD-3S22	Electric Heater, Direct Drive, 208-230V, 3PH, 20kW	4-5 ton	√	√	
EHXD-3S20	Electric Heat Kit, 20 KW - 240V - 3PH	5-6 ton	√		
EHXD-3S21	Electric Heat Kit, 20 KW - 240V - 3PH	4&6 ton	√		
EHXD-3S30	Electric Heat Kit, 30 KW - 240V - 3PH	6 ton	√		
EHXD-3S31	Electric Heat Kit, 30 KW - 240V - 3PH	6 ton	√		
EHXD-3M10	Electric Heat Kit , 10 KW - 240V - 3PH	7.5-12.5 Ton	√		
EHXD-3M15	Electric Heat Kit , 15 KW - 240V - 3PH	7.5-12.5 Ton	√		
EHXD-3M20	Electric Heat Kit , 20 KW - 240V - 3PH	7.5-12.5 Ton	√		
EHXD-3M30	Electric Heat Kit , 30 KW - 240V - 3PH	7.5-12.5 Ton	√		
EHXD-3M45	Electric Heat Kit , 45 KW - 240V - 3PH	7.5-12.5 Ton	√		
	460 Volt Three Phase (Direct Drive)				
EHXD-4S06	Electric Heater, Direct Drive, 460V, 3PH, 5kW	5 ton	$\sqrt{}$		
EHXD-4S11	Electric Heater, Direct Drive, 460V, 3PH, 10kW	5 ton	√		
EHXD-4S17	Electric Heater, Direct Drive, 460V, 3PH, 15kW	5 ton	√		
EHXD-4S23	Electric Heater, Direct Drive, 460V, 3PH, 20kW	5 ton	√		
EHXD-4S05	Electric Heat Kit, 5 KW - 480V - 3PH	3-6 ton	√		
EHXD-4S10	Electric Heat Kit, 10 KW - 480V - 3PH	3-6 ton	√		
EHXD-4S15	Electric Heat Kit, 15 KW - 480V - 3PH	3-6 ton	√		



Electrical Heat Kit – DB and DR Models (cont.)

Field Accessory part number	Description	Fits Model Size	Field- Installed	Factory- Installed	Operating Weight, Ib
	460 Volt Three Phase (Direct Drive)				
EHXD-4S16	Electric Heat Kit, 15 KW - 480V - 3PH	3 ton	√		
EHXD-4S20	Electric Heat Kit, 20 KW - 480V - 3PH	5-6 ton	√		
EHXD-4S21	Electric Heat Kit, 20 KW - 480V - 3PH	4&6 ton	√		
EHXD-4S22	Electric Heat Kit, 20 KW - 480V - 3PH	4-5 ton	√		
EHXD-4S30	Electric Heat Kit, 30 KW - 480V - 3PH	6 ton	√		
EHXD-4S31	Electric Heat Kit, 30 KW - 480V - 3PH	6 ton	√		
EHXD-4M10	Electric Heat Kit , 10 KW - 480V - 3PH	7.5-12.5 Ton	√		
EHXD-4M15	Electric Heat Kit , 15 KW - 480V - 3PH	7.5-12.5 Ton	√		
EHXD-4M20	Electric Heat Kit , 20 KW - 480V - 3PH	7.5-12.5 Ton	√		
EHXD-4M30	Electric Heat Kit , 30 KW - 480V - 3PH	7.5-12.5 Ton	√		
EHXD-4M45	Electric Heat Kit , 45 KW - 480V - 3PH	7.5-12.5 Ton	√		
EHXD-4M60	Electric Heat Kit , 60 KW - 480V - 3PH	10-12.5 Ton	√		
	575 Volt Three Phase (Direct Drive)	'			
EHXD-7S06	Electric Heater, Direct Drive, 575V, 3PH, 5kW	5 ton	√		
EHXD-7S11	Electric Heater, Direct Drive, 575V, 3PH, 10kW	5 ton	√		
EHXD-7S17	Electric Heater, Direct Drive, 575V, 3PH, 15kW	5 ton	√		
EHXD-7S23	Electric Heater, Direct Drive, 575V, 3PH, 20kW	5 ton	√		
EHXD-7S05	Electric Heat Kit, 5 KW - 600V - 3PH	3-6 ton	√		
EHXD-7S10	Electric Heat Kit, 10 KW - 600V - 3PH	3-6 ton	√		
EHXD-7S15	Electric Heat Kit, 15 KW - 600V - 3PH	3-6 ton	√		
EHXD-7S16	Electric Heat Kit, 15 KW - 600V - 3PH	3 ton	√		
EHXD-7S20	Electric Heat Kit, 20 KW - 600V - 3PH	5-6 ton	√		
EHXD-7S21	Electric Heat Kit, 20 KW - 600V - 3PH	4&6 ton	√		
EHXD-7S22	Electric Heat Kit, 20 KW - 600V - 3PH	4-5 ton	√		
EHXD-7S30	Electric Heat Kit, 30 KW - 600V - 3PH	6 ton	√		
EHXD-7S31	Electric Heat Kit, 30 KW - 600V - 3PH	6 ton	√		
EHXD-7M10	Electric Heat Kit , 10 KW - 600V - 3PH	7.5-12.5 Ton	√		
EHXD-7M15	Electric Heat Kit , 15 KW - 600V - 3PH	7.5-12.5 Ton	√		
EHXD-7M20	Electric Heat Kit , 20 KW - 600V - 3PH	7.5-12.5 Ton	√		
EHXD-7M30	Electric Heat Kit , 30 KW - 600V - 3PH	7.5-12.5 Ton	√		
EHXD-7M45	Electric Heat Kit , 45 KW - 600V - 3PH	7.5-12.5 Ton	√		
EHXD-7M60	Electric Heat Kit , 60 KW - 600V - 3PH	10-12.5 Ton	√		

Field Accessory part number	Description	Fits Model Size	Field- Installed	Factory- Installed	Operating Weight, Ib
	208/230 Volt Single Phase AC				
EHXD-1S06	Electric Heater, Direct Drive, 208-230V, 1PH, 5kW	3-5 ton	$\sqrt{}$	√	
EHXD-1S11	Electric Heater, Direct Drive, 208-230V, 1PH, 10kW	3-5 ton	$\sqrt{}$	√	
EHXD-1S17	Electric Heater, Direct Drive, 208-230V, 1PH, 15kW	3-5 ton	$\sqrt{}$	√	
EHXD-1S23	Electric Heater, Direct Drive, 208-230V, 1PH, 20kW	4-5 ton	√	√	
	208/230 Volt Single Phase HP	'		,	
EHXD-1S05A	Electric Heater, Direct Drive, 208-230V, 1PH, 5kW	3-6 ton			
EHXD-1S10A	Electric Heater, Direct Drive, 208-230V, 1PH, 10kW	3-6 ton			
EHXD-1S15A	Electric Heater, Direct Drive, 208-230V, 1PH, 15kW	3-6 ton			
EHXD-1S20A	Electric Heater, Direct Drive, 208-230V, 1PH, 20kW	4-6 ton			
	208/230 Volt Three Phase AC	,		,	
EHXD-3S06	Electric Heater, Direct Drive, 208-230V, 3PH, 5kW	3-5 ton			
EHXD-3S11	Electric Heater, Direct Drive, 208-230V, 3PH, 10kW	3-5 ton			
EHXD-3S17	Electric Heater, Direct Drive, 208-230V, 3PH, 15kW	3-5 ton			
EHXD-3S23	Electric Heater, Direct Drive, 208-230V, 3PH, 20kW	4-5 ton			
EHXD-3S32	Electric Heater, Direct Drive, 208-230V, 3PH, 30kW	6 ton			
EHXD-3M15	Electric Heater, Direct Drive, 208-230V, 3PH, 15kW	7.5-12.5 ton			
EHXD-3M30	Electric Heater, Direct Drive, 208-230V, 3PH, 30kW	7.5-12.5 ton			
EHXD-3M45	Electric Heater, Direct Drive, 208-230V, 3PH, 45kW	7.5-12.5 ton			
EHX-3L30	Electric Heater, Direct Drive, 208-230V, 3PH, 30kW	15-25 ton			
EHX-3L45	Electric Heater, Direct Drive, 208-230V, 3PH, 45kW	15-25 ton			
EHX-3L60	Electric Heater, Direct Drive, 208-230V, 3PH, 60kW	15-25 ton			
	208/230 Volt Three Phase HP	'		,	
EHXD-3S05A	Electric Heater, Direct Drive, 208-230V, 3PH, 5kW	3-6 ton			
EHXD-3S10A	Electric Heater, Direct Drive, 208-230V, 3PH, 10kW	3-6 ton			
EHXD-3S15A	Electric Heater, Direct Drive, 208-230V, 3PH, 15kW	3-6 ton			
EHXD-3S20A	Electric Heater, Direct Drive, 208-230V, 3PH, 20kW	4-6 ton			
EHXD-3S30A	Electric Heater, Direct Drive, 208-230V, 3PH, 30kW (Std Static Only)	6 ton			
EHXD-3S30B	Electric Heater, Direct Drive, 208-230V, 3PH, 30kW (High static Only)	6 ton			
EHXD-3M15	Electric Heater, Direct Drive, 208-230V, 3PH, 15kW	7.5-12.5 ton			
EHXD-3M30	Electric Heater, Direct Drive, 208-230V, 3PH, 30kW	7.5-12.5 ton			
EHXD-3M45	Electric Heater, Direct Drive, 208-230V, 3PH, 45kW	7.5-12.5 ton			
	460 Volt Three Phase AC	·			
EHXD-4S06	Electric Heater, Direct Drive, 460V, 3PH, 5kW	3-5 ton			
EHXD-4S11	Electric Heater, Direct Drive, 460V, 3PH, 10kW	3-5 ton			
EHXD-4S17	Electric Heater, Direct Drive, 460V, 3PH, 15kW	3-5 ton			
EHXD-4S23	Electric Heater, Direct Drive, 460V, 3PH, 20kW	4-5 ton			
EHXD-4S32	Electric Heater, Direct Drive, 460V, 3PH, 30kW	6 ton			
EHXD-4M15	Electric Heater, Direct Drive, 460V, 3PH, 15kW	7.5-12.5 ton			
EHXD-4M30	Electric Heater, Direct Drive, 460V, 3PH, 30kW	7.5-12.5 ton			
EHXD-4M45	Electric Heater, Direct Drive, 460V, 3PH, 45kW	7.5-12.5 ton			



Electrical Heat Kit – DF Models (cont.)

Field Accessory part number	Description	Fits Model Size	Field- Installed	Factory- Installed	Operating Weight, Ib
	460 Volt Three Phase HP	'			
EHXD-4S05A	Electric Heater, Direct Drive, 460V, 3PH, 5kW	3-6 ton			
EHXD-4S10A	Electric Heater, Direct Drive, 460V, 3PH, 10kW	3-6 ton			
EHXD-4S15A	Electric Heater, Direct Drive, 460V, 3PH, 15kW	3-6 ton			
EHXD-4S20A	Electric Heater, Direct Drive, 460V, 3PH, 20kW	4-6 ton			
EHXD-4S30A	Electric Heater, Direct Drive, 460V, 3PH, 30kW (Std Static Only)	6 ton			
EHXD-4S30B	Electric Heater, Direct Drive, 460V, 3PH, 30kW (High static Only)	6 ton			
EHXD-4M15	Electric Heater, Direct Drive, 460V, 3PH, 15kW	7.5-12.5 ton			
EHXD-4M30	Electric Heater, Direct Drive, 460V, 3PH, 30kW	7.5-12.5 ton			
EHXD-4M45	Electric Heater, Direct Drive, 460V, 3PH, 45kW	7.5-12.5 ton			
	575 Volt Three Phase AC	·			
6000-147-606	Electric Heater, Direct Drive, 575V, 3PH, 5kW	3-5 ton			
6000-147-611	Electric Heater, Direct Drive, 575V, 3PH, 10kW	3-5 ton			
6000-151-617	Electric Heater, Direct Drive, 575V, 3PH, 15kW	3-5 ton			
6000-151-623	Electric Heater, Direct Drive, 575V, 3PH, 20kW	4-5 ton			
6000-151-632	Electric Heater, Direct Drive, 575V, 3PH, 30kW	6 ton			
EHXD-7M15	Electric Heater, Direct Drive, 575V, 3PH, 15kW	7.5-12.5 ton			
EHXD-7M30	Electric Heater, Direct Drive, 575V, 3PH, 30kW	7.5-12.5 ton			
EHXD-7M45	Electric Heater, Direct Drive, 575V, 3PH, 45kW	7.5-12.5 ton			
EHX-7L30	Electric Heater, Direct Drive, 575V, 3PH, 30kW	15-25 ton			
EHX-7L45	Electric Heater, Direct Drive, 575V, 3PH, 45kW	15-25 ton			
EHX-7L60	Electric Heater, Direct Drive, 575V, 3PH, 60kW	15-25 ton			
	575 Volt Three Phase HP				
EHXD-7S05A	Electric Heater, Direct Drive, 575V, 3PH, 5kW	3-6 ton			
EHXD-7S10A	Electric Heater, Direct Drive, 575V, 3PH, 10kW	3-6 ton			
EHXD-7S15A	Electric Heater, Direct Drive, 575V, 3PH, 15kW	3-6 ton			
EHXD-7S20A	Electric Heater, Direct Drive, 575V, 3PH, 20kW	4-6 ton			
EHXD-7S30A	Electric Heater, Direct Drive, 575V, 3PH, 30kW (Std Static Only)	6 ton			
EHXD-7S30B	Electric Heater, Direct Drive, 575V, 3PH, 30kW (High static Only)	6 ton			
EHXD-7M15	Electric Heater, Direct Drive, 575V, 3PH, 15kW	7.5-12.5 ton			
EHXD-7M30	Electric Heater, Direct Drive, 575V, 3PH, 30kW	7.5-12.5 ton			
EHXD-7M45	Electric Heater, Direct Drive, 575V, 3PH, 45kW	7.5-12.5 ton			

	Filter	Sizing Table
Model	Tonnage	Filter Combination
DFC/G	3-5	(2) D
DFC/G	6	(2) A and (2) C
DFC/G	7.5-12.5	(4) D
DFH	3-4	(4) A
DFH	5	(2) A and (2) C
DFH	7.5	(4) B
DFH	8.5-10	(2) D and (2) E
DFH	12.5	(4) D
DFC/G	5	(2) D
DRC/G	3-4	(4) D
DRC/G	5	(2) A and (2) C
DRC/G	6	(4) C
DRC/G	7.5	(4) B
DRC/G	8.5-10	(2) D and (2) E
DRC/G	12.5	(4) E
DRH	3-4	(4) A
DRH	5	(2) A and (2) C
DRH	6	(4) C

Filter Identifier	Field Accessory part number	Description	Field Installed	Factory Installed	Operating Weight, Ib
	High Efficiency Filters N	IERV 8			
А	0160L00268	High Efficiency MERV 8 Air Filter Kit - 14x20x2	√		4
В	0160L00269	High Efficiency MERV 8 Air Filter - 16x25x2	√		4
С	0160L00270	High Efficiency MERV 8 Air Filter Kit - 20x20x2	√		4
D	0160L00271	High Efficiency MERV 8 Air Filter Kit - 20x25x2	√		4
Е	0160L00274	High Efficiency MERV 8 Air Filter - 25x25x2	√		4
	High Efficiency Filters N	IERV 13			
С	0160L00201	High Efficiency MERV 13 Air Filter Kit - 20x20x2	√		4
D	0160L00202	High Efficiency MERV 13 Air Filter Kit - 20x25x2	√		4
А	0160L00204	High Efficiency MERV 13 Air Filter Kit - 14x20x2	√		4
В	0160L00275	High Efficiency MERV 13 Air Filter - 16x25x2	√		4
Е	0160L00277	High Efficiency MERV 13 Air Filter - 25x25x2	√		4



Crankcase Heater Kits

Field Accessory part number	Description	Fits Model Size	Field- Installed	Factory- Installed	Operating Weight, lb
	Crankcase Heater Kits				
HECH36230	Crankcase heater Kit 208/230 V	3 ton	√		1
HECH4860230	Crankcase heater Kit 208/230 V	4-6 ton	√		1
HECH36460	Crankcase heater Kit 460 V	3 ton	√		1
HECH4860460	Crankcase heater Kit 460 V	4-6 ton	√		1
HECH36575	Crankcase heater Kit 575 V	3 ton	√		1
HECH4860575	Crankcase heater Kit 575 V	4-6 ton	√		1
HECH90150230	Crankcase Heater Kit 230V	7.5-12.5 ton	√	√	2
HECH90150460	Crankcase Heater Kit 460V	7.5-12.5 ton	√	√	2
HECH90150575	Crankcase Heater Kit 575V	7.5-12.5 ton	√	√	2

	Hail Guard Sizing Table									
Model	Tonnage	Hail Guard Identifier								
DBC/G	3-5	А								
DFC/G	3-5	А								
DBC/G	6	В								
DFC/G	6	В								
DBC/G	7.5-12.5	D								
DFC/G	7.5-12.5	F								
DBH/DFH	3-4	А								
DBH/DFH	5	В								
DBH/DFH	7.5-10	D								
DBH/DFH	12.5	Е								
DRC/G	3	А								
DRC/G	4-5	В								
DRC/G	6	С								
DRC/G	7.5-10	D								
DRC/G	12.5	E								
DRH	3-5	В								
DRH	6	С								
DFC/G	15-25	G								

Hail Guard Identifier	Field Accessory part number	Description	Field Installed	Factory Installed	Operating Weight, Ib
	Hail Guard Kits				
А	HAILGD036HE	Condenser Coil Hail Guards, 39" cabinet	√	$\sqrt{}$	
В	HAILGD048060HE	Condenser Coil Hail Guards, 43" cabinet	√	√	
С	HAILGD072HE	Condenser Coil Hail Guards, 53" cabinet	√	√	
D	HAILGD090120HE	Condenser Coil Hail Guards	√	√	
E	HAILGD150HE	Condenser Coil Hail Guards	√	√	
F	HAILGD90150BE	Condenser Coil Hail Guards	√	√	
G	HAILGD180300	Condenser Coil Hail Guards	√	√	



Dampers

Field Accessory part number	Description	Fits Model Size	Field- Installed	Factory- Installed	Operating Weight, lb
	Dampers				
0270L01165	2 Position Motorized Damper	3-6 ton	√		40
0270L01166	Manual Outdoor Air Damper	3-6 ton	√		24
0270L01132	2 Position Motorized Damper	7.5-12.5 ton	√		57
0270L01133	Manual Outdoor Air Damper	7.5-12.5 ton	√		41
S25FD180300	25% Manual Fresh Air Damper	15-25 tons	√		34
S25MFD180300	25% Motorized Fresh Air Damper	15-25 tons	√		42
S50MFD180300	50% Motorized Fresh Air Damper	15-25 tons	√		42
SHZE25FD180300	Horizontal Fresh Air Damper 25%	15-25 tons	√		75

Field Accessory part number	Description	Fits Model Size	Field- Installed	Factory- Installed	Operating Weight, Ib
	Concentrics				
0270L01602	Concentric Diffuser 24 x 48 with 16" dia collars	3-6 ton	√		32
0221L00021	24"x48" Step Down Diffuser 16" Round	3-6 ton	V		
0270L01335	Concentric Duct Adaptor Kit for 16" Dia. Duct	3-6 ton	√		28
0270L01603	Concentric Diffuser 24 x 48 with 18" dia collars	3-6 ton	√		35
0221L00022	24"x48" Step Down Diffuser 18" Round	3-6 ton	V		
0270L01338	Concentric Duct Adaptor Kit for 18" Dia. Duct	3-6 ton	√		28
0221L00023	Step Down Diffuser 30 x 48 with 20" Round	7.5/8.5 ton	√		
0221L00011	Concentric Diffuser 30 x 48 with 20" dia collars	7.5/8.5 ton	√		
0270L01336	Concentric adaptor for curb - 20" collar	7.5/8.5 ton	√		40
0221L00012	Concentric Diffuser 36 x 48 with 18 x 28 duct size	10 ton	√		
0221L00024	Concentric Step Down Diffuser 15 x 34 Duct	10 ton	√		
0270L01768	Concentric adaptor for curb - 18 x 28 duct size	10 ton	√		56
0221L00013	Concentric Diffuser 42 x 48 with 18 x 32 duct size	12.5 ton	√		
0221L00025	Concentric Step Down Diffuser 18 x 36 Duct	12.5 ton	√		
0270L01769	Concentric adaptor for curb - 18 x 32 duct size	12.5 ton	√		54
CDK180	Concentric Duct Kit Flush Mount Diffuser	15 tons	√		158
CDK180-530	Concentric Duct Kit Step-Down Diffuser	15 tons	√		
DNSQRRCT180	Concentric Adaptor 15 Ton	15 tons	√		
CDK240	Concentric Duct Kit Flush Mount Diffuser	20 tons	√		197
CDK240-530	Concentric Duct Kit Step-Down Diffuser	20 tons	√		
DNSQRRCT240	Concentric Adaptor 20 Ton	20 tons	√		
CDK300	Concentric Duct Kit Flush Mount Diffuser	25 tons	√		244
CDK300-530	Concentric Duct Kit Step-Down Diffuser	25 tons	√		244
DNSQRRCT300	Concentric Adaptor 25 Ton	25 tons	√		



Misc. Accessories

Field Accessory part number	Description	Fits Model Size	Field- Installed	Factory- Installed	Operating Weight, lb
	Through the Base Kits	<u>'</u>			
TTBCKHE01	Through the Base Gas/Electrical	3-6 ton	√	√	1
TTBCKHE02	Through the Base Connections	7.5-12.5 ton	√	√	1
	3 Phase Monitors 3 Phase Monitors	·			
3PMKP1	Phase Monitor Kit	3-6 ton	$\sqrt{}$	√	2
3PMKP2	Phase Monitor Kit	7.5-12.5 ton	√	√	2
3PMKP3	Phase Monitor Kit	3-6 ton	√	√	2
3PMNDK01	Phase Monitor - Non DDC	15-25 tons	√	√	2
	Condensate Overflow Switch	'		'	
DPOFSK01	Overflow Switch Kit	3-6 ton	√		
DP0FSK02	Drain Pan Overflow Switch Kit	7.5-12.5 Ton	√		
	Freeze Stat	'		'	
FSKT02A	Freeze Stat Kit2	25 tons	√		1
	Duct Mounted Smoke Detectors	'		'	
D4120	Smoke Detector- Duct Mounted	3-25 ton	√		1
D4120W	Smoke Detector- Watertight	3-25 ton	√		1
	High Altitude Kit	'		'	
HAKT036150	High Altitude Kit (Gas only)	3-6 ton	√		1
HAKT036150	High Altitude Kit (Gas only)	7.5-12.5 ton	√		
HA036300	High-Altitude Kit	15-25 tons	√		1
	LP Conversion Kit	'		'	
LPHE-036072	Propane Conversion Kit (Gas only)	3-6 ton	√		1
LPHE-090150	Propane Conversion Kit (Gas only)	7.5-12.5 ton	√		1
LPKT180300A	LP Conversion Kit	15-25 tons	√		1
	Flue Extension Kit	'		'	
HEFLUE036	Flue Extension, 39" cabinet (Gas only)	3-5 ton	√		6
HEFLUE048060	Flue Extension, 43" cabinet (Gas only)	6 ton	√		6
HEFLUE090120	Flue Extension Kit	7.5-12.5 ton	√		
220-GX-03	Flue Extension Kit	15-25 tons	√		5
	Burglar Bars	'			
0270L01232	Burglar bars Inserts	3-6 ton	√		18
0270L01233	Burglar bars Inserts	7.5-12.5 ton	√		28
DNBBS180300	Burglar Bar Sleeves with Supply and Return	15-25 tons	√		60
	Barometric Relief				
SBRD180300	Barometric Relief	15-25 tons	√		30

Packaged UnitsDP14CM/DP14HM

Accessory Item #	Description	Fits Chassis Size
20464501NGK	Horizontal Duct Cover	Medium
20464502NGK	Horizontal Duct Cover	Large
CDK36	Concentric Kit	Medium
CDK4872	Concentric Kit	Large
DDNECNJPCHMM	Downflow Economizer	Medium
DDNECNJPCHML	Downflow Economizer	Large
DDNIFRPCHMM	Downflow Internal Filter Rack	Medium
DDNIFRPCHML	Downflow Internal Filter Rack	Large
DHZECNJPGCHM	Horizontal Economizer	Medium
DHZECNJPGCHL	Horizontal Economizer	Large
DPHFRA	External Horizontal Filter Rack	All Sizes
DDN25FDPGCHMM	25% Manual Downflow Fresh Air Damper	Medium
DDN25FDPGCHML	25% Manual Downflow Fresh Air Damper	Large
DHZ25FDPGCHMM	25% Manual Horizontal Fresh Air Damper	Medium
DHZ25FDPGCHML	25% Manual Horizontal Fresh Air Damper	Large
DDN25MFDPGCHMM	25% Motorized Downflow Fresh Air Damper	Medium
DDN25MFDPGCHML	25% Motorized Downflow Fresh Air Damper	Large
DHZ25MFDPGCHMM	25% Motorized Horizontal Fresh Air Damper	Medium
DHZ25MFDPGCHML	25% Motorized Horizontal Fresh Air Damper	Large
OT/EHR18-60	Outdoor Thermostat & Emergency Heat Relay Kit	All Sizes
OT18-60A	Outdoor Thermostat Kit w/ Lockout Stat	All Sizes
D14CRBPGCHMA	Roof Curb	All Sizes
SQRPG101/102	Square-to-Round Adaptor w/16" Round for Downflow Application	Medium
SQRPG103	Square-to-Round Adaptor w/18" Round for Downflow Application	Large
SQRPGH101/102	Square-to-Round Adaptor w/16" Round for Horizontal Application	Medium
SQRPGH103	Square-to-Round Adaptor w/18" Round for Horizontal Application	Large



Light Commercial Packaged UnitsDP14GM (cont.)

Accessory Item #	Description	Fits Chassis Size
20464501NGK	Horizontal Duct Cover	Medium
20464502NGK	Horizontal Duct Cover	Large
CDK36	Concentric Kit	Medium
CDK4872	Concentric Kit	Large
DDNECNJPGMM	Downflow Economizer	Medium
DDNECNJPGML	Downflow Economizer	Large
DDNIFRPGMM	Downflow Internal Filter Rack (with economizer)	Medium
DDNIFRPGA	Downflow Internal Filter Rack (no economizer)	All Sizes
DHZECNJPGCHM	Horizontal Economizer	Medium
DHZECNJPGCHL	Horizontal Economizer	Large
DPHFRA	External Horizontal Filter Rack	All Sizes
DHZIFRPGCHA	Internal Horizontal Filter Rack	All Sizes
DDN25FDPGCHMM	25% Manual Downflow Fresh Air Damper	Medium
DDN25FDPGCHML	25% Manual Downflow Fresh Air Damper	Large
DHZ25FDPGCHMM	25% Manual Horizontal Fresh Air Damper	Medium
DHZ25FDPGCHML	25% Manual Horizontal Fresh Air Damper	Large
DDN25MFDPGCHMM	25% Motorized Downflow Fresh Air Damper	Medium
DDN25MFDPGCHML	25% Motorized Downflow Fresh Air Damper	Large
DHZ25MFDPGCHMM	25% Motorized Horizontal Fresh Air Damper	Medium
DHZ25MFDPGCHML	25% Motorized Horizontal Fresh Air Damper	Large
HA036300	High-Altitude Kit	All Sizes
LPM-07	LP Conversion Kit (Single-Stage Models)	3 and 4 ton models
LPM-08	LP Conversion Kit (Two-Stage Models)	5 ton models
OTDFPKG-01	Outdoor Thermostat with Housing	All Sizes
D14CRBPGCHMA	Roof Curb	All Sizes
SQRPG101/102	Square-to-Round Adaptor w/16" Round for Downflow Application	Medium
SQRPG103	Square-to-Round Adaptor w/18" Round for Downflow Application	Large
SQRPGH101/102	Square-to-Round Adaptor w/16" Round for Horizontal Application	Medium
SQRPGH103	Square-to-Round Adaptor w/18" Round for Horizontal Application	Large

Split Systems Air Conditioners/Heat Pumps

Air Conditioners

Item#	Description
ABK-20	Anchor Bracket Kit ^
ASC-01	Anti-Short Cycle Kit
FSK01A ¹	Freeze Protection Kit ²
LSK01A ²	Liquid Line Solenoid Kit
LAKT01	Low-Ambient Kit
0163R00002	Crankcase heater
0163R00003	Crankcase heater
0163R00004	Crankcase Heater
OY18-60A	Outdoor Thermostat
TX3N4 ²	TXV Kit
TX5N4 ²	TXV Kit

- ^ Contains 20 brackets; four brackets needed to anchor unit to pad
- 1 Installed on indoor coil
- Field-installed, non-bleed, expansion valve kit Condensing units and heat pumps with reciprocating compressors require the use of start-assist components when used in conjunction with an indoor coil using a non-bleed thermal expansion valve refrigerant metering device or liquid line solenoid kit. The TXV should always be sized based on the tonnage of the outdoor unit.

Heat Pumps

Item#	Description
0130R00000S	Low-pressure Switch Kit
ABK-20	Anchor Bracket Kit ^
ASC-01	Anti-Short Cycle Kit
AFE18-60A	All-fuel Kit
LAKT-01	Low-Ambient Kit
FSK01A ¹	Freeze Protection Kit
OT18-60A ²	Outdoor Thermostat
OT/EHR18-60	Emergency Heat Relay kit
TX3N4 ²	TXV Kit
TX5N4 ²	TXV Kit

- ^ Contains 20 brackets; four brackets needed to anchor unit to pad
- ¹ Installed on indoor coil
- Required for heat pump applications where ambient temperatures fall below 0°F with 50% or higher relative humidity.



Light Commercial Control Options

Compatibility Table

	Controls Products			Packaged									Split								
Series name	Product Name	Part		Air (ir Conditioners		Gas/Electric					leat l	Pump			ir tioners	Heat	Pump			
Series lidille	Frounct Ivallie	Number	DTC	DSC	DCC	DBC	DP14CM	DTG	DSG	DCG	DBG	DP14GM	DTH	DSH	DCH	DBH	DP14HM	DX13SA	DX11TA	DZ14SA	DZ11TA
A C4 - 4TM	AppStat™ RTU 2H/2C Econ	250803400	Х	Х	Х	Х	Х	Х	Х	Х	Х	Х						Х	Х		
AppStat™	AppStat™ RTU 3H/2C Econ	250803600											Х	Х	Х	Х	Х			Х	Х
	Value Series 2h/1c 5+2 prgm HP	TSTATD2152-2											Х	Х	Х	Х	Х			Х	Х
Value Series	Value Series 2h/1c No prgm HP	TSTATD2100-2											Х	Х	Х	Х	Х			Х	Х
value Series	Value Series 1h/1c No prgm	TSTATD1100-2	Х	Х	Х	Х	Х	Х	Х	Х	Х	Х	Х	Х	Х	Х	Х	Х	Х	Х	Х
	Value Series 1h/1c 5+2 prgm	TSTATD1152-2	Х	Х	Х	Х	Х	Х	Х	Х	Х	Х	Х	Х	Х	Х	Х	Х	Х	Х	Х
Premium	4h/2c Commercial 7day Programmable Wi-Fi Capable thermostat	D4271C	Х	Х	Х	Х	Х	Х	Х	Х	Х	Х	Х	Х	Х	Х	Х	Х	Х	Х	х
Series	4h/2c Commercial 7day Programmable Wi-Fi Capable Hum/dehum thermostat	D4272C	Х	Х	Х	Х	Х	Х	Х	Х	Х	Х	Х	Х	Х	Х	Х	Х	Х	Х	Х
ColorTouch	Comm Touch Digital Stat w/ Wi-Fi 4h/2c	DT4272C	Х	Х	Х	Х	Х	Х	Х	Х	Х	Х	Х	Х	Х	Х	Х	Х	Х	Х	Х
Series	Comm Touch Digital Stat w/ Wi-Fi & Humidity Control 4h/2cc	DT4273C	Х	Х	Х	Х	Х	Х	Х	Х	Х	Х	Х	Х	Х	Х	Х	Х	Х	Х	Х
	Wired Indoor Remote Sensor w/Override Button	TSTATDAC-WS	Х	х	Х	Х	Х	Х	Х	Х	Х	Х	х	Х	Х	Х	Х	Х	Х	Х	Х
Accessories	Wired Indoor / Outdoor Remote Sensor	TSTATGTAC-OS	Х	Х	Х	Х	Х	Х	Х	Х	Х	Х	Х	Х	Х	Х	Х	Х	Х	Х	Х
for Premium	Wall Plate	TSTATDAC-WP	Х	Х	Х	Х	Х	Х	Х	Х	Х	Х	Х	Х	Х	Х	Х	Х	Х	Х	Х
series	Lock Ring	TSTATDAC-LR	Х	Х	Х	Х	Х	Х	Х	Х	Х	Х	Х	Х	Х	Х	Х	Х	Х	Х	Х
	Wi-Fi Module	TSTATGAC-VWF	Х	Х	Х	Х	Х	Х	Х	Х	Х	Х	Х	Х	Х	Х	Х	Х	Х	Х	Х
	2-Wire Kit	TSTATGAC-2W	Х	Х	Х	Х	Х	Х	Х	Х	Х	Х	Х	Х	Х	Х	Х	Х	Х	Х	Х
Accessories	Wall Plate Color Touch Screen	TSTATDTAC-WP	Х	Х	Х	Х	Х	Х	Х	Х	Х	Х	Х	Х	Х	Х	Х	Х	Х	Х	Х
for ColorTouch series	Wired Indoor / Outdoor Remote Sensor	TSTATDTAC-OS	Х	Х	Х	Х	Х	Х	Х	Х	Х	Х	Х	Х	Х	Х	Х	Х	Х	Х	Х

Light Commercial Control Options (cont.)



Daikin AppStat™ BACnet™ Thermostat

The thermostats are a field-installed option used with Light Commercial systems – packaged and split rooftop units (RTUs) and heat pumps. The *AppStat* thermostats provide built-in control sequences and a *BACnet* MS/TP connection to integrate with a Building Management System (BMS).

Features

- » Stand-alone operation with built-in control programs and configurations
 - Basic controls: set-points, fan, occupancy, mode
 - Schedule: entire week/weekdays/weekend/ individual days, holidays, set-point hold
 - System control: specific control sequence for RTUs and Heat Pump units
- » Bright, full-color LCD display with five buttons for full configuration
- » Native BACnet application specific controller
 - Time synchronization
 - BACnet MS/TP connection
- » Two level passwords to secure user access and service access
- » Easy wiring and installation with two-piece mechanical design



Daikin ColorTouch Digital Thermostat

Daikin ColorTouch thermostat features a colorful touchscreen thermostat with advanced control capabilities. It provides a Daikin branded SkyPort™ Cloud and application on Desktop, iOS, and Android.

Features

- » Up to 4 Heat & 2 Cool stages
- » Gas/Electric or Heat Pump control
- » Simple as you want operation
- » 365-day calendar for holiday programming
- » Switchable programmable or non-programmable
- » Adjustable timers and deadbands
- » Setpoint limiting
- » Programmable fan
- » Accepts Remote Sensor or Outdoor Sensor
- » Choice of English, Spanish or French
- » Customizable screensaver and wallpaper
- » API for 3rd party monitor and control
- » Wi-Fi built in Free mobile apps available
- » Drop down current weather and forecast screen
- » Title 24 compliant
- » DT4273C also controls humidification and dehumidification



Light Commercial Control Options (cont.)



Daikin Premium Thermostat

The Daikin Premium Thermostat offers simple operation for the most basic users along with the new option of adding connectivity through Wi-Fi. When the optional Wi-Fi module is added to the thermostat, users have the ability to use the free Skyport™ Cloud Services on their mobile devices. The thermostats also have a local API so that they may interface with many of the most popular home automation systems.

Features

- » Programmable
- » OpenADR compatible
- » Title24 Compliant
- » Works with Skyport™ Smartphone App and Amazon Alexa (Optional Wi-Fi module TSTATGAC-VWF required)
- » Language: English, Spanish, and French
- » Customizable service alerts and error messages
- » Switchable manual or auto-changeover
- » Morning, day, evening, and nighttime periods
- » Outdoor sensor ready
- » Service filter reminder
- » UV lamp replacement reminder
- » Aux heat indicator
- » Random start
- » Selectable units: °F/°C
- » Input for condensate overflow sensor dehumidification



Daikin Value Thermostat

Daikin Value Thermostat re designed for homeowners who want the security of having battery back-up power in addition to the system power in an affordable, easy-to-use thermostat with easy-view display.

Features

- » Battery or system powered
- » Extremely simple to operate and features a large, easy to read digital display



What is Daikin VRV?

One Flexible Package

Daikin VRV is a modular, commercially applied air-conditioning and heating system that distributes refrigerant from the outdoor unit to multiple indoor units, providing efficient, comfortable individual user control and reliability in one flexible package.

Daikin VRV systems provide advanced solutions for almost any large residential to commercial application. Available in air-cooled or water-cooled solutions and heat recovery or heat pump systems, VRV provides advanced heating and cooling options with individual zone control for both open plan and tightly grouped applications.

VRV is built upon 5 basic "Building Blocks" — Outdoor Unit, Indoor Unit, Piping, Controls, and Ventilation providing the attributes of a central chilled water system but with the simplicity of a split system. This makes it very flexible and ideal for energy-efficient and comfortable cooling and heating of many types of buildings such as banks, health care, skilled care, libraries, storage facilities, conference centers, etc.



Air-Cooled

- » Fast and easy to install no need for additional components
- » Low maintenance costs
- » Can be installed both outdoors and indoors
- » Up to 38 tons capacity for one system
- » Available in Heat Pump or Heat Recovery (Simultaneous Heating and Cooling of Different zones)

Water-Cooled

- » Suitable for multi-story and large buildings because of the almost unlimited possibilities of water piping
- » Not affected by outdoor temperature/climate conditions
- » Reduce CO₂ emissions thanks to the possibility of geothermal energy as a renewable energy source
- » Available in Heat Pump or Heat Recovery (Simultaneous Heating and Cooling of Different zones)

Components:



Components:







Refrigerant piping (Geothermal)

240

Why choose Daikin VRV?

Inventor and leader in VRV systems since 1982

Diverse products that make the difference

» In efficiency

- Variable Refrigerant Temperature (VRT) technology leading to excellent energy efficiency
- Indoor units with advanced sensing technology and optional self-cleaning air filter panel

» In comfort

- Variable Refrigerant Temperature technology preventing cold droughts
- 16 different indoor unit types and 91 models
- Low sound indoor and outdoor units

» In aesthetics

- Stylish cassettes integrated in the ceiling
- Ceiling suspended cassettes
- Elegant wall mounted units

» In installation

- Self-addressing control system after installation
- VRV Configurator for simplified and time saving commissioning
- Flexible connection possibilities for indoor and outdoor units
- Service Window allows for easy commissioning and troubleshooting

» In control

- intelligent Touch Manager (iTM) a mini-BMS/Centralized Controller that integrates all units in a cost-efficient system
- Easy integrating with third party BMS
- Dedicated control solutions for applications such as offices, shops, hotels, schools, etc.

» In system design

- User friendly sizing and selection software
- CAD drawings and Revit* families
- Comprehensive engineering manuals

» In after market support

- Nationwide field support organization
- 50+ product training facilities in North America
- Dedicated tech support team

» In reliability

- Refrigerant-cooled electronics in outdoor unit
- Extensive testing before new units leave the factory
- Spare parts available in the US
- ISO 9001 compliant manufacturing
- One of the best warranties** in the industry
- * Visit bim.daikincity.com for Revit families
- ** Complete warranty details available from your local Daikin manufacturer's representative or distributor or online at www.daikincomfort.com or www.daikinac.com.

Outstanding 10-Year Parts and Compressor Warranties*





Outstanding commercial warranty* with 10-Year Replacement Compressor Warranty and 10-Year Parts

Warranty as standard ensures our confidence in our new *VRV IV X*.

* Complete warranty details available from your local Daikin manufacturer's representative or distributor or online at www.daikincomfort.com or www.daikinac.com.









Indoor Units Overview



Condensate Pump as Standard



All Aluminum Coil



Optional Auto Cleaning Filter



Outside Air Integration Possible



Variable-Speed ECM Motor



All Aluminum Coil



Filter Included

What are your choices?

FXMQ TBVJU

HSP DC Concealed Ducted Unit

Ceiling mounted DC-Ducted unit — ideal for small to large spaces in need of a concealed air-conditioning system.





FXMQ_MVJU

HSP High Capacity Concealed Ducted

Ideal unit for larger open space floor plans usually found in offices, retails, hotels or education facilities.





FXSQ TBVJU

MSP Concealed Ducted

Ducted unit with compact design and powerful static pressure capabilities.





FXTQ TAVJU

Multi-Position Air Handling Unit

Vertical air handling unit ideal for both residential and light commercial



applications. It has upflow, downflow, horizontal left and horizontal right possibilities.



FXDQ_MVJU

LSP Slim Concealed Ducted Unit

Slim duct built-in concealed unit with low profile and low sound level.





FXNQ_MVJU9

Concealed Floor-Standing Unit

Floor-standing unit that can easily be installed along a perimeter wall — or concealed

FXLQ_MVJU9 Floor-Standing Unit

Great way to save space. The floor-standing units can easily be installed along a perimeter wall.





FXFQ_TVJU

Round Flow Sensing Cassette, Ceiling Mounted

Ideal for open plan applications such as classrooms and offices where adaptive comfort control is preferred. Provides excellent comfort level, energy efficiency, and flexibility due to advanced control functions.





FXZQ TBVJU

VISTA 2x2 Cassette for VRV

2'x2' 4-way Cassette best for open plan applications such as classrooms, offices and retail.





FXUQ PAVJU

4-Way Blow Ceiling-Suspended Cassette

Perfect solution for rooms without a false ceiling, or minimal space above a false ceiling, where adaptive comfort control is preferred.





FXEQ PVJU

Ceiling-Mounted Cassette (Single Flow)

Slim and compact design for installation flexibility. For hotel rooms, offices and residential.



FXHQ MVJU

Ceiling-Suspended Unit

Ceiling-suspended with slim and elegant design solution for *VRV*



FXAQ PVJU

Wall-Mounted Unit

Unit ideal for cooling or heating smaller zones such as stores, offices and restaurants. Compact and stylish design.





HXY48TAVJU

Low Temperature Hydrobox

High-efficiency all-electric heat pump hot and chilled water solution for *VRV*



FXMQ_TBVJU HSP DC Concealed Ducted Unit




Powerful, Concealed, Flexible

The ceiling mounted HSP DC concealed ducted unit is ideal for small to large spaces in need of a concealed air-conditioning system. It is extremely powerful and the compact design allows it to be completely concealed. This makes it perfect for retail, classrooms, offices, banks, restaurants, shops and hotels common areas.

Features and Benefits

- » Capacity range up to 54 MBH.
- » Energy efficient due to the DC fan motor
- » Ideal to use together with the optional Daikin Zoning Kit, DZK
- » Provides a high degree of control for auxiliary heating devices, with independently configurable on/off temperature values
- » Advanced economizer control logic
- » Enhanced indoor air quality and LEED® ready with MERV 13 filter options
- » Ease of installation with auto adjusting airflow at commissioning based on external static pressure
- » Flexible ductwork design with ESP capabilities up to 0.8" W.G.
- » Installation flexibility with a low profile, compact design at less than 12" in height
- » Easy maintenance with complete service access from below
- * Refer to installation manual for all installation clearance requirements.
- ** Auto fan speed requires the use of the BRC1E73 controller











BRC1E73 (option)

AZAI6WSCDKA (option)

BRC4C82 (option)

± 72 -

BRC1H71W

(option)





(option)



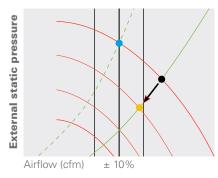
AZAI6WSPDKC (option)

BACRC-T-P01, BACRC-TH-P01, BACRC-THO-P01, BACRC-THOC-P01 (option)

Auto Adjust External Static Pressure

- » After installation, it is possible that the actual duct resistance is lower than expected at the time of designing. As a consequence, the air-flow will be too high.
- » With the automatic air-flow adjustment function the unit can adapt its fan speed to a lower curve, so the air-flow decreases.
- » The air-flow will always be within 10% of the rated air-flow because of the amount of possible fan curves (more than 8 fan curves available per model).
- » Alternatively the installer can manually select a fan curve with the wired remote control.

Auto Adjust External Static Pressure



— Fan characteristic curve


- Actual duct resistance curve
- - · Duct resistance curve at the time of designing
 - Rated airflow
- Airflow without airflow automatic adjustment
- Actual airflow

FXMQ-TBVJ	U SPECIFICATIONS		1.25 TON	1.5 TON	2.0 TON	2.5 TON	3.0 TON	4.0 TON	4.5 TON			
Model Name			FXMQ15TBVJU	FXMQ18TBVJU	FXMQ24TBVJU	FXMQ30TBVJU	FXMQ36TBVJU	FXMQ48TBVJU	FXMQ54TBVJU			
Power Supply		V/ph/Hz	Single-phase 208/230V 60Hz									
Rated Cooling	Capacity	BTU/h	14,200 (4.2)	18,000 (5.3)	24,000 (7.0)	30,000 (8.8)	36,000 (10.6)	48,000 (14.1)	54,000 (16.7)			
Rated Heating	Capacity	BTU/h	17,000 (5.0)	20,000 (5.9)	27,000 (7.9)	34,000 (10.0)	40,000 (11.7)	54,0009 (15.8)	63,000 (18.5)			
Airflow Rate (I	H/M/L)	SCFM (M3/MIN)	560/447/406 (15.8/12.7/11.5)	635/565/512 (18.0/16.0/14.5)	742/635/565 (21.0/18.0/16.0)	1094/847/795 (31.0/24/22.5)	1130/953/795 (32.0/27.0/22.5)	1377/1130/918 (39.0/32.0/26.0)	1518/1235/989 (43.0/35.0/28.0)			
Height		in.				9-11/16						
Width		in.		39-3/8			55-1/8		61			
Depth		in.				31-1/2						
Condensate Pr	ump Lift	in.	25-5/16									
Sound Level (F	Poforonool *	Power dB(A)	65	64	67	71	72	76	80			
Souria Level (F	iererence)	Pressure dB(A)	37/34/31	36/34/32	39/35/33	43/38/36	44/40/36	48/44/39	52/47/42			
Weight		lbs. (kg)	77 (35) 82 (37) 101 (46) 104 (47) 115 (52)									
Condensate Pi	pe Connection	in. O.D.	VP25									
Pipe	Gas	in. (mm)	ø1/4 (ø6	.4) (Flare)			ø3/8 (ø9.5) (Flare)					
Connections	Liquid	in. (mm)	ø1/2 (ø12	2.7) (Flare)			ø5/8 (ø15.9) Flare					
Refrigerant						R-410A						
Refrigerant Co	ntrol				Elec	tronic Expansion V	alve					
Maximum Ove	rcurrent Protective Device	А				15						
Minimum Circ	uit Amps	Α	1.8		1.9	3	3.1	3	.6			
Protection Dev	vices				Fuse and F	an Driver Overload	l Protector					
External Finish	1		Galvanized Steel Plate									
External Station	Pressure (H/L)	in. W.G.			0.80	0.80/0.20 0.56/0.20						

 $^{^{\}star}$ The sound power levels are based on ISO9614 and the sound pressure levels are based on JIS B 8616.

FXDQ_MVJU ACCESSORIES								
Model Name	FXMQ15TBVJU FXMQ18TBVJU FXMQ24TBVJU FXMQ30TBVJU FXMQ36TBVJU FXMQ48TBVJU FXMQ54TBVJU							
Navigation Remote Controller*	BRC1E73							
DKN Cloud Wi-Fi Adaptor	AZAI6WSCDKA							
Madoka Remote Controller	BRC1H71W							
Button Sensor Kit	KRCSH2018-01							
Daikin One+ Smart Thermostat	DTST-ONE-ADA-A							
DKN Plus Interface	AZAIGWSPDKC							
Adaptive Touch Controller	BACRC-T-P01/ BACRC-TH-P01/ BACRC-THO-P01/ BACRC-THOC-P01							
Wireless Remote Controller	BRC4C82							
Remote Sensor Kit	Kit KRCS01-6B							
Wiring Adaptor PCB (interface with aux/primary heater, humidifier, OA damper/fan)	KRP1C75							
Group Control Adaptor PCB (connects to external BMS)	KRP4A74							

^{*} Optional face plates available to provide a more intuitive user interface and disable specific functions





FXSQ_TBVJU

MSP Concealed Ducted Unit



Do more with less

The MSP concealed ducted unit is engineered with impressive static pressure capability in a compact, flexible chassis design to give designers a tool to approach even the most cramped air conditioning applications.

Features and Benefits

- » Powerful static pressure capability, with up to 0.6 in. Wg. (150Pa) external static pressure.
- » Ease of installation with auto adjusting airflow at commissioning based on external static pressure.
- » Designed for installation flexibility, with a factory rear-return configuration and field convertible to bottom return.
- » Sound levels as low as 28 dB(A) for quiet operation.
- » Provides a high degree of control for auxiliary heating devices, with independently configurable on/off temperature values.
- » Integral condensate pump with up to 25-5/16" (643mm) of lift from the drain outlet
- » Ideal for use with the Daikin Zoning Kit, DZK









BRC1E73 (option)

E73 AZAI6' on) (or

AZAI6WSCDKA (option)

BRC4C82 (option)



(option)



(option)





OTST-ONE-ADA-A (option)

BACRC-T-P01, BACRC-TH-P01, BACRC-THO-P01, BACRC-THOC-P01

Flexible Installation

The FXSQ_TA can easily be converted to a bottom-return configuration to optimize the use of space above the ceiling or bulkhead space.



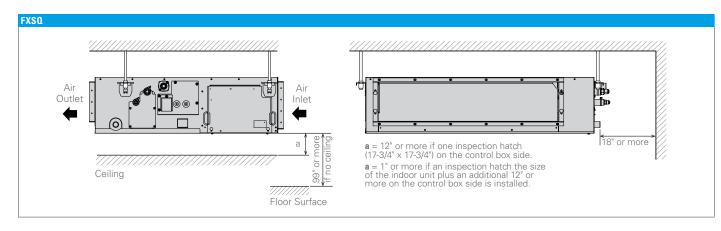


SPECIFICATI	ONS		0.5 TON	0.6 TON	0.75 TON	1.0 TON	1.25 TON	1.5 TON			
Model Name			FXSQ05TBVJU	FXSQ07TBVJU	FXSQ09TBVJU	FXSQ12TBVJU	FXSQ15TBVJU	FXSQ18TBVJU			
Capacity Index			5.8	7.5	9.5	12	15	18			
Power Supply V/ph/Hz			208/230VAC, 60Hz, 1 phase								
Nominal Cooling		Btu/h (kW)	5,800 (1.7)	7,200 (2.1)	9,500 (2.8)	12,000 (3.5)	15,000 (4.4)	18,000 (5.3)			
Nominal Heating	Capacity*2	Btu/h (kW)	6,500 (1.9)	8,500 (2.5)	10,500 (3.1)	13,500 (4.0)	17,000 (5.0)	20,000 (5.9)			
	Туре			Sirocco fan							
	Motor Output	W			78		130	230			
Fan	Air Flow Rate (H/M/L)	CFM	281 / 2	65 / 230	318 / 265 / 230	335 / 283 / 247	530 / 441 / 371	600 / 512 / 406			
T GIT	Drive Type			DC Direct Drive							
	External Static Pressure (Std./Max)			0.:	0.4 / 0.6						
Height		in. (mm)	9-11/16								
Width		in. (mm)	21-11/16 27-9/16 39								
Depth		in. (mm)	31-1/2								
Weight (net)		lbs. (kg)		5	60 (27)	77 (35)					
Condensate Pum	p Lift	in. (mm)	25-5/16 (643)								
Sound Pressure I	evel (H/M/L speed)	dB(A)		33 / 30 / 28	36 / 33 / 30	34 / 32 / 29					
D:	Liquid	in.	1/4 (Flare)								
Pipe Connections	Gas	in.	1/2 (Flare)								
Condensate Drain		in.	VP25								
Refrigerant Cont	Refrigerant Control			Electronic Expansion Valve							
Maximum Overco	urrent Protection Device	А	15								
Minimum Circuit	Ampacity	А	0.8 1.4 1.6					1.6			

SPECIFICATI	ONS		2.0 TON	2.5 TON	3.0 TON	4.0 TON	4.5 TON				
Model Name			FXSQ24TBVJU	FXSQ30TBVJU	FXSQ36TBVJU	FXSQ48TBVJU	FXSQ54TBVJU				
Capacity Index			24	30	36	48	54				
Power Supply		V/ph/Hz	208/230VAC, 60Hz, 1 phase								
Nominal Cooling		Btu/h (kW)	24,000 (7.0)	30,000 (8.8)	36,000 (10.6)	48,000 (14.1)	54,000 (15.8)				
Nominal Heating	Capacity*2	Btu/h (kW)	27,000 (7.9)	34,000 (10.0)	40,000 (11.7)	54,000 (15.8)	60,000 (17.6)				
	Туре			Sirocco fan							
	Motor Output	W		230	3	00	350				
Fan	Air Flow Rate (H/M/L)	CFM	742 / 618 / 512	812 / 689 / 565	1130 / 953 / 795	1307 / 1112 / 918	1377 / 1183 / 989				
Tan	Drive Type			DC Direct Drive							
	External Static Pressure (Std./Max)			0.2 / 0.6 0.2 / 0.56							
Height in. (mm)			9-11/16								
Width		in. (mm)	39-3/8 55-1/8 61								
Depth		in. (mm)		31-1/2							
Weight (net)		lbs. (kg)	77 (35)	82 (37)	101 (46)	104 (47)	115 (52)				
Condensate Pum	p Lift	in. (mm)	25-5/16 (643 mm)								
Sound Pressure L	evel (H/M/L speed)	dB(A)	36 / 32 / 29	37.5 / 34 / 30	39 / 35 / 32	42 / 38.5 / 35	43 / 40 / 36				
Pipe	Liquid	in.		3/8 (Flare)							
Connections	Gas	in.			5/8 (Flare)						
00111100010110	Condensate Drain	in.			VP25						
Refrigerant Control			Electronic Expansion Valve								
Maximum Overco	urrent Protection Device	А	15								
Minimum Circuit	Ampacity	А		1.8	2.5	2.8	3.3				

Note: 1 Nominal cooling capacities are based on the following conditions: 80°F DB / 67°F WB (26.7°C DB / 19.4°C WB) return air temperature; 95°F DB (35°C DB) outdoor temperature; 25 ft. (7.6 m) equivalent refrigerant piping.

^{*2} Nominal heating capacities are based on the following conditions: 70°F DB (21.1°C DB) return air temperature; 47°F DB / 43°F WB (8.3°C DB / 6.1°C WB) outdoor temperature; 25 ft. (7.6 m) equivalent refrigerant piping.



FXDQ_MVJU LSP Slim Concealed Ducted Unit



Condensate Pump as Standard



Outside Air Integration Possible



Filter Included

Concealed, Slim, Quiet, Comfortable

The LSP slim concealed unit is available for use with the *VRV* systems to complement the existing concealed ceiling unit options. With its low profile and low sound level this unit can be installed into limited ceiling void, bulkhead or soffit space.

Features and Benefits

- » Slim height, at only 7%", makes it suitable for most of the applications where attic / bulkhead space is limited
- » With a sound level down to 29 dB(A) these units are among the guietest on the market
- » Factory shipped for rear air inlet field convertible to bottom air inlet
- » Washable filter included
- » Condensate pump with vertical lift of up to 21%" included as standard
- » Blends unobtrusively with any interior decor; only the suction and discharge grills are visible









BRC1E73

AZAI6WSCDKA (option)

BRC4C82 (option)









BRC1H71W (option)

AZAI6WSPDKC (option)

DTST-ONE-ADA-A (option)

BACRC-T-P01, BACRC-TH-P01, BACRC-THO-P01, BACRC-THOC-P01 (option)



FXDQ_MVJU SPECIFICATI	ONS		0.6 Ton	0.75 Ton	on 1 Ton 1.5 Tons 2 Tons					
Model Name			FXDQ07MVJU	FXDQ09MVJU	FXDQ12MVJU	FXDQ18MVJU	FXDQ24MVJU			
Power Supply		V/ph/Hz	208-230/1/60							
Rated Cooling Capacity		BTU/h	7,500 9,500 12,000 18,000 24,00							
Rated Heating Capacity		BTU/h	8,500	10,500	13,500	20,000	27,000			
Airflow Rate (H/L)		CFM		280/226		440/350	580/460			
Weight		lbs.		51		63	71			
Height		in.			7-7/8					
Width		in.		27-9/16		35-7/16	43-5/16			
Depth in.				24-7/16						
Sound Pressure (H/L)	und Pressure (H/L) dB(A)		33/29 35/31 36/32							
Condensate Pump Lift		in.	21-5/8							
Condensate Pipe Connection		in. O.D.			1-1/32					
Di Cti	Gas	in.	1/2 (Flare) 5/							
Pipe Connections	Liquid	in.	1/4 (Flare) 3/8							
Refrigerant			R-410A							
Refrigerant Control					Electronic Expansion Valve					
Maximum Overcurrent Protectiv	e Device	А	15							
Minimum Circuit Amps A 0.9 1.3						1.4				
Protection Devices Fuse and Fan Motor Thermal Protector						tector				
External Finish			Galvanized Steel Plate							
Standard Filter Type				Rer	movable, Washable, Mildew	Proof				
External Static Pressure (H/L)		in. Wg		0.12/0.04 0.17/0.06 0.17/0.06						

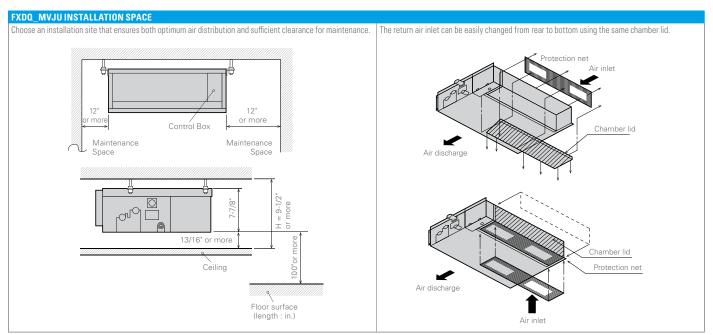
Nominal Conditions:

Cooling Mode Indoor: 80°F DB / 67°F WB Outdoor: 95°F DB Pipe Length: 25 ft. Level Difference: 0 ft. Heating Mode Indoor: 70°F DB Outdoor: 47°F DB / 43°F WB Pipe Length: 25 ft. Level Difference: 0 ft.

Note: Specifications are subject to change without notice

FXDQ_MVJU ACCESSORIES									
Model Name	FXDQ07MVJU	FXDQ09MVJU	FXDQ12MVJU	FXDQ18MVJU	FXDQ24MVJU				
Navigation Remote Controller*	BRC1E73								
DKN Cloud Wi-Fi Adaptor		AZAI6WSCDKA							
Madoka Remote Controller			BRC1H71W						
Button Sensor Kit			KRCSH2018-01						
Daikin <i>One</i> + Smart Thermostat		DTST-ONE-ADA-A							
DKN Plus Interface	AZAI6WSPDKC								
Adaptive Touch Controller		BACRC-T-P01/BAC	RC-TH-P01/BACRC-THO-P01/	BACRC-THOC-P01					
Wireless Remote Controller			BRC4C82						
Remote Sensor Kit			KRCS01-1B						
Wiring Adaptor PCB (interface with aux/primary heater, humidifier, OA damper/fan)	KRP1C75								
Group Control Adaptor PCB (connects to external BMS)			KRP4A74						
Access Panel (single door)	APFXDQ070912 APFXDQ18 APFXDQ24								
Access Panel with return air filter (single door)	APRFFXDQ070912 APRFFXDQ18 APRFFXDQ24								
Filter Media Replacement	APRFFXDQ070912F APRFFXDQ18F APRFFXDQ24F								

^{*} Optional face plates available to provide a more intuitive user interface and disable specific functions





FXTQ_TAVJUA(D)

Multi-Position Air Handling Unit









Outstanding flexibility and performance

The FXTQ_TAVJUA(D) air handler features full multi-position* flexibility to meet the most demanding installation conditions. A multitude of features ensure reliable, efficient performance vear round.

Features and Benefits

- » Expanded capacity lineup, featuring ten models ranging from 34 ton to 5 tons, with a redesigned** unit frame for maximum durability.
- » Full multi-position air handler capable of upflow, downflow*, horizontal right, and horizontal left installation.
- » A High-Efficiency, ECM motor powers the fan to deliver nominal CFM at up to 0.9" in. Wg static. An auto fan speed setting automatically adjusts the fan speed through 5 steps based on the load in the space.
- » Wide line up of electric heat (field installed) options from 3kW to 25kW.
- » An auxiliary heat logic features a reduced heater operation deadband and the ability to run both heat pump and auxiliary heat for maximum comfort and performance in colder climates. The auxiliary heat can be interlocked with the ambient temperature sensed by the outdoor unit.
- » Designed with less than 2% air leakage when tested in accordance with ASHRAE standard 193.
- » New integrated control board reduces** the number of electrical connections required. Quick disconnect control wiring terminals simplify installation.
- » Easily integrate with third party accessories such as a humidifier or economizer with on-board contacts.









AZAI6WSCDKA (option)



DTST-ONE-ADA-A





(option)



AZAI6WSPDKC (option)



BRC1F73 (option)



BACRC-T-P01 BACRC-TH-P01, BACRC-THO-P01, BACRC-THOC-P01 (option)

- » Up to 200% connection ratio is possible on applicable VRV IV systems.
- » Available with optional factory installed disconnect (Built to order — model FXTQ TAVJUD.)
 - *Downflow requires field installed optional downflow accessory. (Part number DFK-B/C/D)
- **Compared to previous model FXTQ P

Designed for Compact Spaces

With its compact and space saving design, the new FXTQ_TAVJUA(D) air handler units are engineered to suit most light commercial and residential applications.

- » At under 46" tall and only 17-1/2" wide up to 3 tons, the FXTO_TAVJUA(D) can be installed in tight closet spaces.
- » Designed for zero clearance on three sides and only 24" clearance on the front for service.
- Sound levels as low as 36 dBA to suit applications in sound sensitive environments.

Electric Heater Options

		Opt								
ELECTRICAL HEATER CAPACITY										
Model Name	3kW	5kW	6kW	8kW	10kW	15kW	19kW	20kW	25kW	
FXTQ09TAVJUA(D)										
FXTQ12TAVJUA(D)										
FXTQ18TAVJUA(D)										
FXTQ24TAVJUA(D)		-								
FXTQ30TAVJUA(D)										
FXTQ36TAVJUA(D)	•	-								
FXTQ42TAVJUA(D)										
FXTQ48TAVJUA(D)		-								
FXTQ54TAVJUA(D)										
FXTQ60TAVJUA(D)										

SPECIFICATION	VS		0.75 Ton	1 Ton	1.5 Ton	2 Ton	2.5 Ton		
Model Name			FXTQ09TAVJUA	FXTQ12TAVJUA	FXTQ18TAVJUA	FXTQ24TAVJUA	FXTQ30TAVJUA		
Model Name (With	factory disconnect)		FXTQ09TAVJUD	FXTQ12TAVJUD	FXTQ18TAVJUD	FXTQ24TAVJUD	FXTQ30TAVJUD		
Power Supply		V/ph/Hz			208/230VAC, 60Hz, 1 phase				
Nominal Cooling (Capacity*1	Btu/h	9,500	12,000	18,000	24,000	30,000		
Nominal Heating	Capacity*2	Btu/h	10,500	13,500	20,000	27000	34,000		
	Туре				Sirocco FC Centrifugal				
	Motor Output	HP			1/2				
Fan	Air Flow Rate (H/M/L	CFM	300 / 275 / 250	400 / 340 / 280	600 / 510 / 420	800 / 680 / 560	1000 / 850 / 700		
	Static Pressure*3	in. Wg	0.18" / 0.9"						
	Drive Type		Variable-speed ECM						
Height		in.	45						
Width		in.	17.5						
Depth		in.	21						
Weight (net) (TAV.	JUA/TAVJUD)	lbs.	105/108	112/115	111/118	112/115	113/116		
Sound Pressure Le	evel (H speed)	dB(A)	3	36	4,	5	52		
D.	Liquid	in.		1/4 (Braze)		3/8 (1	Braze)		
Pipe Gas in.				1/2 (Braze)		5/8 (Braze)		
Connections Condensate Drain in.			3/4 (fpt)						
Refrigerant Control			Electronic Expansion Valve						
Maximum Overcurrent A			15						
Minimum Circuit A	Amps	А			4.9				

SPECIFICATIO	VS		3 Ton	3.5 Ton	4 Ton	4.5 Ton	5 Ton			
Model Name			FXTQ36TAVJUA	FXTQ42TAVJUA	FXTQ48TAVJUA	FXTQ54TAVJUA	FXTQ60TAVJUA			
Model Name (With	factory disconnect)		FXTQ36TAVJUD	FXTQ42TAVJUD	FXTQ48TAVJUD	FXTQ54TAVJUD	FXTQ60TAVJUD			
Power Supply		V/ph/Hz			208/230VAC, 60Hz, 1 phase					
Nominal Cooling	Capacity*1	Btu/h	36,000	42,000	48,000	54,000	60,000			
Nominal Heating	Capacity*2	Btu/h	40,000	46,000	54,000	60,000	66,000			
	Type				Sirocco FC Centrifugal					
	Motor Output	HP	1/2	3	/4	1	.0			
Fan	Air Flow Rate (H/M/L	CFM	1050 / 900 / 750	1400 / 1190 / 980	1520 / 1290 /1060	1800 / 1530 / 1260	1800 / 1530 / 120			
	Static Pressure*3	in. Wg		0.23" / 0.9"						
	Drive Type		Variable-speed ECM							
Height		in.	45	53	.43	58				
Width		in.	17.5 21 24.5							
Depth		in.	21							
Weight (net) (TAV	JUA/TAVJUD)	lbs.	113/116	113/116 144/147			165/168			
Sound Pressure L	evel (H speed)	dB(A)	52	5	54	5	0			
D.	Liquid	in.			3/8 (Braze)					
Pipe Connections	Gas	in.			5/8 (Braze)					
Condensate Drain in.			3/4 (fpt)							
Refrigerant Control			Electronic Expansion Valve							
Maximum Overcurrent A		А	15							
Minimum Circuit	Amps	А	4.9	6	.5	8	.6			

^{**}Nominal cooling capacities are based on the following conditions: 80°F DB / 67°FWB (26.7°C DB / 19.4°C WB) return air temperature; 95°F DB (35°C DB) outdoor temperature; 25 ft. (7.6 m) equivalent refrigerant piping.

**Nominal heating capacities are based on the following conditions: 70°F DB (21.1°C DB) return air temperature; 47°F DB / 43°FWB (8.3°C DB / 6.1°C WB) outdoor temperature; 25 ft. (7.6 m) equivalent refrigerant piping.

**External static pressures are indicated as rated / maximum allowable range.

FXTQ_TAVJUA(D) ACCESSORIES						
Model Name	FXTQ36TAVJUA(D)	FXTQ42TAVJUA (D)	FXTQ48TAVJUA (D)	FXTQ54TAVJUA (D)	FXTQ60TAVJUA (D)	
Navigation Remote Controller*			BRC1E73			
DKN Cloud Wi-Fi Adaptor			AZAI6WSCDKA			
Madoka Remote Controller			BRC1H71W			
Button Sensor Kit			KRCSH2018-01			
Daikin One+ Smart Thermostat			DTST-ONE-ADA-A			
DKN Plus Interface			AZAI6WSPDKC			
Adaptive Touch Controller		BACRC-T-P01/ BAC	RC-TH-P01/BACRC-THO-P01/	BACRC-THOC-P01		
Wireless Remote Controller			BRC4C82			
Remote Sensor Kit			KRCS01-1B			
Wiring Adaptor PCB (interface with aux/primary heater, humidifier, OA damper/fan)	KRP1C75					
Group Control Adaptor PCB (connects to external BMS)			KRP4A74			

^{*} Optional face plates available to provide a more intuitive user interface and disable specific functions



FXMQ_MVJU

HSP High Capacity Concealed Ducted Unit



Concealed, Slim Design, Strong, Comfortable

The FXMQ_MVJU ducted fan coil unit is ideal for larger open space floor plans usually found in offices, retails, hotels, or education facilities. It performs well across multiple spaces that can benefit from the same mode of operation, limiting equipment and installation cost.

Features and Benefits

- » Design flexibility with a capacity range up to 96 MBH
- » Improved ductwork and filtration flexibility with ESP capabilities of up to 1.1" W.G.
- » Low profile design of less than 19" high to reduce required installation space









BRC1E73 (option)

AZAI6WSCDKA (option)

BRC4C82











BRC1H71W (option)

(option)

DTST-ONE-ADA-A (option)

BACRC-T-P01, BACRC-TH-P01, BACRC-THO-P01, BACRC-THOC-P01 (option)

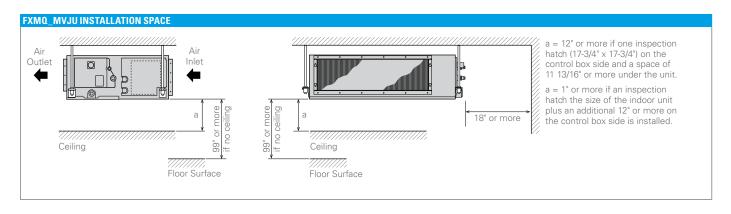


FXMQ_MVJU SPECIFICATION	S		6 Ton	8 Ton		
Model Name			FXMQ72MVJU	FXMQ96MVJU		
Power Supply		V/ph/Hz	208-230/1/60			
Rated Cooling Capacity		BTU/h	72,000	96,000		
Rated Heating Capacity		BTU/h	81,000	108,000		
Airflow Rate (H/L)		CFM	2,047/1,764	2,541/2,188		
Weight		lbs.		380		
Height		in.	1	8-1/8		
Width		in.	54-3/8			
Depth		in.	43-5/16			
Sound Pressure (H/L)		dB(A)	48/45			
Condensate Pipe Connection		in. O.D.		1		
Pipe Connections	Gas	in.	3/4 (Flare)	7/8 (Flare)		
ripe connections	Liquid	in.	3/8 (Flare)			
Refrigerant			R-410A			
Refrigerant Control			Electronic E	xpansion Valve		
Maximum Overcurrent Protective De	vice	A		15		
Minimum Circuit Amps A			9.5	10.7		
Protection Devices			Fuse and Fan Motor Thermal Protector			
External Finish			Galvanized Steel Plate			
External Static Pressure (Nominal/M	aximum)	in. Wg	0.38/0.95	0.43/1.1		

Cooling Mode Indoor: 80°F DB / 67°F WB Outdoor: 95°F DB Pipe Length: 25 ft. Level Difference: 0 ft. Heating Mode Indoor: 70°F DB Outdoor: 47°F DB / 43°F WB Pipe Length: 25 ft. Level Difference: 0 ft. **Note:** Specifications are subject to change without notice.

FXMQ_MVJU ACCESSORIES					
Model Name	FXMQ72MVJU	FXMQ96MVJU			
Navigation Remote Controller*	BRO	C1E73			
DKN Cloud Wi-Fi Adaptor	AZAI6\	WSCDKA			
Madoka Remote Controller	BRC*	1H71W			
Button Sensor Kit	KRCSH	H2018-01			
Daikin <i>One</i> + Smart Thermostat	DTST-01	DTST-ONE-ADA-A			
DKN Plus Interface	AZAI6WSPDKC				
Adaptive Touch Controller	BACRC-T-P01/ BACRC-TH-P01/ B	BACRC-T-P01/ BACRC-TH-P01/ BACRC-THO-P01/ BACRC-THOC-P01			
Wireless Remote Controller	BRO	BRC4C82			
Remote Sensor Kit	KRC	S01-1B			
Wiring Adaptor PCB (interface with aux/primary heater, humidifier, OA damper/fan)	KRF	P1C74			
Group Control Adaptor PCB (connects to external BMS)	KRF	P4A71			
High-Efficiency Filter Kit (MERV 13)	DACA-MO	Ω96M-13-1K			
High-Efficiency Filter Kit (MERV 8)	DACA-M	Q96M-8-1K			

^{*} Optional face plates available to provide a more intuitive user interface and disable specific functions





FXNQ MVJU9 Concealed Floor-Standing Unit



Versatile, Logical, Durable, Quiet

The ideal way to save space, our floor-standing units can easily be installed along a perimeter wall — or concealed. The air distribution from these models will allow you to find the right balance for classrooms, churches, office hallways or similar spaces. The concealed floor units cover a wide range of capacities and can be built into counter in order to maintain the aesthetics of the room.

Features and Benefits

- » Ideal for installation beneath a window
- » Unit requires minimal installation space
- » Fitted with a washable long-life filter
- » Remote-control options available
- » Space-saving unit can be freestanding or wall-mounted, concealed or exposed
- » Models range from 7.5 MBH to 24 MBH









BRC1E73 (option)

AZAI6WSCDKA (option)

BRC4C82 (option)



BRC1H71W (option)



AZAI6WSPDKC (option)



DTST-ONE-ADA-A (option)



BACRC-T-P01, BACRC-THO-P01, BACRC-THOC-P01 (option)

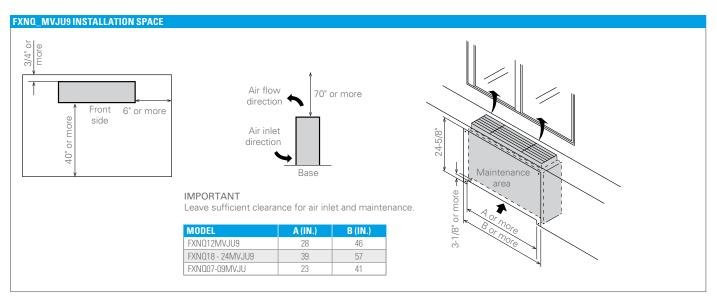


FXNQ_MVJU9 SPECII	FICATIONS		0.6 Ton	0.75 Ton	1 Ton	1.5 Ton	2 Ton	
Model Name			FXNQ07MVJU9	FXNQ09MVJU9	FXNQ12MVJU9	FXNQ18MVJU9	FXNQ24MVJU9	
Power Supply		V/ph/Hz	208-230/1/60					
Rated Cooling Capacity		BTU/h	7,500	9,500	12,000	18,000	24,000	
Rated Heating Capacity		BTU/h	8,500	10,500	13,500	20,000	27,000	
Airflow Rate (H/L)		CFM	245/	210	280/210	490/380	560/420	
Weight		lbs.	4	7	56	6	0	
Height		in.			24			
Width		in.	36-	5/8	42-1/8	53-	1/8	
Depth		in.	8-5/8					
Sound Pressure (H/L)		dB(A)	35/32		36/33	40/35	41/36	
Condensate Pipe Connect	ion	in. O.D.	27/32					
Pipe Connections	Gas	in.	1/2 5/8					
i ipo dominoctions	Liquid	in.			1/4		3/8	
Refrigerant					R-410A			
Refrigerant Control					Electronic Expansion Valve			
Maximum Overcurrent Protective Device		А	15					
Minimum Circuit Amps		А	0.3 0.5 0.6				.6	
Protection Devices			Fuse and Fan Motor Thermal Protector					
External Finish			Galvanized Steel Plate					
Standard Filter Type					Resin Net (with Mold Resistant			

Cooling Mode Indoor: 80°F DB / 67°F WB Outdoor: 95°F DB Pipe Length: 25 ft. Level Difference: 0 ft. Heating Mode Indoor: 70°F DB Outdoor: 47°F DB / 43°F WB Pipe Length: 25 ft. Level Difference: 0 ft. **Note:** Specifications are subject to change without notice.

FXNQ_MVJU9 ACCESSORIES						
Model Name	FXNQ07MVJU9	FXNQ09MVJU9	FXNQ12MVJU9	FXNQ18MVJU9	FXNQ24MVJU9	
Navigation Remote Controller			BRC1E73			
DKN Cloud Wi-Fi Adaptor			AZAI6WSCDKA			
Madoka Remote Controller			BRC1H71W			
Button Sensor Kit			KRCSH2018-01			
Daikin <i>One</i> + Smart Thermostat			DTST-ONE-ADA-A			
DKN Plus Interface			AZAI6WSPDKC			
Adaptive Touch Controller		BACRC-T-P01/BACRC-	TH-P01/ BACRC-THO-P	01/BACRC-THOC-P01		
Wireless Remote Controller			BRC4C82			
Remote Sensor Kit			KRCS01-1B			
Wiring Adaptor PCB (interface with aux/primary heater, humidifier, OA damper/fan)	KRP1C74					
Group Control Adaptor PCB (connects to external BMS)	KRP4A71					
Condensate Pump			DACA-CP3-1			

^{*} Optional face plates available to provide a more intuitive user interface and disable specific functions





FXFQ TVJU Round Flow Sensing Cassette



Condensate Pump as Standard



Outside Air Integration Possible



Included



Optional Auto Cleaning Filter



Surface & Occupancy Sensor Kit as Standard

Adaptive Comfort Control

The Round Flow Sensing Cassette is ideal for open plan applications such as classrooms and offices where adaptive comfort control is preferred. The unit provides an excellent comfort level, energy efficiency, and flexibility due to advanced control functions based on input from three room sensors (occupancy, air temperature, and surface temperature). With 18 configurable airflow distribution patterns, it can be efficient and provide a comfortable environment in smaller, more intricate spaces as well.

Features and Benefits

- » Capacity range from 7.5 to 48 MBH.
- » True 360° Airflow and three room sensors enables optimized occupant comfort and efficiency
- » Energy efficient with DC fan motor and auto-logic that adjusts fan speed based on space load
- » Optional self-cleaning air filter panel to further increase efficiency and reduce maintenance costs, when used in VRV IV systems
- » Very flexible with 18 different possible airflow patterns, ensuring ideal air distribution to maximize comfort and efficiency
- » Compact design to allow for installation in small ceiling voids
- » Sound pressure levels as low as 27 db(A)
- » Enhanced indoor air quality and LEED® ready with MERV 13 filter options

The built-in occupancy sensor has two main functions: save energy and optimize occupancy comfort. In order to save energy, the function of the occupancy sensor can be used to automatically set back the air temperature and also lower the fan speed if no people are present in the room.











BRC1E73 (option)

AZAI6WSCDKA (option)

BRC1H71W (option)



(option)





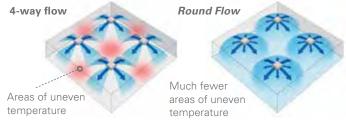
BACRC-T-P01, AZAI6WSPDKC BACRC-THO-P01 BACRC-THOC-P01

Together with the occupancy sensor, the air-temperature sensor and the built-in surface temperature sensor are used to maintain an even and comfortable temperature distribution from floor to ceiling in the room. This is done by automatically adjusting the supplied airflow rate and the individual position of each of the four supply air louvers in the unit, thus maintaining the required comfortable space environment.

In order to further increase efficiency and reduce maintenance costs, the Round Flow Sensing Cassette can be equipped with an optional self-cleaning filter panel that performs automatic air-filter cleaning up to once a day. Dust is deposited into a collection box during the self-cleaning process. When indicated with light on the unit and on the controller display, the dust collection box in the unit can easily and quickly be emptied with a standard vacuum cleaner.

4-way flow vs. Round Flow

Round Flow Ceiling Mounted Cassette type offers 360° airflow with improved temperature distribution.



Advanced design for comfort and efficiency

Heat Exchanger Design


Optimized for part load operation
— great enhancement to
seasonal energy efficiency

Occupancy and Surface Temperature Sensors

Enables additional energy savings and increased comfort

Optional Self-Cleaning Filter Panel

Provides optimum efficiency, airflow and reduced maintenance



DC Fan Motor

Very efficient — enables fan auto logic based on ΔT set point

DC Drain Pump

Low power consumption

Decoration Panel

- » Efficient due to large air discharge outlets
- » Unique 360° airflow distribution
- 3 4 individually controlled louvers enables optimized comfort in the space
- » Possibility to close 1, 2 or 3 louvers adds flexibility

Automatic air-direction control





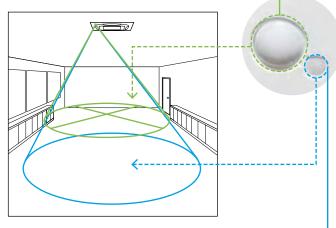
Air flow from the indoor unit is automatically adjusted to always maintain a comfortable environment — even when occupancy changes.

Dual infrared sensors

Sensors detect the presence of people and surface temperature to provide comfortable air-conditioning and energy savings.

Infrared presence sensor ←

The sensor detects human presence, and energy saving control can be performed when no people are detected.



Infrared surface sensor ←

The sensor detects the surface temperature and automatically adjusts operation of the indoor unit to reduce the temperature difference between the ceiling and the floor.



FXFQ_TVJU (cont.)

Round Flow Sensing Cassette



Condensate Pump as Standard



Outside Air Integration Possible



Included




Optional Auto Cleaning Filter

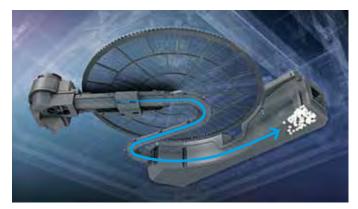


Surface & Occupancy Sensor Kit as Standard

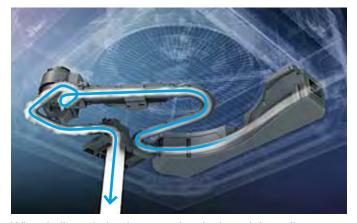
Automatic air filter cleaning (optional)



At the programmed time, the air filter rotates while the air filter brush turns back and forth to brush the filter.



Dust from the air filter brush is deposited into the dust collection container during the fully automatic self-cleaning process.



When indicated, the dust container in the unit is easily emptied with a standard vacuum cleaner.



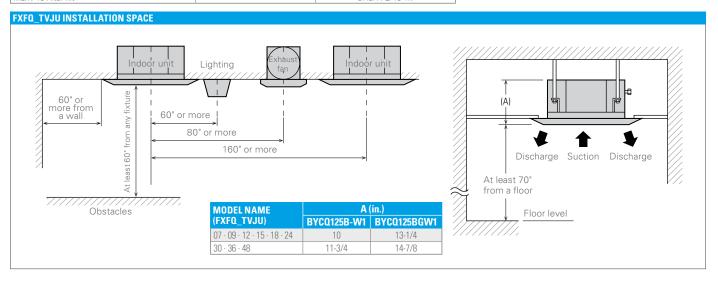
FXFQ_TVJU SF	PECIFICATION	ONS	0.60 Ton	0.75 Ton	1 Ton	1.25 Ton	1.5 Ton	2 Ton	2.5 Ton	3 Ton	4 Ton
Model Name			FXFQ07TVJU	FXFQ09TVJU	FXFQ12TVJU	FXFQ15TVJU	FXFQ18TVJU	FXFQ24TVJU	FXFQ30TVJU	FXFQ36TVJU	FXFQ48TVJU
Power Supply		(V/ph/Hz)					208-230/1/60				
Rated Cooling Ca	pacity	BTU/h	7,500	9,500	12,000	15,000	18,000	24,000	30,000	36,000	48,000
Rated Heating Ca	pacity	BTU/h	8,500	10,500	13,500	17,000	20,000	27,000	34,000	40,000	54,000
Airflow Rate (H/N	/l/L)	CFM	420/406/353	441/406/353	441/406/353	512/459/388	742/618/477	777/618/477	1,112/918/671	1,165/918/671	1,218/971/742
Weight		lbs.		48			48			58	
Height		in.			9-1	1/16				11-5/16	
Width		in.					33-1/16				
Depth		in.					33-1/16				
Sound Pressure (I	H/M/L)	dB(A)		30/28.5/27		31/29/27	35.5/32/28	36/32/28	43.5/38/32	44/38/32	45/40/35
Condensate Pum	o Lift	in.					33-1/2				
Condensate Pipe	Connection	in. O.D.					1-1/4				
Pipe	Gas	in.			1/2 (Flare)				5/8 (Flare)	
Connections	Liquid	in.			1/4 (Flare)				3/8 (Flare)		
Refrigerant							R-410A				
Refrigerant Contr	ol					Elec	tronic Expansion V	alve alve			
Maximum Overcutive Device	irrent Protec-	А		15							
Minimum Circuit	Amps	А	A 0.3 0.4 0.6 0.7 1.3 1.5 1					1.8			
Protection Devices Fuse/Breaker and Fan Motor Thermal Protector											
External Finish						G	alvanized Steel Pla	te			
Standard Filter Ty	pe					Mo	ld-Resistant Resin	Net			

Cooling Mode Indoor: 80°F DB / 67°F WB Outdoor: 95°F DB Pipe Length: 25 ft. Level Difference: 0 ft. Heating Mode Indoor: 70°F DB Outdoor: 47°F DB / 43°F WB Pipe Length: 25 ft. Level Difference: 0 ft.

Note: Specifications are subject to change without notice.

OPTION			FXF	Q09-48TVJU
Type of pan	el		Self-Cleaning Filter Panel	Standard Sensing Decoration Panel
Self-Cleani	ng Filter Panel		BYCQ125BGW1	-
Connection	pipe (for dust rec	overy)	KKHAP55B160	-
L-shape ex	tension pipe		KKHAP55A160	-
Standard S	ensing Decoration	n Panel	-	BYCQ125B-W1
Sealing ma	iterial for air disch	arge outlet	KDBH55K160F	KDBHQ55B140
Panel spac	er		KDBP55H160FA	KDBP55H160FA
Fresh air	Chh	Without T shape pipe	-	KDDQ55B140
intake kit	Chamber type	With T shape pipe	-	KDDP55B160K
Replacement long life filter			-	KAFP55B160
Self-Cleaning Filter Panel replacement filter			KAFP554A160	-
MERV 13 Filter Kit			-	DACA-FQP13-1K

OUTDOOR / CONDENSING UNIT COMPATIBILITY							
	FXFQ_T	VJU with:					
Outdoor Condensing Unit	Self-Cleaning Filter Panel (BYCQ125BGW1)	Standard Sensing Decoration Panel (BYCQ125B-W1)					
VRV IV-S VRV IV VRV T-Series Water-Cooled	Yes						
VRV III	No	Yes					
SkyAir	N	Vo.					





FXUQ_PAVJU

4-Way Ceiling-Suspended Cassette



Condensate Pump as Standard



Filter Included



Optional Surface & Occupancy Sensor Kit


Slim, Stylish, Flexible

The unique 4-way ceiling-suspended cassette is an ideal solution for rooms without a false ceiling, or minimal space above a false ceiling, where adaptive comfort control is preferred.

The optional Sensor Kit (occupancy and surface temperature) together with air temperature sensor and advanced control functions enables the unit to provide an exceptional comfort level, energy efficiency, and flexibility.

Features and Benefits

- » Very low unit height of under 8" makes it an ideal solution for school, shops, restaurants and offices with no or low false ceilings
- » Optional Sensor Kit enables input from three room sensors to provide optimized occupant comfort and efficiency
- » Stylish unit blends easily with any interior, as the air louvers close entirely when not in operation
- » Energy efficient fan motor
- » Individual air louver control one or more louvers can be easily closed via the remote controller when required
- » Ideal for both new and existing buildings
- » Can also be mounted partially recessed in a false ceiling
- » Same appearance and size for all capacity models
- » Standard drain pump with 19.5" lift











BRC1E73 (option)

on) (option)

72

(option)

AZAI6WSPDKC (option)

DTST-ONE-ADA-A (option)

BACRC-T-P01, BACRC-TH-P01, BACRC-THO-P01, BACRC-THOC-P01 (option)

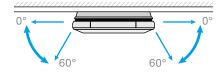
Flexible Airflow Pattern

The four individually controlled air louvers in the unit enables comfortable space environment in a variety of different room layouts.

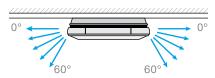
Air from each louver can be set to exhaust in 5 different angles between 0 and 60 degrees, or set to auto-swing.

Airflow Angles

Auto Swing: Wide discharge angle: 0° to 60°



Fixed angles: 5 levels



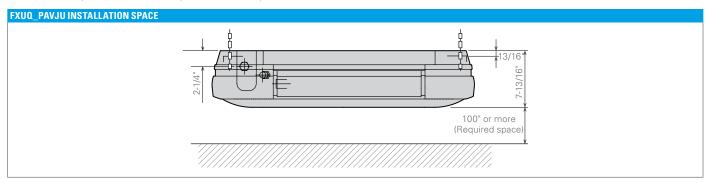
FXUQ_PAVJU SP	PECIFICATIONS		1.5 TON	2 TON	2.5 TON	3 TON		
Model Name			FXUQ18PAVJU	FXUQ24PAVJU	FXUQ30PAVJU	FXUQ36PAVJU		
Power Supply		(V/ph/Hz)	208-230/1/60					
Rated Cooling Capa	acity	BTU/h	18,000	24,000	30,000	36,000		
Rated Heating Capa	acity	BTU/h	20,000	27,000	34,000	40,000		
Airflow Rate (H/M/	L)	CFM	795/68	39/565	1095/9	18/742		
Weight		lbs.	5	8	6	0		
Height		in.		7-1	3/16			
Width		in.		37	3/8			
Depth		in.		37	37 3/8			
Sound Pressure (H/	M/L)	dB(A)	40/38/36 47/44/40					
Condensate Pump L	ift	in.		1	9.5			
Condensate Pipe Co	onnection	in. O.D.	VP20					
Pipe	Gas	in.	1/2 (Flare)	5/8 (Flare)	5/8 (Flare)			
Connections	Liquid	in.	1/4 (Flare)	3/8 (Flare)	3/8 (Flare)			
Refrigerant				R-4	110A			
Refrigerant Control				Electronic Ex	pansion Valve			
Maximum Overcurrent Protective Device A			15					
Minimum Circuit Amps A			0.6					
Protection Devices Fuse and Fan Motor Thermal Protector								
External Finish			White Casing					
Standard Filter Type	9		Resin Net (with Mold Resister)					

Cooling Mode Indoor: 80°F DB / 67°F WB Outdoor: 95°F DB Pipe Length: 25 ft. Level Difference: 0 ft. Heating Mode Indoor: 70°F DB Outdoor: 47°F DB / 43°F WB Pipe Length: 25 ft. Level Difference: 0 ft.

Note: Specifications are subject to change without notice.

FXUQ_PAVJU ACCESSORIES							
Model Name	FXUQ18PAVJU	FXUQ24PAVJU	FXUQ30PAVJU	FXUQ36PAVJU			
Sealing Member of Air Discharge Outlet		KDBHP4	9B140				
Decoration Panel for Air Discharge		KDBTP4:	9B140				
Replacement Long-Life Filter		KAF551	1D160				
Remote Control (wired type)		BRC1	E73				
Sensor Kit 2		BRE49	B2F				
Madoka Remote Controller		BRC1H	71W				
Button Sensor Kit		KRCSH20	018-01				
Daikin One+ Smart Thermostat		DTST-ONE	-ADA-A				
DKN Plus Interface		AZAI6W:	SPDKC				
Adaptive Touch Controller		BACRC-T-P01/ BACRC-TH-P01/ BAC	CRC-THO-P01/ BACRC-THOC-P01				
Group Control Adaptor Printed Circuit Board1	KRP4A74						
Installation Box for Adaptor PCB	KRP1BA97						
Remote Sensor 2	KRCS01-6B						

¹ Installation box for Adaptor PCB (KRP1BA97) is necessary. ² Remote Sensor can only be installed when Sensor Kit is not installed.



Automatic air-direction control





Air-flow from the indoor unit is automatically adjusted to always maintain a comfortable environment — even when occupancy changes.



FXZQ_TBVJU VISTA 2 x 2 Cassette Unit for VRV



Condensate Pump as Standard



Outside Air Integration Possible



Filter Included

Designer Comfort

VISTA is a remarkable blend of iconic design and engineering excellence with an elegant white or a silver and white finish. Fitting within the ceiling grid, VISTA is stylish, low profile, and compact. Energy efficiency and comfort can be enhanced through the combined use of optional floor and presence sensors. It is also possible to close individual louvers via the wired remote control for personalized comfort.

Features and Benefits

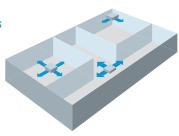
- » New 0.5 ton (5,800 Btu/h) size.
- » Seamless integration in standard architectural ceiling tiles, eliminating any overlap of adjacent tiles.
- » Energy efficient operation thanks to specially developed small tube heat exchanger and two optional intelligent sensors.
- » The use of a High-Efficiency DC fan motor reduces operational power input up to 48% compared to the previous generation.
- » Provides high degree of control for auxiliary heating devices, with independently configurable on/off temperature values.
- » Direct integration of fresh air through a factory knock out.





Flexible Airflow Patterns

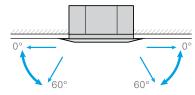
The four air louvers in the unit enables comfortable space environment in many different room layouts.



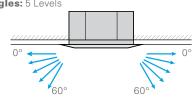
(option)

Airflow Angles

Auto Swing: Wide discharge angle: 0° to 60°



Fixed Angles: 5 Levels



Angles can be also set on site to prevent drafts (0°-35°) or soiling of the ceiling (25°-60°), other than standard setting (0°-60°).

SPECIFICATI	ONS		0.5 TON	0.6 TON	0.75 TON	1 TON	1.25 TON	1.5 TON				
Model Name			FXZQ05TBVJU	FXZQ07TBVJU	FXZQ09TBVJU	FXZQ12TBVJU	FXZQ15TBVJU	FXZQ18TBVJU				
Capacity Index			5.8	7.5	9.5	12	15	18				
Power Supply	Power Supply V/ph/Hz			208/230VAC, 60Hz, 1 phase								
Nominal Coolin	g Capacity*1	Btu/h (kW)	5,800 (1.7)	7,500 (2.2)	9,500 (2.8)	12,000 (3.5)	15,000 (4.5)	18,000 (5.3)				
Nominal Heatir	ng Capacity*2	Btu/h (kW)	6,500 (1.9)	8,500 (2.5)	10,500 (3.1)	13,500 (4.0)	17,000 (5.0)	20,000 (5.9)				
	Туре		Turbo Fan									
F	Motor Output	W	50	0								
Fan	Air Flow Rate (H/M/L)	CFM	300 / 247 / 229	307 / 264 / 229	317 / 282 / 229	353 / 300 / 247	405 / 335 / 282	511 / 441 / 353				
	Drive Type		DC Direct Drive									
Dimensions - U	Dimensions - Unit Body (H x W x D) in. (mm)			10-1/4 x 22-5/8 x 22-5/8 (260x575x575)								
Dimensions - D	ecoration Panel (H x W x D)	in. (mm)	1-13/16 x 24-7/16 x	24-7/16 (46x620x620))							
Weight (net)		lb. (kg)	40.4 (18.3)			47 (21.3)						
Condensate Pu	mp Lift	in. (mm)	24-15/16 (630)									
Sound Pressure	e Level (H/M/L speed)	dB(A)	32 / 29.5 / 25.5		33 / 30 / 29.5	33.5 / 30 / 26	37 / 32 / 28	43 / 40 / 33				
	Liquid	in.	1/4 (Flare)									
Pipe Connections	Gas	in.	1/2 (Flare)									
COMMECTIONS	Condensate Drain	in.	VP20									
Refrigerant Cor	ntrol		Electronic Expansion	on Valve								
Maximum Over	current Protection Device	А	15									
Minimum Circu	it Ampacity	А	0.3			0.4		0.6				
Decoration Par	el – White		BYFQ60C3W1W									
Decoration Par	el – Silver/White		BYFQ60C3W1S									

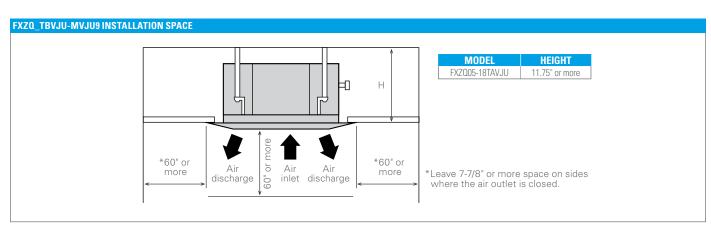
Note: 1 Nominal cooling capacities are based on the following conditions: 80°F DB / 67°F WB (26.7°C DB / 19.4°C WB) return air temperature; 95°F DB (35°C DB) outdoor temperature; 25 ft. (7.6 m) equivalent refrigerant piping.

 $^{^{\}circ 2}$ Nominal heating capacities are based on the following conditions: 70°F DB (21.1°C DB) return air temperature; 47°F DB / 43°F WB (8.3°C DB / 6.1°C WB) outdoor temperature; 25 ft. (7.6 m) equivalent refrigerant piping.

FXZQ_TBVJU ACCESSORIES										
Model Name	FXZQ05TBVJU	FXZQ07TBVJU	FXZQ09TBVJU	FXZQ12TBVJU	FXZQ15TBVJU	FXZQ18TBVJU				
Navigation Remote Controller*			BRC	1E73						
DKN Cloud Wi-Fi Adaptor	AZAI6WSCDKA									
Madoka Remote Controller	BRC1H71W									
Button Sensor Kit	KRCSH2018-01									
Daikin One+ Smart Thermostat	DTST-ONE-ADA-A									
DKN Plus Interface	AZAI6WSPDKC									
Adaptive Touch Controller	BACRC-T-P01/ BACRC-TH-P01/ BACRC-THO-P01/ BACRC-THOC-P01									
Infrared Remote Controller - White**			BRC08	2A42W						
Infrared Remote Controller - Silver**			BRC08	32A42S						
Space and Presence Sensor Kit - White**			BRYQ	60AAW						
VISTA Decoration Panel - White			BYFQ60	C3W2W						
Legacy MVJU9-style Decoration Panel			BYFQ6	0B3W1						
Remote Sensor Kit			KRCS	01-6B						
Wiring Adaptor PCB (interface with aux heater, humidifier, OA damper/fan)	KRC1C75									
Long-Life Replacement Filter	KAFQ441BA60									
Sealing Member of Air Discharge Kit	BDBHQ44C60									
Fresh Air Intake Kit			KDDQ4	44XA60						

^{*}Optional face plates to provide a more intuitive user interface and disable specific functions

^{**}Not compatible with the legacy-style decoration panel



FXEQ_PVJU

Ceiling-Mounted Cassette (Single Flow)



Condensate Pump as Standard



Outside Air Integration Possible

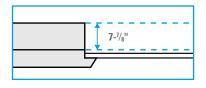


Filter Included

Slim and Compact Design for Installation Flexibility

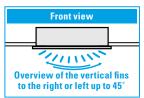
Features and Benefits

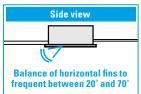
» The main body of the unit is optimized to be a compact design.
Only 7-1/8" in height and a width of 18-1/2" making it possible to



use this style of indoor unit in the tightest of spaces.

» The innovative discharge air louver design forces air in heating mode to ground level to improve the overall space heating effect of the indoor unit.





- » The unit is equipped with both horizontal and vertical louvers that can be freely adjusted with the remote controller providing a capability to optimize the airflow and throw to suit your room design.
- » The utilization of both a DC-style Fan Motor and integrated Condensate Pump allow for improvements in energy consumption as well as lower operating sound levels than other styles of indoor units.
- » This Indoor unit can be set to 5 predetermined fan speeds using the BRC1E73 wired remote controller, which allows for optimum and comfortable airflow.







(option)



BRC1H71W

(option)



AZAI6WSCDKA



(option)

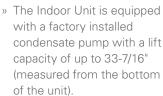




BACRC-TH-P01, BACRC-THO-P01, BACRC-THOC-P01 (option)

- » A Ventilation Air knock-out is provided to allow up to 15% of the rated airflow through the unit to be pretreated outside air.
- » The innovative "smooth finish" decoration panel design

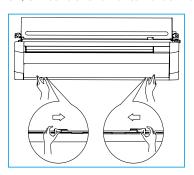
helps to minimize dust and dirt build-up and facilitates easier cleaning.





» The units are equipped with customizable auxiliary heat control settings to facilitate the





» For ease of service and maintenance activities, it is possible to access the main components of the unit by only removing the decoration panel.

31-1/2"

FXEQ_PVJI	J SPECIFICA	TIONS		0.6 TON	0.75 TON	1.0 TON	1.25 TON	1.5 TON	2 TON				
Model				FXEQ07PVJU	FXEQ09PVJU	FXEQ12PVJU	FXEQ15PVJU	FXEQ18PVJU	FXEQ24PVJU				
Power Supply	1			1 phase 60Hz 208/230V									
Cooling capacity		*1,*3	Btu/h	7500	9500	12000	15000	18000	24000				
Heating capacity		*2,*3	Btu/h	8500	10500	13500	17000	20000	27000				
	Min. cir	cuit amps (MCA)	А	0.3	0.4	0.4	0.5	0.5	0.7				
Electrical	Max. over	rcurrent protection (MOP)	А	15	15	15	15	15	15				
Casing/color						Galvanize	ed steel plate						
Dimensions: (H x W x D)		in.		7-7/ ₈ x 18-1/	⁄2 x 33-1-1/16		7- ⁷ / ₈ x 18-1/ ₂	x 48-13/16				
		Type				Sirc	occo fan						
Fan	Air flow rate (Dry coil)	Cooling (H/HM/M/ML/L)	CFM	212/191/173/155/141	244/226/205/187/170	283/265/247/223/194	346/311/276/247/219	441/403/367/336/307	530/481/431/389/346				
	Drive			Direct-Drive									
Sound pressu	re level	Cooling (H/HM/M/ML/L)	dBA	30/29/28/27/26	32/31/30/29/28	35/34/33/32/30	38/37/35/33/31	38/37/35/33/31	43/41/39/37/35				
Weight			lbs.		38	5	1						
D' '	l	Liquid	in.		ø ³ / ₈ (flare connection)								
Piping connections		Gas	in.		ø ½ (flare connection)								
		Drain	in.			PVC26 (0.D. 1	-1/32 x I.D. 13/16						
Drain pump li	ft		in.		25								
Refrigerant co	ontrol					Electronic e	expansion valve						
Connectable (outdoor unit					R-410A	VRV series						
		Model			BYEP40AW1 BYEP63AW1								
Decoration panel		Color											
(required	Dimensio	ns (H x W x D)	in.		3-3/16 x 21-	/16 x 21-5/8 x 53-5/32							
option)		Air filter			Resin net (with mold resistant)								
	V	Veight	lbs.		1	7.6		2	2				

Note:

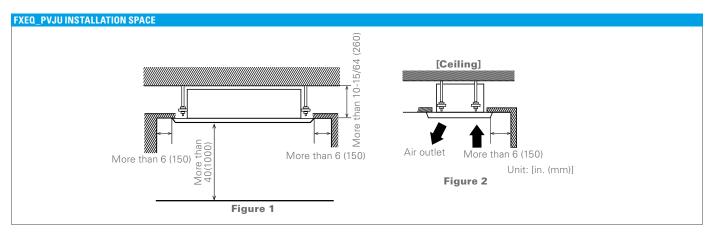
*1. Nominal cooling capacities are based on the following conditions: return air temperature: 80.0°F DB (26.7°C DB), 67.0°F WB (19.4°C WB), outdoor temperature: 95.0°F DB (35.°C DB equivalent ref. piping: 25ft. (7.6m) (Horizontal)

*2. Nominal heating capacities are based on the following conditions: return air temperature: 70.0°F DB (21.1°C DB), outdoor temperature: 47.0°F DB (8.3°C DB), 43.0°F DB (6.1°C WB) equivalent ref. piping: 25ft. (7.6m) (Horizontal)

*3. Capacities are net, including a deduction for cooling (an addition for heating) for indoor fan motor heat.

FXEQ_PVJU ACCESSORIES											
Model		FXEQ07PVJU	FXEQ09PVJU	FXEQ12PVJU	FXEQ15PVJU	FXEQ18PVJU	FXEQ24PVJU				
Decoration panel		BYEP40AW1 BYEP63AW1									
Wired remote controller			BRC1E73								
Madoka Remote Controller			BRC1H71W								
Button Sensor Kit			KRCSH2018-01								
Daikin One+ Smart Thermostat		DTST-ONE-ADA-A									
DKN Plus Interface				AZA	AI6WSPDKC						
Adaptive Touch Controller			BACF	C-T-P01/ BACRC-TH-P01	/ BACRC-THO-P01/ BACRC-	-THOC-P01					
Remote sensor				KI	RCS01-4B						
Wiring adaptor printed circuit board	2		KRP1C75								
Group control adaptor printed circuit board	2		KRP4A74								
Adaptor mounting box		KRP1B101									

Note: *1.Electrical box (No.5-1/6-1) is required for controller (No. 5/6) *2. Adaptor mounting box (No.12) is necessary.



FXHQ_MVJU Ceiling-Suspended Unit



Slim, Efficient, Quiet, Easy to Maintain

With its slim, elegant design, the FXHQ ceiling-suspended unit is a great fit for any light commercial space. Wide air openings provide a comfortable airflow and an innovative stream fan ensures quiet operation, making it ideal for retail stores, restaurants, classrooms and conference rooms.

Features and Benefits

- One of our slimmest indoor units (less than 8") fits within any interior design
- » Wide air discharge outlet distributes a comfortable airflow throughout the entire space with throw of up to 25 ft.
- » Innovative stream fan technology keeps sound pressure levels low
- » Smooth flat louver design makes cleaning simple
- » Long-life filter is standard
- » Models range from 12 MBH to 36 MBH









BRC1E73 (option)

AZAI6WSCDKA (option)

BRC4C82 (option)









BRC1H71W (option)

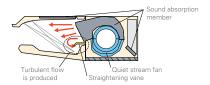
AZAI6WSPDKC (option)

DTST-ONE-ADA-A (option)

BACRC-T-P01, BACRC-TH-P01, BACRC-THO-P01, BACRC-THOC-P01 (option)

Quiet Stream Fan (side view)

Uses the quiet stream fan and many more advanced technologies.





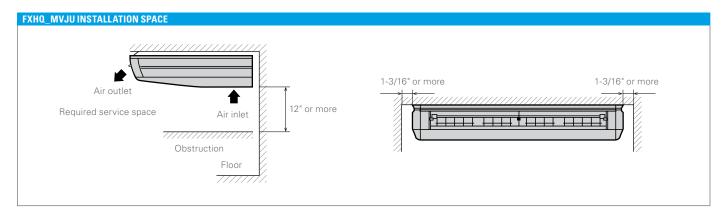
FXHQ_MVJU SPECIFIC	CATIONS		1 TON	2 TON	3 TON			
Model Name			FXHQ12MVJU	FXHQ24MVJU	FXHQ36MVJU			
Power Supply		V/ph/Hz		208-230/1/60				
Rated Cooling Capacity		BTU/h	12,000	12,000 24,000				
Rated Heating Capacity		BTU/h	13,500	27,000	40,000			
Airflow Rate (H/L)		CFM	410/340	710/600	830/670			
Weight		lbs.	55	80	90			
Height		in.		7-11/16				
Width		in.	37-13/16	55-1/8	62-5/8			
Depth		in.		26-3/4				
Sound Pressure (H/L)		dB(A)	42/33	44/36	46/41			
Condensate Pipe Connection	on	in. O.D.	1					
Dina Connections	Gas	in.	1/2 (Flare) 5/8 (Flare)					
Pipe Connections	Liquid	in.	1/4 (Flare)	3/8 (F	lare)			
Refrigerant				R-410A				
Refrigerant Control				Electronic Expansion Valve				
Maximum Overcurrent Prof	tective Device	А		15				
Minimum Circuit Amps	Minimum Circuit Amps A		0.8	1.0	1.4			
Protection Devices			Fuse and Fan Motor Thermal Protector					
External Finish			White Casing					
Standard Filter Type				Resin Net (with Mold Resistant)				

Cooling Mode Indoor: 80°F DB / 67°F WB Outdoor: 95°F DB Pipe Length: 25 ft. Level Difference: 0 ft. Heating Mode Indoor: 70°F DB Outdoor: 47°F DB / 43°F WB Pipe Length: 25 ft. Level Difference: 0 ft.

Note: Specifications are subject to change without notice

FXHQ_MVJU ACCESSORIES							
Model Name	FXHQ12MVJU	FXHQ36MVJU					
Navigation Remote Controller*	BRC1E73						
DKN Cloud Wi-Fi Adaptor		AZAI6WSCDKA					
Madoka Remote Controller	BRC1H71W						
Button Sensor Kit	KRCSH2018-01						
Daikin <i>One</i> + Smart Thermostat	DTST-ONE-ADA-A						
DKN Plus Interface		AZAI6WSPDKC					
Adaptive Touch Controller	BACRC-T-P01/	BACRC-TH-P01/ BACRC-THO-P01/ BACRC	-THOC-P01				
Wireless Remote Controller		BRC7E83					
Remote Sensor Kit		KRCS01-1B					
Wiring Adaptor PCB (interface with aux/primary heater, humidifier, OA damper/fan)		KRP1C74					
Group Control Adaptor PCB (connects to external BMS)		KRP4A72					
Replacement long-life filter	KAFJ501D56	KAFJ501D112	KAFJ501D160				
Condensate Pump	DACA-GP3-1						

^{*} Optional face plates available to provide a more intuitive user interface and disable specific functions





FXAQ_PVJU Wall-Mounted Unit



Stylish, Compact, Convenient, Comfortable

Daikin's wall-mounted units are ideal for cooling or heating smaller zones such as stores, offices, and restaurants. The compact, stylish design lets the unit blend discreetly into any interior design, and airflow can be supplied in any of five different directions and easily programmed via remote control.

Features and Benefits

- » Auto-swing mechanism ensures efficient air distribution via louvers that automatically close when the unit is turned off
- » Wide air discharge outlet distributes a comfortable airflow throughout the entire space
- » Horizontal louvers and front panel can be easily removed for cleaning
- » Drain pipe can be easily hidden from sight
- » Models range from 7.5 MBH to 24 MBH









BRC1E73 (option)

AZAI6WSCDKA (option)

BRC4C82 (option)









BRC1H71W (option)

AZAI6WSPDKC (option)

(option) BACRC-T-P01, BACRC-TH-P01, BACRC-THO-P01, BACRC-THOC-P01 (option)

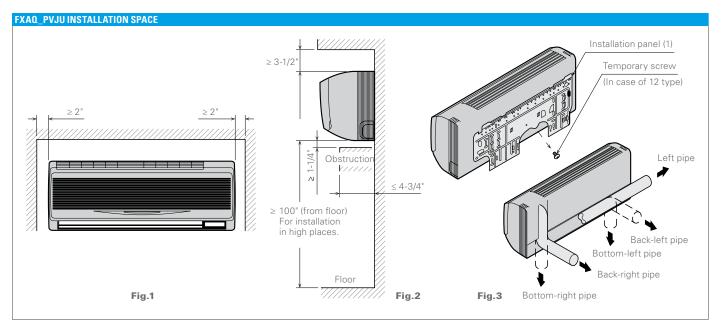


FXAQ_PVJU SPECIFICAT	IONS		0.6 TON	0.75 TON	1 TON	1.5 TON	2 TON			
Model Name			FXAQ07PVJU	FXAQ09PVJU	FXAQ12PVJU	FXAQ18PVJU	FXAQ24PVJU			
Power Supply		V/ph/Hz		208-230/1/60						
Rated Cooling Capacity		BTU/h	7,500	9,500	12,000	18,000	24,000			
Rated Heating Capacity BTU/h			8,500	10,500	13,500	20,000	27,000			
Airflow Rate (H/L) CFM			260/160	280/175	290/180	500/400	635/470			
Weight		lbs.		26			31			
Height		in.			11-3/8					
Width in.				31-1/4		41	-3/8			
Depth in.				9						
Sound Pressure (H/L)		dB(A)	36/31	37/31	38/31	43/37	47/41			
Condensate Pipe Connection		in. O.D.			11/16					
Pipe Connections	Gas	in.	1/2 (Flare) 5/8							
ripe connections	Liquid	in.		1/4 ((Flare)		3/8 (Flare)			
Refrigerant			R-410A							
Refrigerant Control					Electronic Expansion Valve					
Maximum Overcurrent Protec	tive Device	А			15					
Minimum Circuit Amps		А	0.4 0.5 0.6							
Protection Devices			Fuse and Fan Motor Thermal Protector							
External Finish			White Casing							
Standard Filter Type			Resin Net (washable)							

Cooling Mode Indoor: 80°F DB / 67°F WB Outdoor: 95°F DB Pipe Length: 25 ft. Level Difference: 0 ft. Heating Mode Indoor: 70°F DB Outdoor: 47°F DB / 43°F WB Pipe Length: 25 ft. Level Difference: 0 ft. **Note:** Specifications are subject to change without notice.

FXAQ_PVJU ACCESSORIES											
Model Name	FXAQ07PVJU	FXAQ09PVJU	FXAQ12PVJU	FXAQ18PVJU	FXAQ24PVJU						
Navigation Remote Controller*	BRC1E73										
DKN Cloud Wi-Fi Adaptor	AZAI6WSCDKA										
Madoka Remote Controller		BRC1H71W									
Button Sensor Kit	KRCSH2018-01										
Daikin One+ Smart Thermostat	DTST-ONE-ADA-A										
DKN Plus Interface			AZAI6WSPDKC								
Adaptive Touch Controller		BACRC-T-P01/BAC	CRC-TH-P01/BACRC-THO-P01	I / BACRC-THOC-P01							
Wireless Remote Controller			BRC7E818								
Remote Sensor Kit			KRCS01-1B								
Group Control Adaptor PCB (Connects to external BMS)	KRP4A71										
Condensate Pump	DACA-CP1-1										

^{*} Optional face plates available to provide a more intuitive user interface and disable specific functions





FXLQ_MVJU9Floor-Standing Unit



Versatile, Logical, Durable, Quiet

The ideal way to save space, our floor-standing units can easily be installed along a perimeter wall. The air distribution from these models will allow you to find the right balance for classrooms, churches, office hallways or similar spaces.

Features and Benefits

- » Ideal for installation beneath a window
- » Unit requires minimal installation space
- » Fitted with a washable long-life filter
- » Remote-control options available
- » Space-saving unit can be freestanding or wall-mounted
- » Models range from 7.5 MBH to 24 MBH





Outen 3



BRC1E73 (option)

AZAI6WSCDKA (option)

BRC4C82 (option)



BRC1H71W (option)



AZAI6WSPDKC (option)



DTST-ONE-ADA-A (option)



BACRC-T-P01, BACRC-TH-P01, BACRC-THO-P01, BACRC-THOC-P01 (option)

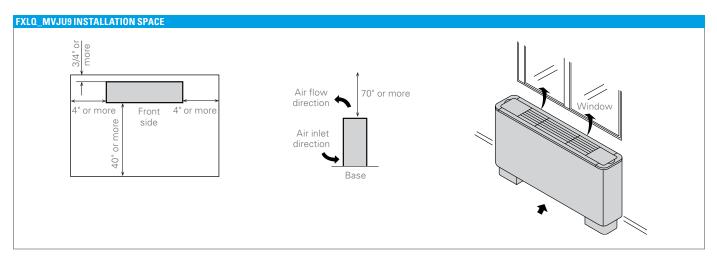


FXLQ_MVJU9 SPECIF	ICATIONS		0.6 TON	0.75 TON	1 TON	1.5 TON	2 TON			
Model Name			FXLQ07MVJU9	FXLQ09MVJU9	FXLQ12MVJU9	FXLQ18MVJU9	FXLQ24MVJU9			
Power Supply		V/ph/Hz		208-230/1/60						
Rated Cooling Capacity		BTU/h	7,500 9,500		12,000	18,000	24,000			
Rated Heating Capacity		BTU/h	8,500 10,500		13,500	20,000	27,000			
Airflow Rate (H/L) CFM			245/	/210	280/210	490/380	560/420			
Weight		lbs.	5	8	66	8	30			
Height		in.			23-5/8					
Width in.			39-	3/8	44-7/8	55-	7/8			
Depth		in.			8-3/4					
Sound Pressure (H/L)		dB(A)	35/	/32	36/33	40/35	41/36			
Condensate Pipe Connect	ion	in. O.D.	27/32							
Pipe Connections	Gas	in.		1/2 (Flare)	5/8 (Flare)				
· .	Liquid	in.		1/4 (Flare)		3/8 (Flare)			
Refrigerant				R-410A						
Refrigerant Control			Electronic Expansion Valve							
Maximum Overcurrent Protective Device		А	15							
Minimum Circuit Amps		А	0.	0.3 0.5 0.6						
Protection Devices Fuse and Fan Motor Thermal Protector										
External Finish Ivory White Casing										
Standard Filter Type					Resin Net (with Mold Resistant					

Cooling Mode Indoor: 80°F DB / 67°F WB Outdoor: 95°F DB Pipe Length: 25 ft. Level Difference: 0 ft. Heating Mode Indoor: 70°F DB Outdoor: 47°F DB / 43°F WB Pipe Length: 25 ft. Level Difference: 0 ft. **Note:** Specifications are subject to change without notice

FXLO_MVJU9 ACCESSORIES									
Model Name	FXLQ12MVJU9	FXLQ18MVJU9	FXLQ24MVJU9	FXNQ12MVJU9	FXNQ18MVJU9	FXNQ24MVJU9			
Navigation Remote Controller*	BRC1E73								
DKN Cloud Wi-Fi Adaptor	AZAI6WSCDKA								
Madoka Remote Controller	BRC1H71W								
Button Sensor Kit	KRCSH2018-01								
Daikin <i>One</i> + Smart Thermostat	DTST-ONE-ADA-A								
DKN Plus Interface			AZAI6V	VSPDKC					
Adaptive Touch Controller		BACRC-T-P	01/BACRC-TH-P01/BA	ACRC-THO-P01/BACRO	C-THOC-P01				
Wireless Remote Controller			BRC	4C82					
Remote Sensor Kit			KRCS	01-1B					
Wiring Adaptor PCB (interface with aux/primary heater, humidifier, OA damper/fan)	KRP1C74								
Group Control Adaptor PCB (connects to external BMS)			KRP	4A71					

^{*} Optional face plates available to provide a more intuitive user interface and disable specific functions





Daikin Zoning Kit

Kits and Accessories



The optional Daikin Zoning Kit (DZK) increases the flexibility of the Daikin VRV systems by adding a Zoning

Box to an indoor unit fan coil, allowing several separate ducts to supply air to different individually-controlled zones in the building. A zone can be a room, part of room, or several rooms. This flexible and scalable Zoning Kit integrates seamlessly with the indoor unit fan coil controls. The DZK system controls work together with the regular Daikin zone controller (i.e. BRC1E73) to establish the required set-point, fan speed and mode of operation that is then requested to the *VRV* indoor unit via the Daikin zone controller. This allows the internal DZK control algorithms to look at the number of zone dampers in operation, and at what position the dampers need to be and adjust the *VRV* indoor unit operation accordingly. The DZK system is not directly compatible with the suite of Daikin centralized control options such as *iTM*.

A complete Daikin Zoning Kit consists of Zoning Box (with Control Board), Wired Thermostat, and Wireless Thermostats. The optional DZK *BACnet* Interface enables any *BACnet*/IP compatible Building Management System to be used for remote monitoring and control of the DZK.

Wired Thermostat

The 4th generation DZK introduces a software redesign for the Wired thermostat. The revised software offers a simplistic interface for commissioning DZK controls for an enhanced user experience.



The Wired thermostat in the DZK is a graphical colored, touch-screen interface with text menus, intuitive icons, and guided scheduling capability. It displays temperatures and operating values, and selects the operating mode for the system.

Wireless Thermostats

The optional Wireless thermostat offers a backlit, low energy E Ink display with capacitive touch buttons. The user can adjust the zone set point temperature, set user mode schedules, activate local ventilation, and more.



The optional Wireless Lite thermostat offers a sleek, simple user interface to adjust the local zone set point temperature using led-lit capacitive touch buttons.





Zoning Box with Control Box (Model Depends on Indoor Unit)

The Zoning Box in the Daikin Zoning
Kit mounts easily on Daikin's Indoor
Unit FXMQ-P or FXSQ series fan
coils. It consists of the enclosure,
individually motorized dampers, and a
control box. It is available in different sizes
and damper configurations and by utilizing
ducts for air supply it can be used to control
the air temperature in up to 6 zones. The wired
thermostat and the wireless thermostats provide temperature inputs and user interfaces for programming
and adjustment of the control functions for each zone.

Daikin BACnet HUB4 Module

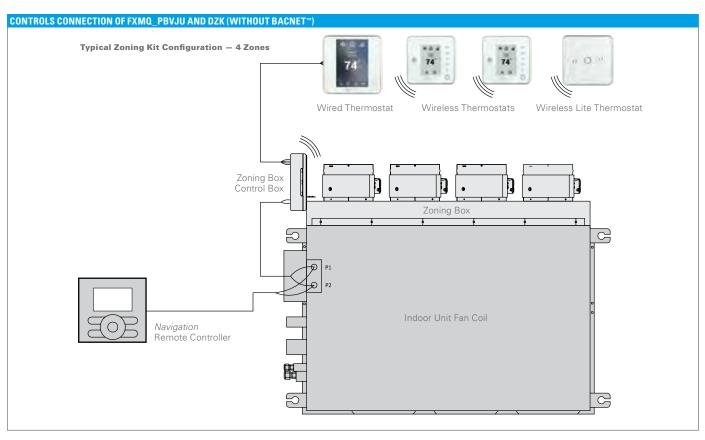
The DZK BACnet™ HUB module will work with any BACnet/IP & BACnet/MSTP compatible Building Management System. The DZK BACnet Hub is now Wi-Fi capable and provides remote access via the Airzone Cloud app or device web browser. (DZK-BACnet-HUB4)



DAIKIN ZONII	DAIKIN ZONING KIT (DZK) - GENERAL TECHNICAL DATA											
DZK Model		DZKS015E3-4	DZKS015E4-3	DZKS030E4-3	DZKS030E5-4	DZKS048E4-4	DZKS048E6-4	DZK030E4-4	DZK030E5-4	DZK048E4-4	DZK048E6-4	
Height	in.	9-5/8	9-5/16	9-5/8	9-5/16	9-5/8	9-5/16	10-7/16	10-1/4	10-7/16	10-1/4	
Width	in.	34-0	3/16	43-	5/8	53-	7/16	43-	9/16	53-7	7/16	
Depth	in.		10-7/16									
Weight	lb.	16	18	18	20	18	23	18	20	20	23	
No. of Zones		3	4	4	5	4	6	4	5	4	6	
Ø of Outlets	in.	8	6	8	6	8	6	8	6	8	6	
	VAC					1	10/230 VAC					
Power Supply	ph		1									
	Hz						60					

DAIKIN ZONING KIT (DZK) - COMPATIBILITY						
<i>VRV</i> Indoor Unit	DZKS015E4-4	DZKS015E4-4	DZK S030E4-4	DZK S030E5-4	DZKS048E4-4	DZKS048E6-4
FXSQ15TAVJU	•					
FXMQ15/18/24TBVJU						
FXMQ30/36/48TBVJU						•
DZK-MTS-3-W*	•					•
DZK-ZTS-4-W	•	•	•		•	•
DZK-LTS-3-W	•	•	•		•	•
DZK-BACNET-HUB4	•	•	•	•	•	•

^{*}Minimum (1) required per DZK Zoning Kit







VRV Products Outdoor Units



VRV EMERION

Air-Cooled Heat Recovery



Daikin *VRV EMERION* is available in single and dual-module lineups. The introduction of new 16-20T single modules allows a system capacity of up to 40 Tons with just two modules. This helps reduce the overall space required for mechanical equipment and optimizes total project costs.

Features and Benefits

- » New Simple and Stylish design with expanded line up with single-module units from 6 – 20 T and dual-modules up to 40 T.
- » Space-saving 16 20 T single module units provide up to 34% footprint and up to 500 lbs./unit weight reduction compared to previous series².
- » High energy efficiency with IEERs up to 30.0 delivers up to 30% efficiency increase compared to previous VRV systems.
- » Year-round comfort and energy savings with Daikin's Variable Refrigerant Temperature technology (VRT), compared to standard VRF and previous VRV systems.
- » Increased piping lengths of up to 361 ft. vertical separation between ODU and IDU provide additional application flexibility compared to previous VRV systems¹.
- » Heating down to -13°F as standard and high heating capacities at 17°F make it an ideal choice for all-electric heat pump solutions.
- » Continuous heating during defrost capability with single module (16 T – 20 T) and all dual module systems¹.
- » Hot gas defrost circuit allows for installation without base pan heater.
- » Sealed e-box design with an ingress protection rating of IP55 provides for high dust and moisture protection.
- » Dual-fuel ready with connectivity to Daikin communicating gas furnace or all-electric heat pump heating for optimized operational costs based on utility rates.
- » Design flexibility to enlarge system from single to a dual-module without changes to installed main pipe sizes for phased installation or tenant fit-out buildings.
- » Meets several local code compliance certifications such as OSHPD Seismic, Miami Dade Wind, and Chicago pressure relief codes.
- » Reduced wiring costs with up to 34% reduction in MCA values compared to previous series.



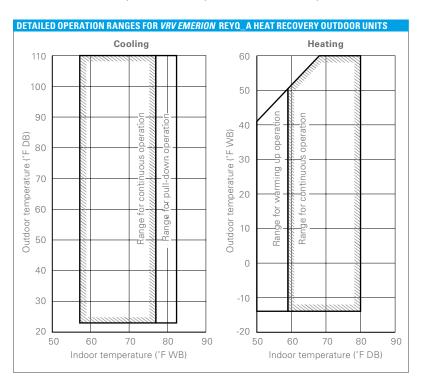
- » Engineered for ease of installation and service with three-segment panel design.
- » Enhanced installation and serviceability with increased space for easy field piping connections to service valves¹.
- » Simplified diagnosis with built-in data recorder which stores up to 45 minutes of operational data.
- » Integrates with new Daikin *HERO* ecosystem, an IoT-based remote monitoring and diagnostics platform.
- ¹ Refer to engineering and installation manuals for application rules.
- ² Model specific; check product specification for details.

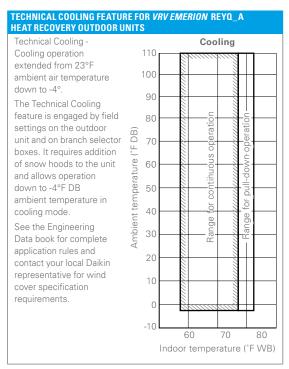


* Complete commercial warranty details available from your local distributor or manufacturer's representative or at www.daikincomfort.com or www.daikinac.com.

VRV EMERION CEI	RTIFIED D	ATA - HEA	T RECOVI	ERY, -230\	//60HZ/3P	H, 460V/6	OHZ/3PH									
Product#	Capacity (Tons)	IEER Non-Ducted	IEER Ducted	IEER Mixed	SCHE Non-Ducted	SCHE Ducted	SCHE Mixed	COP @ 47°F Non-Ducted	COP @ 47°F Ducted	COP @ 47°F Mixed	COP @ 17°F Non-Ducted	COP @ 17°F Ducted	COP @ 17°F Mixed	EER Non-Ducted	EER Ducted	EER Mixed
REYQ72AA	6	28.00	23.00	25.50	26.10	22.00	24.05	4.35	3.58	3.97	2.50	2.40	2.45	15.70	12.80	14.25
REYQ96AA	8	30.00	25.30	27.65	26.10	21.10	23.60	4.30	3.56	3.93	2.48	2.25	2.37	14.60	12.80	13.70
REYQ120AA	10	27.50	23.50	25.50	26.10	22.20	24.15	4.00	3.48	3.74	2.38	2.25	2.32	13.20	12.40	12.80
REYQ144AA	12	26.50	22.50	24.50	25.60	22.10	23.85	3.80	3.35	3.58	2.20	2.10	2.15	12.50	12.00	12.25
REYQ168AA	14	24.00	21.40	22.70	25.60	22.30	23.95	3.50	3.20	3.35	2.10	2.10	2.10	11.50	11.10	11.30
REYQ192AA	16	24.00	21.00	22.50	26.60	22.80	24.70	3.85	3.45	3.65	2.05	2.05	2.05	12.30	11.50	11.90
REYQ216AA	18	23.00	20.50	21.75	25.50	21.90	23.70	3.70	3.25	3.48	2.05	2.05	2.05	11.50	11.00	11.25
REYQ240AA	20	21.60	19.70	20.65	25.60	21.80	23.70	3.45	3.20	3.33	2.05	2.05	2.05	11.00	10.80	10.90
REYQ264AA	22	23.90	19.20	21.55	26.20	18.20	22.20	3.70	3.20	3.45	2.35	2.10	2.23	12.00	10.60	11.30
REYQ288AA	24	23.20	19.30	21.25	23.40	20.00	21.70	3.60	3.27	3.44	2.41	2.13	2.27	12.00	11.00	11.50
REYQ312AA	26	22.80	19.20	21.00	24.40	20.80	22.60	3.60	3.25	3.43	2.35	2.10	2.23	11.30	10.80	11.05
REYQ336AA	28	22.10	18.60	20.35	23.40	19.80	21.60	3.60	3.23	3.42	2.20	2.10	2.15	10.50	10.60	10.55
REYQ360AA	30	21.00	18.20	19.60	23.00	19.40	21.20	3.60	3.21	3.41	2.05	2.05	2.05	11.50	10.70	11.10
REYQ384AA	32	22.00	18.80	20.40	22.00	17.00	19.50	3.40	3.25	3.33	2.05	2.05	2.05	10.70	10.50	10.60
REYQ408AA	34	21.50	18.40	19.95	21.90	18.40	20.15	3.40	3.25	3.33	2.05	2.05	2.05	10.70	10.50	10.60
REYQ432AA	36	21.10	18.10	19.60	20.30	18.20	19.25	3.40	3.25	3.33	2.05	2.05	2.05	10.70	10.10	10.40
REYQ456AA	38	20.20	17.50	18.85	18.90	18.00	18.45	3.40	3.25	3.33	2.05	2.05	2.05	9.90	9.80	9.85
REYQ480AA	40	19.40	17.20	18.30	16.90	16.50	16.70	3.40	3.25	3.33	2.05	2.05	2.05	9.70	9.60	9.65

Certified efficiency data in accordance with ANSI/AHRI Standard 1230 2014, "Performance Rating of Variable Refrigerant Flow Multi-Split Air Conditioning and Heat Pump Equipment" for the VRV series. The VRV EMERION series has been designed and optimized to meet or exceed the latest minimum efficiency requirements in 10 C.F.R. Part 431 as determined by the U.S. Department of Energy (DOE) and baseline efficiencies as defined by ASHRAE 90.1 2016. Systems under 65MBH are currently certified to AHRI 210/240. IEER ratings are as defined in ASHRAE 90.1 2016.





VRV EMERION Air-Cooled Heat Recovery (cont.)

IECHNICAL	. DATA FOR <i>VRV EMERION</i>	- AAIJA/A												
	I		6 Ton	8 Ton	10 Ton	12 Ton	14 Ton	16 Ton	18 Ton	20 Ton				
	208-230V/3Ph/60H	Z	REY072AATJA	REYQ96AATJA	REY0120AATJA	REYQ144AATJA	REYQ168AATJA	REYQ192AATJA	REY0216AATJA	REYQ240AATJA				
Model	460V/3Ph/60Hz		REY072AAYDA	REYQ96AAYDA	REYQ120AAYDA	REYQ144AAYDA	REYQ168AAYDA	REYQ192AAYDA	REY0216AAYDA	REY0240AAYDA				
	Combination													
	Rated Cooling Capacity	BTU/h	69,000	92,000	114,000	138,000	160,000	184,000	206,000	228,000				
	Rated Heating Capacity	BTU/h	77,000	103,000	129,000	154,000	180,000	206,000	232,000	256,000				
	Operation Range Cooling	°F (°C) DB				-4* - 122	(-20* - 50)							
Performance	Operation Range Heating	°F (°C) WB				-13 – 60 ((-25 — 15.6)							
	Sound Pressure	dB(A)	58	61	61	65	65	67	68	69				
	Airflow	CFM	6200	8965	8965	9675	9675	13650	14505	14505				
	Fan ESP, Standard/Max	in. W.G.				0.12	/ 0.32							
	Compressors, all inverter	Ωty	1				2							
Compressor	Revolutions per minute	RPM	4212	4482 + 4482	5934 + 5934	5496 + 5496	6684 + 6684	5586 + 5586	6294 + 6294	7272 + 7272				
	Capacity Control Range	%	7-100	4-100	3-100	3-100	2-100	4-100	3-100	3-100				
	Maximum Vertical Pipe Length Above Unit ft. 164 (361 With Field Setting)*													
	Maximum Vertical Pipe Length Below Unit	ft.				130 (361 With	Field Setting)*							
Refrigerant Piping, Layout	Maximum Vertical Pipe Length Between IDU	ft.				1	00							
	Maximum Actual Pipe Length	ft.		541										
	Maximum Equivalent Pipe Length	ft.		620										
	Maximum Total Pipe Length	ft.				3,	280							
	Liquid Pipe, Main Line	in.	3/8	3/8	1/2	1/2	5/8	5/8	5/8	5/8				
Refrigerant Piping,	Suction Gas Pipe, Main Line	in.	3/4	7/8	1-1/8	1-1/8	1-1/8	1-1/8	1-1/8	1-3/8				
Connections	Discharge Gas Pipe, Main Line	in.	5/8	3/4	3/4	7/8	7/8	1-1/8	1-1/8	1 1/8				
Connection	Standard Connectable Indoor Unit Ratio	%				50 -	· 200¹							
Ratio	Maximum Number of Indoor Units	Qty	12	16	20	25	29	33	37	41				
	Maximum Overcurrent Protection, MOP (208-230V / 460V)	А	35 / 15	40 / 20	45 / 20	60 / 25	70 / 30	70 / 35	80 / 35	90 / 40				
Electrical	Minimum Circuit Amps, MCA (208-230V / 460V)	А	27.3 / 12.4	34.1 / 16.4	36.5 / 16.6	47.8 / 21.3	54.9 / 24.9	59.8 / 28.3	67.2 / 29.9	73.7 / 33.4				
	Compressor Rated Load Amps, (208-230V / 460V)	А	11.1 / 5.1	7.6 + 7.6 / 3.4 + 3.5	10.5 + 10.6 / 4.8 + 4.8	10.0 + 15.8 / 4.5 + 7.2	12.5 + 20.0 / 5.7 + 9.1	16.6 + 16.6 / 7.5 + 7.6	20.0 + 20.0 / 9.1 + 9.1	24.3 + 24.4 / 11.0 + 11.1				
	Factory Refrigerant Charge	lbs.	23.4				25.8							
to ta	Weight (208-230V / 460V)	lbs.	509 / 525	710 / 725	712 / 728	785 / 800	787 / 802	957 / 972	957 / 972	957 / 972				
Unit	Dimensions (H x W x D)	in.	65-3/8 x 36-5/8 x 30-1/8		65-3/8 x 48-	13/16 x 30-1/8	65							

¹Varies based on indoor model selected *Refer to engineering and installation manuals for rules and conditions

22 Ton	24 Ton	26 Ton	28 Ton	30 Ton	32 Ton	34 Ton	36 Ton	38 Ton	40 Ton			
REYQ264AATJA	REYQ288AATJA	REY0312AATJA	REYQ336AATJA	REYQ360AATJA	REYQ384AATJA	REYQ408AATJA	REYQ432AATJA	REYQ456AATJA	REYQ480AATJA			
REYQ264AAYDA	REY0288AAYDA	REY0312AAYDA	REYQ336AAYDA	REY0360AAYDA	REY0384AAYDA	REYQ408AAYDA	REYQ432AAYDA	REYQ456AAYDA	REYQ480AAYDA			
1 x REYQ120AA 1 x REYQ144AA	2 x REYQ144AA	1 x REYQ144AA 1 x REYQ168AA	2 x REYQ168AA	1 x REYQ168AA 1 x REYQ192AA	2 x REYQ192AA	1 x REYQ192AA 1 x REYQ216AA	2 x REYQ216AA	1 x REY0216AA 1 x REY0240AA	2 x REYQ240AA			
252,000	274,000	296,000	320,000	342,000	364,000	388,000	410,000	434,000	456,000			
282,000	294,000	320,000	338,000	376,000	386,000	394,000	404,000	414,000	424,000			
				-4* - 12	22 (-20* – 50)							
				-13 — 60	0 (-25 — 15.6)							
67	69	69	69	70	71	71	72	72	73			
8965 + 9675	9675 + 9675	9675 + 9675	9675 + 9675	9675 + 13650	13650 + 13650	13650 + 14505	14505 + 14505	14505 + 14505	14505 + 14505			
					2 / 0.32							
2+2 (5934+5934)+ (5496+5496)+ (5496+5496)+ (6684+6684)+ (6684+6684)+ (5586+5586)+ (6294+6294)+ (6294+6294)+ (7272+727)												
(5496 + 5496)	(5496 + 5496)	(6684 + 6684)	(6684 + 6684)	(5586 + 5586)	(5586 + 5586)	(6294 + 6294)	(6294 + 6294) +	(7272 + 7272)	(7272 + 7272) + (7272 + 7272)			
1-100	1-100	1-100	1-100	1-100	1-100	1-100	1-100	1-100	1-100			
164 (361 With Field Setting)*												
130 (361 With Field Setting)*												
100												
541												
					620							
					3280							
3/4	3/4	3/4	3/4	3/4	3/4	3/4	3/4	3/4	3/4			
1-3/8	1-3/8	1-3/8	1-3/8	1-5/8	1-5/8	1-5/8	1-5/8	1-5/8	1-5/8			
1-1/8	1-1/8	1-1/8	1-1/8	1-3/8	1-3/8	1-3/8	1-3/8	1-3/8	1-3/8			
				50) - 200¹							
45	49	54	58	62			64					
45 + 60 / 20 + 25	60 + 60 / 25 + 25	60 + 70 / 25 + 30	70 + 70 / 30 + 30	70 + 70 / 30 + 35	70 + 70 / 35 + 35	70 + 80 / 35 + 35	80 + 80 / 35 + 35	80 + 90 / 35 + 40	90 + 90 / 40 + 40			
36.5 + 47.8 / 16.6+21.3	47.8 + 47.8 / 21.3 + 21.3	47.8 + 54.9 / 21.3 + 24.9	54.9 + 54.9 / 24.9 + 24.9	54.9 + 59.8 / 24.9 + 28.3	59.8 + 59.8 / 28.3 + 28.3	59.8 + 67.2 / 28.3 + 29.9	67.2 + 67.2 / 29.9 + 29.9	67.2 + 73.7 / 29.9 + 33.4	73.7 + 73.7 / 33.4 + 33.4			
(10.5 + 10.6) + (10.0 + 15.8) / (4.8 + 4.8) + (4.5 + 7.2)	(10.0 + 15.8) + (10.0 + 15.8) / (4.5 + 7.2) + (4.5 +7.2)	(10.0 + 15.8) + (12.5 + 20.0) / (4.5 + 7.2) + (5.7 + 9.1)	(12.5 + 20.0) + (12.5 + 20.0) / (5.7 + 9.1) + (5.7 + 9.1)	(12.5 + 20.0) + (16.6 + 16.6) / (5.7 + 9.1) + (7.5 + 7.6)	(16.6 + 16.6) + (16.6 + 16.6) / (7.5 + 7.6) + (7.5 + 7.6)	(16.6 + 16.6) + (20.0 + 20.0) / (7.5 + 7.6) + (9.1 + 9.1)	(20.0 + 20.0) + (20.0 + 20.0) / (9.1 + 9.1) + (9.1 + 9.1)	(20.0 + 20.0) + (24.3 + 24.3) / (9.1 + 9.1) + (11.0 + 11.1)	(24.3 + 24.3) + (24.3 + 24.4) / (11.0 + 11.1) + (11.0 + 11.1)			
					8 + 25.8							
712 + 785 / 728 + 800	785 + 785/ 800 + 800	785 + 787 / 800 + 802	787 + 787 / 802 + 802	787 + 957 / 802 + 972	957 + 957 / 972 + 972							
(65-3/8 x	48-13/16 x 30-1/8) +	(65-3/8 x 48-13/16 x	30-1/8)	(65-3/8 x 48-13/16 x 30-1/8) + (65-3/8 x 68-7/8 x 30-1/8)	(65-3/8 x 68-7/8 x 30-1/8) + (65-3/8 x 68-7/8 x 30-1/8)							



VRV IV X Air-Cooled Heat Recovery



Engineered and assembled in North America, Daikin's VRV IV X Heat Recovery adapts VRV to North American HVAC market needs by expanding the applications in which VRV can be leveraged to solve traditional HVAC challenges. Packed with advanced technology, the VRV IV X is the industry's first 3-phase variable refrigerant flow system with dual-fuel capability. The new series is equipped with features to optimize initial capital required on phased installations and provides ease of service and maintenance.

Features and Benefits

- » Adapting VRV to North American market needs
 - Industry's first 3-phase variable refrigerant flow system to integrate with communicating gas furnaces.
 - Design flexibility to enlarge system from single to dual module or dual to triple module without change to installed main pipe sizes¹.
 - Engineered to optimize capital on phased and tenant fit out commercial buildings.
 - Choice of gas furnace or heat pump heating for optimizing operational costs based on utility cost.
 - Year round comfort and energy savings with Variable Refrigerant Temperature (VRT) technology.
- » Technology that matters
 - Engineered with Daikin's patented vapor injection compressor technology.
 - Corrosion resistant up to 1000[†] hours Daikin Blue Fin coating as factory standard.
 - Heat exchanger engineered with a bottom refrigerant circuit that allows installation without base pan heater.
 - Refrigerant cooled inverter technology keeps PCB cool independent of ambient temperature.

» Engineered for maintenance

- New service window provides ease of access to the multi-functional display without removing the main electrical panel. The built-in multi-functional display is utilized for commissioning and maintenance and quickly converts to digital gauges to provide refrigerant pressure and temperatures.
- Multi-functional display eliminates the need to connect gauges during regular maintenance checks.
- Ease of commissioning with ability to program off site and upload using configurator tool.



Applications:











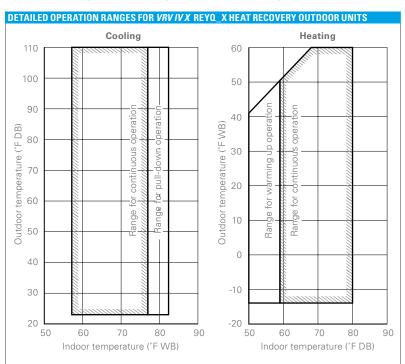



- Field performable intermittent outdoor fan operation to help minimize snow accumulation on fan blades when the system is in thermal off.
- Seamless integration with T-Series and Flex Branch Selector Boxes, M, P, and T-Series indoor units.
- Compatible with the full suite of Daikin VRV controls.
- Outstanding 10-Year Parts Warranty* as standard.
- * Complete commercial warranty details available from your local distributor or manufacturer's representative or at www.daikincomfort.com or www.daikinac.com.
- [†] When testing in accordance to ASTM B117 methodology.
- ¹ Refer to engineering manuals for design rules and pipe sizes.



VRV IV X CERTIFI	ED DATA -	HEAT RE	COVERY, -	230V/60H	Z/3PH, 46	0V/60HZ/3	PH									
Product#	Capacity (Tons)	IEER Non-Ducted	IEER Ducted	IEER Mixed	SCHE Non-Ducted	SCHE Ducted	SCHEMixed	COP @ 47°F Non-Ducted	COP @ 47°F Ducted	COP @ 47°F Mixed	COP @ 17°F Non-Ducted	COP @ 17°F Ducted	COP @ 17°F Mixed	EER Non-Ducted	EER Ducted	EER Mixed
REYQ72XA	6	25.20	21.30	23.25	26.10	22.00	24.05	4.30	3.68	3.99	2.50	2.25	2.38	15.80	13.90	14.85
REYQ96XA	8	27.80	21.90	24.85	26.40	21.10	23.75	4.23	3.56	3.90	2.63	2.31	2.47	14.60	12.50	13.55
REYQ120XA	10	25.50	22.60	24.05	26.00	22.00	24.00	3.81	3.48	3.65	2.54	2.28	2.41	13.20	12.30	12.75
REYQ144XA	12	23.50	21.60	22.55	25.50	22.00	23.75	3.75	3.42	3.59	2.16	2.12	2.14	11.90	11.60	11.75
REYQ168XA	14	22.30	20.40	21.35	25.50	22.20	23.85	3.55	3.30	3.43	2.08	2.05	2.07	10.70	10.70	10.70
REYQ192XA	16	22.60	21.40	22.00	26.60	22.80	24.70	3.85	3.67	3.76	2.50	2.37	2.44	13.00	13.00	13.00
REYQ216XA	18	23.10	21.70	22.40	25.50	21.90	23.70	3.76	3.52	3.64	2.34	2.20	2.27	12.40	12.30	12.35
REYQ240XA	20	22.20	20.00	21.10	25.60	21.80	23.70	3.68	3.39	3.54	2.34	2.16	2.25	11.60	11.70	11.65
REYQ264XA	22	21.60	18.00	19.80	26.10	18.20	22.15	3.62	3.20	3.41	2.22	2.07	2.15	11.20	10.40	10.80
REYQ288XA	24	21.00	17.90	19.45	23.30	19.90	21.60	3.51	3.20	3.36	2.20	2.06	2.13	11.00	10.30	10.65
REYQ312XA	26	20.40	18.00	19.20	24.30	20.70	22.50	3.56	3.20	3.38	2.09	2.05	2.07	10.10	9.90	10.00
REYQ336XA	28	20.00	17.30	18.65	23.30	19.80	21.55	3.53	3.20	3.37	2.12	2.05	2.09	9.90	9.50	9.70
REYQ360XA	30	20.00	18.80	19.40	23.00	19.40	21.20	3.56	3.20	3.38	2.25	2.10	2.18	10.90	10.60	10.75
REYQ384XA	32	19.00	17.60	18.30	21.90	17.00	19.45	3.21	3.20	3.21	2.22	2.06	2.14	9.70	9.90	9.80
REYQ408XA	34	17.20	17.70	17.45	21.80	18.30	20.05	3.21	3.20	3.21	2.09	2.05	2.07	9.80	9.70	9.75
REYQ432XA	36	16.20	17.30	16.75	20.20	18.10	19.15	3.21	3.20	3.21	2.08	2.06	2.07	9.80	9.70	9.75
REYQ456XA	38	16.20	16.70	16.45	18.80	17.90	18.35	3.21	3.20	3.21	2.07	2.05	2.06	9.30	9.50	9.40

Certified efficiency data in accordance with ANSI/AHRI Standard 1230 2014, "Performance Rating of Variable Refrigerant Flow Multi-Split Air Conditioning and Heat Pump Equipment" for the VRV series. The VRV IV X series has been designed and optimized to meet or exceed the latest minimum efficiency requirements in 10 C.F.R. Part 431 as determined by the U.S. Department of Energy (DOE) and baseline efficiencies as defined by ASHRAE 90.1 2016. Systems under 65MBH are currently certified to AHRI 210/240. IEER ratings are as defined in ASHRAE 90.1 2016.





Air-Cooled Heat Recovery (cont.)



			6 Ton	8 Ton	10 Ton	12 Ton	14 Ton	16 Ton	18 Ton	20 Ton				
	208-230V/3Ph/60H	Z		REYQ96XATJB	REY0120XATJB	REY0144XATJB		REY0192XATJB						
Model	460V/3Ph/60Hz Combination		REYQ72XAYDB	REYQ96XAYDB	REYQ120XAYDB	REYQ144XAYDB	REYQ168XAYDB	REYQ192XAYDB 2 x REYQ96XA	1 x REYQ96XA 1 x REYQ120XA	REYQ240XAYDE 2 x REYQ120XA				
	Rated Cooling Capacity	BTU/h	69,000	92,000	114,000	138,000	156,000	184,000	206,000	228,000				
	Rated Heating Capacity	BTU/h	77,000	103,000	129,000	154,000	174,000	206,000	232,000	256,000				
	Standard Operation Range Cooling	°F (°C) DB				23 to	122							
erformance	Standard Operation Range Heating	°F (°C) WB				-13 t								
	Sound Pressure	dB(A)	65	65	65	66	66	68	68	68				
	Airflow	CFM	7283	7989	7989	9480	9480	7989 + 7989	7989 + 7989	7989 + 7989				
	Fan ESP, Standard/Max	in. W.G.				0.12	/ 0.32							
	Compressors, all inverter	Qty	07700	=110	1		0000	5011 501	2	0000 0000				
Compressor	Revolutions per minute	RPM	3738	5142	6888	5214	6330	5214 + 5214	5994 + 5994	6702 + 6702				
	Capacity Control Range Maximum Vertical Pipe Length Above Unit	% ft.	15-100	13-100	11-100	14-100 164 (295 With	12-100 Field Setting)	6-100	6-100	5-100				
	Maximum Vertical Pipe Length Below Unit	ft.		130 (195 With Field Setting)										
Piping, ayout	Maximum Vertical Pipe Length Between IDU	ft.		100										
	Maximum Actual Pipe Length	ft.		541										
	Maximum Equivalent Pipe Length	ft.		620										
	Maximum Total Pipe Length	ft.	0./0	0.10	1/0	3,2		= 10	= /0	E /0				
	Liquid Pipe, Main Line	in.	3/8	3/8	1/2	1/2	5/8	5/8	5/8	5/8				
efrigerant iping, Con-	Suction Gas Pipe, Main Line	in.	3/4	7/8	1-1/8	1-1/8	1-1/8	1-1/8	1-1/8	1-3/8				
nections	Discharge Gas Pipe, Main Line	in.	5/8	3/4	3/4	7/8	7/8	1-1/8	1-1/8	1-1/8				
Connection	Standard Connectable Indoor Unit Ratio	%	70 - 200¹				50 - 200¹							
Ratio	Maximum Number of Indoor Units	Ωty	12	16	20	25	29	33	37	41				
	Maximum Overcurrent Protection, MOP (208-230v/460v)	А	45 / 25	45 / 25	50 / 25	70 /40	70 /40	45 + 45 / 25 + 25 /	45 + 50 / 25 + 25 /	50 + 50 / 25 + 25 /				
Electrical	Minimum Circuit Amps, MCA (208-230v/460v)	А	38.1 / 18.9	38.1 / 21.1	43.0 / 21.1	58.3 / 27.9	61.9 / 31.1	38.1 + 38.1 / 21.1 + 21.1 /	38.1 + 43.0 / 21.1 + 21.1 /	43.0+ 43.0 / 21.1 + 21.1 /				
	Compressor Rated Load Amps, (208-230v/460v)	А	20.8 / 9.4	23.3 / 10.5	28.2 / 12.8	42.6 / 19.3	49.0 / 22.2	24.7 + 24.7 / 11.2 + 11.2 /	28.5 + 28.5 / 12.9 + 12.9 /	29.0 + 29.0 / 13.5 + 13.5 /				
	Factory Refrigerant Charge	lbs.			25.8				25.8 + 25.8					
Jnit	Weight	lbs.	727	727	727	793	793	727 + 727	727 + 727	727 + 727				
	Dimensions (H x W x D)	in.		66	-11/16 x 48-7/8 x 30		66-11/16 x 48-7/8 x 30-3/16 + 66-11/16 x 48-7/8 x 30-3/16							

¹ Varies based on indoor model selected

OPERATION RANGE FOR ALL VRV IV X HEAT RECOVERY OUTDOOR UNITS										
Cooling °F DB	-4* — 122									
Heating °F WB	-13 – 60									

^{*}Application rules apply

22 Ton	24 Ton	26 Ton	28 Ton	30 Ton	32 Ton	34 Ton	36 Ton	38 Ton			
REYQ264XATJB	REYQ288XATJB	REYQ312XATJB	REYQ336XATJB	REYQ360XATJB	REYQ384XATJB	REYQ408XATJB	REYQ432XATJB	REYQ456XATJB			
REYQ264XAYDB	REYQ288XAYDB	REYQ312XAYDB	REYQ336XAYDB	REYQ360XAYDB	REYQ384XAYDB	REYQ408XAYDB	REYQ432XAYDB	REYQ456XAYDB			
1 x REYQ120XA 1 x REYQ144XA	2 x REYQ144XA	1 x REYQ144A 1 x REYQ168XA	2 x REYQ168XA	3 x REYQ120XA	2 x REYQ120XA 1 x REYQ144XA	1 x REYQ120XA 2 x REYQ144XA	3 x REYQ144XA	2 x REYQ144XA 1 x REYQ168XA			
252,000	274,000	296,000	320,000	342,000	364,000	388,000	410,000	430,000			
282,000	294,000	320,000	338,000	376,000	386,000	394,000	405,000	414,000			
				23 to 122							
				-13 to 60							
69	69	69	69	70	71	71	71	71			
7989 + 9480	9480 + 9480	9480 + 9480	9480 + 9480	7989 + 7989 + 7989	7989 + 7989 + 9480	7989 + 9480 + 9480	9480 + 9480 + 9480	9480 + 9480 + 9480			
				0.12 / 0.32							
0504 - 5014	4704 - 4704		FCCA - FCCA	0000 - 0000 - 0000	C420 - C420 - F070	3	4250 - 4250 - 4250	4470 - 4470 - 4470			
6504 + 5214 5-100	4794 + 4794 7-100	5286 + 5286 7-100	5664 + 5664 6-100	6606 + 6606 + 6606 4-100	6426 + 6426 + 5070 3-100	6162 + 4470 + 4470 3-100	4350 + 4350 + 4350 5-100	4470 + 4470 + 4470 4-100			
3-100	7-100	7-100		64 (295 With Field Setti		3-100	3-100	4-100			
130 (195 With Field Setting)											
100											
541											
				620							
				3,280							
3/4	3/4	3/4	3/4	3/4 3/4 3/4 3/4 3/4							
1-3/8	1-3/8	1-3/8	1-3/8	1-5/8	1-5/8	1-5/8	1-5/8	1-5/8			
1-1/8	1-1/8	1-1/8	1-1/8	1-3/8	1-3/8	1-3/8	1-3/8	1-3/8			
				50 - 200¹							
45	49	54	58			64					
50 + 70 /	70 + 70 /	70 + 70 /	70 + 70 /	50 + 50 + 50 /	50 + 50 + 70 /	50 + 70 + 70 /	70 + 70 + 70 /	70 + 70 + 70 /			
25 + 40	40 + 40	40 + 40	40 + 40	25 + 25 + 25	25 + 25 + 40	25 + 40 + 40	40 + 40 + 40	40 + 40 + 40/			
43.0+ 58.3 / 21.1 + 27.9	58.3+ 58.3 / 27.9 + 27.9	58.3+ 61.9 / 27.9 + 31.1	61.9+ 61.9 / 31.1 + 31.1	43.0+ 43.0 + 43.0 / 21.1 + 21.1 + 21.1	43.0+ 43.0 + 58.3/ 21.1 + 21.1 + 27.9	43.0 + 58.3 + 58.3/ 21.1 + 27.9 + 27.9	58.3 + 58.3 + 58.3/ 27.9 + 27.9 + 27.9	58.3 + 58.3 + 61.9/ 27.9 + 27.9 + 31.1 /			
32.9 + 42.1 / 14.9 + 19.0	43.5 + 43.5 / 19.7 + 19.7	46.5 + 46.5 / 21.0 + 21.0	50.1 + 50.1 / 22.7 + 22.7	32.7 + 32.7 + 32.7 / 14.8 + 14.8 + 14.8	33.8 + 33.8 + 43.7 / 15.3 + 15.3 + 19.8	35.7 + 45.1 + 45.1 / 16.2 + 20.4 + 20.4	45.1 + 45.1 + 45.1 / 20.4 + 20.4 + 20.4	47.0 + 47.0 + 47.0 / 21.3 + 21.3 + 21.3			
	25.8+			25.8 + 25.8 + 25.8							
727 + 793	793 + 793	793 + 793	793 + 793	727 + 727 + 727	727 + 727 + 793	727 + 793 + 793	793 + 793 + 793	793 + 793 + 793			
66-11/1	6 x 48-7/8 x 30-3/16 +	66-11/16 x 48-7/8 x 30)-3/16	66-11/16 x 48-7/8 x 30-3/16 + 66-11/16 x 48-7/8 x 30-3/16 + 66-11/16 x 48-7/8 x 30-3/16							

For additional technical information please refer to specific Engineering Data Books.

VRV IV X Air-Cooled Heat Pump



Engineered and assembled in North America, Daikin's VRV IV X Heat Pump adapts VRV to North American HVAC market needs by expanding the applications in which VRV can be leveraged to solve traditional HVAC challenges. Packed with advanced technology, the VRV IV X is the industry's first 3-phase variable refrigerant flow system with dual-fuel capability. The new series is equipped with features to optimize initial capital required on phased installations and provides ease of service and maintenance.

Features and Benefits

- » Adapting VRV to North American market needs
 - Design flexibility to enlarge system from single to dual module or dual to triple module without change to installed main pipe sizes¹.
 - Engineered to optimize capital on phased and tenant fit out buildings.
 - Choice of gas furnace or heat pump heating for optimizing operational costs based on utility rates.

» Technology that matters

- Year round comfort and energy savings with Variable Refrigerant Temperature (VRT) technology.
- Corrosion resistant up to 1000† hours Daikin Blue Fin coating as factory standard.
- Refrigerant cooled inverter technology keeps PCB cool independent of ambient temperature.

» Engineered for maintenance

- New service window provides ease of access to the multi-functional display without removing the main electrical panel. The built-in multi-functional display is utilized for commissioning and maintenance. Digital display and quickly converts to digital gauges to provide refrigerant pressure and temperatures.
- Multi-functional display eliminates the need to connect gauges during regular maintenance checks.
- Ease of commissioning with ability to program off site and upload using configurator tool.
- Field performable intermittent outdoor fan operation to help minimize snow accumulation on fan blades when the system is in thermal off.
- Seamless integration with M, P, and T-series indoor units.
- Compatible with the full suite of Daikin VRV controls.
- Outstanding 10-Year Parts Warranty* as standard.



Applications:











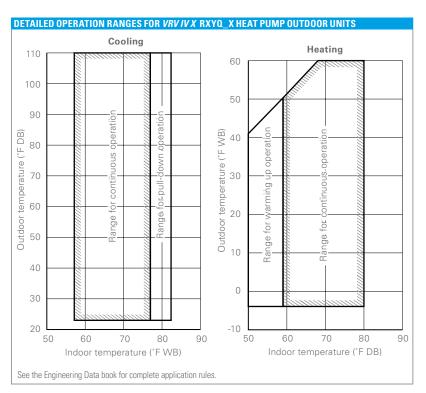


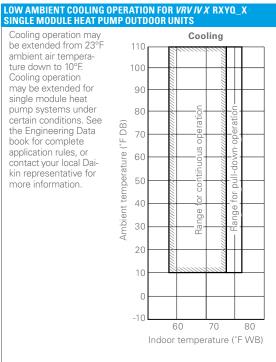


- * Complete commercial warranty details available from your local distributor or manufacturer's representative or at www.daikincomfort.com or www.daikinac.com.
- [†] When testing in accordance to ASTM B117 methodology.
- ¹ Refer to engineering manuals for design rules and pipe sizes.

VRV IV X CERTIF	FIED DATA - HE	AT PUMP, 20	08-230V/60H	Z/3PH AND	460V/60HZ/	ЗРН							
Product#	Capacity (Tons)	IEER Non-Ducted	IEER Ducted	IEER Mixed	COP @ 47°F Non-Ducted	COP @ 47°F Ducted	COP @ 47°F Mixed	COP @ 17°F Non-Ducted	COP @ 17°F Ducted	COP @ 17°F Mixed	EER Non-Ducted	EER Ducted	EER Mixed
RXYQ72X	6	25.80	20.70	23.25	3.67	3.30	3.49	2.44	2.25	2.35	14.70	12.70	13.70
RXYQ96X	8	27.30	22.50	24.90	4.00	3.49	3.75	2.63	2.48	2.56	14.00	12.60	13.30
RXYQ120X	10	25.40	22.00	23.70	3.50	3.30	3.40	2.25	2.37	2.31	12.00	11.60	11.80
RXYQ144X	12	24.80	22.60	23.70	3.64	3.34	3.49	2.33	2.20	2.27	12.10	11.50	11.80
RXYQ168X	14	22.60	19.80	21.20	3.34	3.20	3.27	2.34	2.27	2.31	10.60	10.60	10.60
RXYQ192X	16	22.20	21.20	21.70	3.62	3.29	3.46	2.27	2.23	2.25	11.10	11.60	11.35
RXYQ216X	18	20.50	21.10	20.80	3.83	3.50	3.67	2.57	2.46	2.52	10.70	10.90	10.80
RXYQ240X	20	20.80	20.90	20.85	3.63	3.33	3.48	2.41	2.34	2.38	11.00	11.20	11.10
RXYQ264X	22	20.30	19.60	19.95	3.33	3.24	3.29	2.43	2.30	2.37	10.30	9.60	9.95
RXYQ288X	24	20.10	19.60	19.85	3.25	3.30	3.28	2.07	2.13	2.10	10.50	10.10	10.30
RXYQ312X	26	19.90	18.80	19.35	3.30	3.21	3.26	2.32	2.20	2.26	9.80	9.60	9.70
RXYQ336X	28	20.60	18.50	19.55	3.22	3.20	3.21	2.38	2.27	2.33	9.50	9.50	9.50
RXYQ360X	30	19.40	18.50	18.95	3.46	3.20	3.33	2.47	2.36	2.42	10.30	9.80	10.05
RXYQ384X	32	21.10	18.50	19.80	3.30	3.20	3.25	2.28	2.27	2.28	9.50	9.50	9.50
RXYQ408X	34	21.10	19.00	20.05	3.24	3.20	3.22	2.18	2.10	2.14	9.50	9.50	9.50

Certified efficiency data in accordance with ANSI/AHRI Standard 1230 2014, "Performance Rating of Variable Refrigerant Flow Multi-Split Air Conditioning and Heat Pump Equipment" for the VRV series. The VRV IV X series has been designed and optimized to meet or exceed the latest minimum efficiency requirements in 10 C.F.R. Part 431 as determined by the U.S. Department of Energy (DOE) and baseline efficiencies as defined by ASHRAE 90.1 2016. Systems under 65MBH are currently certified to AHRI 210/240. IEER ratings are as defined in ASHRAE 90.1 2016.





VRV IV X Air-Cooled Heat Pump (cont.)



			6 Ton	8 Ton	10 Ton	12 Ton	14 Ton	16 Ton	18 Ton	20 Ton			
	208-230V/3Ph/60H	7	RXYQ72XATJA	RXYQ96XATJA	RXYQ120XATJA	RXYQ144XATJA	RXYQ168XATJA	RXYQ192XATJA	RXYQ216XATJA	RXYQ240XATJA			
Model	460V/3Ph/60Hz	L	RXYQ72XAYDA	RXYQ96XAYDA	RXYQ120XAYDA	RXYQ144XAYDA	RXYQ168XAYDA	RXYQ192XAYDA	RXYQ216XAYDA	RXYQ240XAYDA			
	Combination		IIXIGIZXAIDA	INTESOCATOR	INTELEMANDA	IMIGITANIDA	INTERMATER	1 x RXYQ120X 1 x RXYQ72X	1 x RXYQ120X 1 x RXYQ96X	2 x RXYQ120X			
	Rated Cooling Capacity	BTU/h	69,000	92,000	114,000	138,000	158,000	184,000	206,000	228,000			
	Rated Heating Capacity	BTU/h	73,000	103,000	129,000	154,000	174,000	206,000	230,000	256,000			
erfor-	Sound Pressure	dB(A)	58	(61		65	63	6	4			
nance	IEER (Ducted / Non-Ducted)		20.7 / 25.8	22.5 / 27.3	22.0 / 25.4	22.6 / 24.8	19.8 / 22.6	21.2 / 22.2	21.1 / 20.5	20.9 / 20.8			
	Airflow	CFM	5,544	5,827	6286	8,2	228	5544 + 6286	5827 + 6286	6286 + 6286			
	Fan ESP, Standard/Max	in. Wg					0.12 / 0.32						
	Compressors, all inverter	Ωty		1				2					
Compressor	Revolutions per minute	RPM	7668	7650	7746	7008 + 7608	7680 + 8280	7668, 7746	7650, 7746	7746, 7746			
	Capacity Control Range	%	20-100	16-100	15-100	11-100	10-100	17-100	15-	100			
	Maximum Vertical Pipe Length Above Unit	ft.				164 (295	5 With Field Setting)					
	Maximum Vertical Pipe Length Below Unit	ft.		130 (295 With Field Setting)									
Refrigerant Piping,	Maximum Vertical Pipe Length Between IDU	ft.		100									
Layout	Maximum Actual Pipe Length	ft.					540						
	Maximum Equivalent Pipe Length	ft.		620									
	Maximum Total Pipe Length	ft.		3,280									
Refrigerant	Liquid Pipe, Main Line	in.	(Brazing C	5) C1220T onnection)	Ø1/2 (12. (Brazing C	7) C1220T onnection)	T (Brazing Connection)						
Piping, Con- nections	Suction Gas Pipe, Main Line	in.	Ø3/4 (19.1) C1220T (Brazing Connection)	Ø7/8 (22.2) C1220T (Brazing Connection)		Ø1-1/8 ((28.6) C1220T (Brazi	ng Connection)		Ø1-3/8 (34.9) C1220T (Brazing Connection)			
Connection	Standard Connectable Indoor Unit Ratio	%											
Ratio	Maximum Number of Indoor Units	Qty	12	16	20	25	29	33	37	41			
	Maximum Overcurrent Protection, MOP (RXYQ_XAT / RXYQ_XAY)	А	35 / 20	45	/ 25	60 / 35	60 / 35	35 + 45 / 20 + 25	45 + 45 / 25+25	45 + 45 / 25 + 25			
Electrical	Minimum Circuit Amps, MCA (RXYQ_XAT / RXYQ_XAY)	А	27.6 / 12.3	36.3 / 20.6	36.3 / 20.6	55.1 / 25.9	55.1 / 25.9	27.6 + 36.3 / 12.3 + 20.6	36.3 + 36.3 / 20.6 + 20.6	36.3 + 36.3 / 20.6 + 20.6			
	Compressor Rated Load Amps, RLA (RXYQ_XAT / RXYQ_XAY)	А	15.7 / 7.1	23.8 / 10.2	26.2 / 11.7	16.7 + 16.7 / 7.6 + 7.6	18.8 + 18.8 / 8.5 + 8.5	15.7 + 26.2 / 7.1 + 11.7	23.8 + 26.2 / 10.2 + 11.7	26.2 + 26.2 / 11.7 + 11.7			
	Factory Refrigerant Charge	lbs.	13	22.7	22.9	18.1	17.2	13.0 + 22.9	22.7 + 22.9	22.9 + 22.9			
Unit	Weight (RXYQ_XAT / RXYQ_XAY)	lbs.	435 / 451	525 / 553	528 / 556	695	/ 709	435 + 528 / 451 + 556	525 + 528 / 553 + 556	528 + 528 / 556 + 556			
Jnit	Dimensions (H x W x D)	in.	66-11/16 × 36-11/16 × 30-3/16		66-11/16 × 48	3-7/8 × 30-3/16		66-11/16 × 48-7/8 × 30-3/16 + 66-11/16 × 36- 11/16 × 30-3/16	18-7/8 × 30-3/16 + (66 11/16 × 48 7/8 × 30 3/16) × 2				

OPERATION RANGE FOR ALL <i>VRV IV</i> HEAT PUMP OUTDOOR UNITS									
Cooling °F DB	10* – 122								
Heating °F WB	-4 - 60								

^{*}Application rules apply

	22 Ton	24 Ton	26 Ton	28 Ton	30 Ton	32 Ton	34 Ton								
	RXYQ264XATJA	RXYQ288XATJA	RXYQ312XATJA	RXYQ336XATJA	RXYQ360XATJA	RXYQ384XATJA	RXYQ408XATJA								
	RXYQ264XAYDA	RXYQ288XAYDA	RXYQ312XAYDA	RXYQ336XAYDA	RXYQ360XAYDA	RXYQ384XAYDA	RXYQ408XAYDA								
	1 x RXYQ144X 1 x RXYQ120X	2 x RXYQ144X	1 x RXYQ168X 1 x RXYQ144X	2 x RXYQ168X	3 x RXYQ120X	1 x RXYQ168X 1 x RXYQ120X 1 x RXYQ96X	1 x RXYQ168X 1 x RXYQ144X 1 x RXYQ96X								
	252,000	274,000	296,000	312,000	342,000	356,000	372,000								
	282,000	308,000	334,000	342,000	372,000	396,000	435,000								
	66	67	68		66	68	3								
	19.6 / 20.3	19.6 / 20.1	18.8 / 19.9	18.5 / 20.6	18.5 / 19.4	18.5 / 21.1	19.0 / 21.1								
	6286 + 8228		8228 + 8228		6286 + 6286 + 6286	5827 + 6286 + 8228	6286 + 6286 + 8228								
				0.12 / 0.3	32										
	3		4		3	4	5								
	7746, (7008, 7608)	(7008, 7608), (7008, 7608)	(7008, 7608), (7680, 8280)	(7680, 8280), (7680, 8280)	7746, 7746, 7746	7650, 7746, (7680, 8280)	7650, (7008, 7608), (7680, 8280)								
	13-100	11-100	10-10	00	15-100	13-100	12-100								
	164 (295 With Field Setting) 131 (295 With Field Setting)														
	131 (295 With Field Setting) 100 541 620														
				3,280											
				Ø3/4 (19.1) C1220T (Bra	zing Connection)										
		Ø1-3/8 (34.9) C1220	T (Brazing Connection)		Ø1-:	5/8 (41.3) C1220T (Brazing Connec	tion)								
				50 - 200)										
	45	49	54	58	62	64	4								
	45 + 60 / 25 + 35		60 + 60 / 35 + 35		45 + 45 + 45 / 25 + 25 + 25	45 + 45 + 60 / 25 + 25 + 35	45+60+60/25+35+35								
	36.3 + 55.1 / 20.6 + 25.9		55.1 + 55.1 / 25.9 + 25.9		36.3 + 36.3 + 36.3 / 20.6 + 20.6 + 20.6	36.3 + 36.3 + 55.1 / 20.6 + 20.6 + 25.9	36.3 + 55.1 + 55.1 / 20.6 + 25.9 + 25.9								
	26.2 + (16.7 + 16.7) / 11.7 + (7.6 + 7.6)	(16.7 + 16.7) x 2 / (7.6 + 7.6) x 2	(16.7 + 16.7) + (18.8 + 18.8) / (7.6 + 7.6) + (8.5 + 8.5)	(18.8 + 18.8) x 2 / (8.5 + 8.5) x 2	26.2 + 26.2 + 26.2 / 11.7 + 11.7 + 11.7	23.8 + 26.2 + (18.8 + 18.8) / 10.2 + 11.7 + (8.5 + 8.5)	23.8 + (16.7 + 16.37) + (18.8 + 18.8) / 10.2 + (7.6 + 7.6) + (8.5 + 8.5)								
	22.9 + 18.1	18.1 + 18.1	18.1 + 17.2	17.2 + 17.2	22.9 + 22.9 + 22.9	22.7 + 22.9 + 17.2	22.7 + 18.1 + 17.2								
	528 + 695 / 556 + 709		695 + 695 / 709 + 709		528 + 528 + 528 / 525 + 528 + 695	525 + 528 + 695 / 553 + 556 + 709	525 + 695 + 695 / 553 + 709 + 709								
		(66-11/16 x 48-	7/8 x 30-3/16) x 2			(66-11/16 x 48-7/8 x 30-3/16) x 3									



High-Efficiency All-Electric Heat Pump Hot and Chilled Water Solutions

Daikin's LT hydrobox (HXY48TAVJU) offers an all-electric means of refrigerant to water heat exchange providing an efficient method for hot and cold-water generation for many hydronic solutions including high-efficiency space heating and cooling. The LT hydrobox combines with Daikin's *VRV* systems for expanded indoor unit flexibility with hydronic integration. Delivering water from 50°F – 113°F without the need for a backup electric heater, for use in underfloor heating and cooling, air handling units, and low-temperature radiators, making it an ideal choice in both new construction and renovation applications.

The stylish and compact wall hung unit with front access and minimal clearance requirements make it ideal for installation in tight spaces and ease of maintenance.

Features and Benefits

- » Direct control over the leaving water temperature for a wide leaving water temperature range down to 50°F in cooling and up to 113°F in heating.
- » Eliminates the need for gas connection or oil tanks to generate hot or cold water
- » Space-saving contemporary wall hung design
- » Seamless integration with VRV IV X systems¹
- » Save time on system design as all water components are fully integrated with direct control over leaving water temperature. Factory installed hydronic accessories include:

Applications:





FICE





SCHOOLS





- Flow switch
- Safety relief valve
- Expansion tank
- Pump
- Strainer
- Auto air vent valve
- Inlet/outlet temp sensors
- ¹ Refer to the engineering manuals for detailed design conditions.



Complete warranty details available from your local distributor, manufacturer's representative, www.daikincomfort.com or www.daikinac.com.



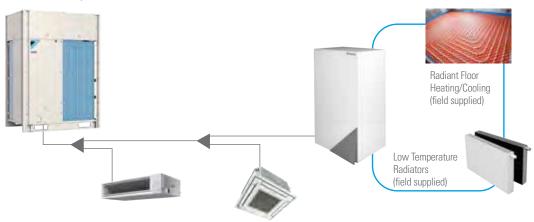
SPECIFICATIONS			
Model			HXY48TAVJU
Power Supply		V/ph/Hz	208/230VAC 60 Hz, 1-Phase
Nominal Capacity	Cooling*1	Btu/h (kW)	42,650 (12.5)
Numinal Capacity	Heating*2	Btu/h (kW)	48,000 (14.0)
	Туре		DC Motor
Pump	Nr of Speeds		Inverter Controlled
runp	Cooling Nominal ESP	ft. hd (kPa)	24.4 (73)
	Heating Nominal ESP	ft. hd (kPa)	21.8 (65)
Dimensions (H x W x D)		in. (mm)	35 1/16 x 18 7/8 x 13 1/2 (890 x 480 x 344)
Weight (Dry)		lbs. (kg)	97 (44)
Casing		(Color / Material)	White / Precoated Sheet Metal
Sound	Power Level	dBA	60
Sound	d Pressure Level	dBA	31
Water Flow Rate Range		gpm (I/min)	3.4 - 11.9 (15 - 45)
Pump Control Method			Water Inlet/Outlet Delta T Control
Delta T Range		°F (°C)	5.4 - 14.4 (3 - 8)
Outlet Temp Dense	Cooling	°F (°C)	50 - 68 (10 - 20)
Outlet Temp. Range	Heating	°F (°C)	77 -113 (25 - 45)
Ambient	Cooling	°F (°C)	50 - 109 (10 - 43)
Temperature Range	Heating	°F (°C)	-4 - 75 (-20 - 24)
	Liquid	in. (mm)	3/8 (9.5) (Flare)
Pipe Connections	Gas	in. (mm)	5/8 (15.9) (Flare)
	Water Side Connection*3	in. (mm)	1 1/4 (31.8)
Refrigerant Control			Electronic Expansion Valve
Maximum Overcurrent Pro	tection	A	15
Minimum Circuit Ampacity	V	A	2.5

NOTE:

Ambient: 95°F DB, LWT: 64.4°F, Delta T: 9°F, Flow Rate: 9.5 gpm

Ambient: 44.6° F DB / 42.8° F WB, LWT: 95° F, Delta T: 9° F, Flow Rate: 10.6 gpm

Installation Example





^{*1} Nominal Cooling Conditions ^{*2} Nominal Heating Conditions ^{*3} Adaptor Shipped Loose with IDU (BSPP to NPT)

VRV IV X, VRV EMERION Indoor Units 80-97% AFUE Communicating Gas Furnace

Features

- Compatible with VRV IV X and VRV EMERION outdoor units. Available from 60,000 Btu up to 120,000 Btu
- » Durable heat exchanger Unique tubular stainless-steel construction formed using wrinkle-bend technology results in an extremely durable heat exchanger. Paired with a stainless-steel secondary heat exchanger, this combination provides for reliability, durability and efficiency.
- » Modulating gas valve Operates between 35% 100% capacity, providing precise efficiency and the ultimate in comfort.
- » Continuous air circulation Provides filtration and keeps air moving throughout your home to help maintain comfort.
- » Self-diagnostic control board continuously monitors the system for consistent, reliable operation.
- » Quiet, variable-speed induced draft blower provides precise control and enhanced energy-efficient performance as compared to single-speed blowers.





COMFORTABLE WARRANTY* PROTECTION

10 YEAR PARTS
COMMERCIAL
WARRANTY

* Complete commercial warranty details available from your local Daikin manufacturer's representative or distributor or online at www.daikincomfort.com or www.daikinac.com.

VRV IV X VRV A-Coil CXTQ_TASBLU



CXTQ All Aluminum Coil

- » Available in 2, 3, 4, and 5-Ton capacities
- » Engineered for VRV IV X outdoor unit
- » Factory installed electronic expansion valve with PID control loop for precision capacity control
- » Seamless integration to full suite of Daikin controls using onboard control board
- » Air cleaner and humidifier integration capable¹
- » UV and rust resistant, 5VA rated thermoplastic drain pan with integrated secondary drain
- » Foil-faced insulation covers internal casing to reduce cabinet condensation
- » Split seam front for easy installation and service access
- » Light weight all aluminum evaporator coil
- » Ships factory standard up flow with easy field conversion to downflow¹
- » Backed by a 10-Year Parts Limited Warranty* ¹Rules apply, refer to installation manual for details.

INDOOR –	СХТО													
	Model Name		CXTQ24TASBLU	CXTQ36TASBLU	CXTQ48TASBLU	CXTQ60TASBLU								
Power Suppl	У			24VAC from gas furnace										
Nominal Ton	S		2	3	4	5								
*1,*3 Cooling	g Capacity	Btu/h (kW)	24,000 (7.0)	36,000 (10.6)	48,000 (14.1)	60,000 (17.6)								
*2,*3 Heatin	g Capacity	Btu/h (kW)	27,000 (7.9)	40,000 (11.7)	54,000 (15.8)	66,000 (19.4)								
Casing / Cold	or			Daikin	Slate Gray									
Dimensions (H x W x D)		in. (mm)	22-1/16 x 17-23/32 x 24-7/32 (560 x 450 x 615)	-1/16 x 17-23/32 x 24-7/32 22-1/16 x 17-23/32 x 24-7/32 30-1/16 x 21-7/32 x 24-7/32 30-1/16 x 24-2 (560 x 450 x 615) (560 x 450 x 615) (764 x 539 x 615) (764 x 625)										
Coil	Туре			Cased Upflow	//Downflow A-coil									
COII	*4 Air pressure drop	in w.g.	0.089"	0.240"	0.310"	0.329"								
Weight		lbs. (kg)	46 (20.9)	52 (23.6)	72 (32.7)	79 (35.8)								
D'	Liquid	in. (mm)	3/8" (9.5)	3/8" (9.5)	3/8" (9.5)	3/8" (9.5)								
Pipe Connections	Gas	in. (mm)	5/8" (15.8)	5/8" (15.8)	5/8" (15.8)	5/8" (15.8)								
COLLIGCTIONS	Drain	in. (mm)	3/4" (19.1)	3/4" (19.1)	3/4" (19.1)	3/4" (19.1)								
Safety Devic	es		Fuse											
Refrigerant C	Control			Electronic I	Expansion Valve									
Connectible	Outdoor Unit			VI	RVIVX	·								



Daikin VRV AURORA Heat Recovery 208-230V & 460V



Daikin VRV AURORA series heat recovery systems introduce a new benchmark for variable refrigerant flow system technology by integrating advanced technologies to provide comfort, control, energy efficiency and reliability. The Daikin VRV AURORA series heat recovery systems set a new industry standard for heating and cooling solutions by delivering high heat capacities at low ambient applications.

Features and Benefits

- » Variable refrigerant flow system Industry's first air-cooled system that delivers heating down to -22°F (-30°C) as standard
- » Daikin's inverter based vapor injection compressor is designed to deliver heating capacity of up to 100% of nominal at 0°F (-18°C), up to 85% of nominal at -13°F (-25°C) and up to 60% of nominal at -22°F (-30°C)
- » Optimized efficiencies delivered by dedicated allinverter compressors and inverter fan motors
- » Refrigerant-cooled efficient and stable inverter board operation, independent of ambient conditions
- » Hot gas base pan circuit allows installation without an additional drain pan heater
- » Designed to provide continuous heating during defrost and oil return**
- » Engineered with Daikin vapor injection compressor for optimized part load efficiencies
- » Added peace of mind with Auto Changeover ability to back up (auxiliary) heat



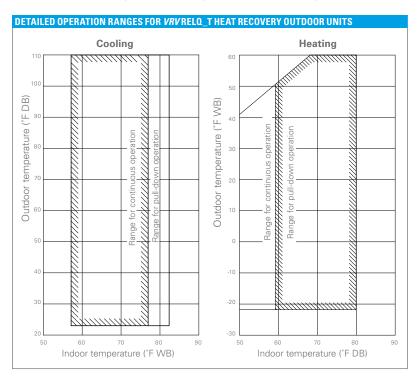


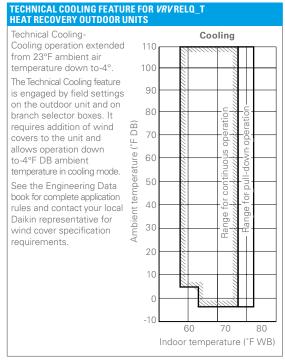
- » Long pipe lengths up to 1640 ft total and ability to connect up to 41*** indoor units with up to 100 ft vertical separation between indoor units provides design and installation flexibility
- » Corrosion resistant, 1000 hours salt spray tested Daikin PE blue fin heat exchanger
- » Ships factory standard with coil guards
- » Outstanding 10-Year Parts Warranty* as standard.
- Complete commercial warranty details available from your local distributor or manufacturer's representative or at www.daikincomfort.com or www.daikinac.com.
- **Multi modules only for continuous heating during defrost
- ***Varies by model



VRV AURO	<i>RA</i> HEAT I	RECOVERY	CERTIFIE	D DATA - H	EAT RECO	VERY, 208	-230V/60H	Z/3PH AN	D 460V/60	HZ/3PH						
Product#	Capacity (Tons)	IEER Non-Ducted	IEER Ducted	IEER Mixed	SCHE Non-Ducted	SCHE Ducted	SCHE Mixed	COP @ 47°F Non-Ducted	COP @ 47°F Ducted	COP @ 47°F Mixed	COP @ 17°F Non-Ducted	COP @ 17°F Ducted	COP @ 17°F Mixed	EER Non-Ducted	EER Ducted	EER Mixed
RELQ72T	6	24.00	20.80	22.40	26.10	22.60	24.30	4.30	3.68	3.99	2.50	2.30	2.40	15.80	13.70	14.70
RELQ96T	8	24.80	19.10	21.90	25.70	19.70	22.70	4.23	3.42	3.83	2.50	2.25	2.37	15.30	12.50	13.90
RELQ120T	10	23.40	19.60	21.50	26.70	21.10	24.00	3.98	3.51	3.74	2.25	2.25	2.25	13.70	12.40	13.00
RELQ144T	12	22.50	18.60	20.50	25.50	23.80	24.60	3.81	3.55	3.68	2.20	2.20	2.20	12.90	12.60	12.70
RELQ192T	16	22.10	19.00	20.50	25.50	21.20	23.30	3.85	3.57	3.71	2.20	2.15	2.17	12.50	12.70	12.60
RELQ240T	20	21.10	18.60	19.80	24.90	20.80	22.80	3.68	3.49	3.59	2.20	2.13	2.16	12.30	11.70	12.00

Certified efficiency data in accordance with ANSI/AHRI Standard 1230 2014, "Performance Rating of Variable Refrigerant Flow Multi-Split Air Conditioning and Heat Pump Equipment" for the VRV series. The VRV AURORA series has been designed and optimized to meet or exceed the latest minimum efficiency requirements in 10 C.F.R. Part 431 as determined by the U.S. Department of Energy (DOE) and baseline efficiencies as defined by ASHRAE 90.1 2016. Systems under 65MBH are currently certified to AHRI 210/240. IEER ratings are as defined in ASHRAE 90.1 2016.

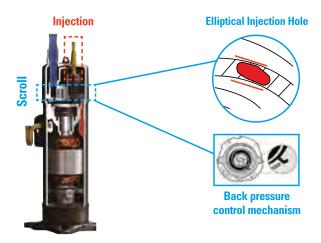




Daikin VRV AURORA

Heat Recovery 208-230 & 460V (cont.)





- » Compressor technology with new spiral design and injection valves for precise refrigerant control
- » Strong and efficient motors for optimized compressor performance and part load efficiencies
- » Patented back pressure control mechanism to minimize scroll pressure losses

			6 Ton	8 Ton	10 Ton
	208-230V/3Ph/60Hz		RELQ72TATJA	RELQ96TATJA	RELQ120TATJA
Model	460V/3Ph/60Hz		RELQ72TAYDA	RELQ96TAYDA	RELQ120TAYDA
	Combination				
	Rated Cooling Capacity	BTU/h	69,000	92,000	114,000
	Rated Heating Capacity	BTU/h	77,000	103,000	129,000
	Operation Range Cooling	°F (°C) DB		231 to 122	
erformance	Operation Range Heating	°F (°C) WB		-22 to 60	
remonnance	Sound Pressure	dB(A)	60	61	64
	Airflow (Cooling)	CFM	6956	7989	8806
	Airflow (Heating)	CFM	7283	7283	7283
	Fan ESP, Standard/Max	in. Wg		0.12 / 0.32	
	Compressors, all inverter	Qty		1	
Compressor	Revolutions per minute	RPM	3738	3342	4350
	Capacity Control Range	%	11~100	10~100	9~100
	Maximum Vertical Pipe Length Above Unit	ft.		164 (295 With Field Sett	ing)
	Maximum Vertical Pipe Length Below Unit	ft.		131 (195 With Field Sett	ing)
Refrigerant Piping,	Maximum Vertical Pipe Length Between IDU	ft.		100	
ayout	Maximum Actual Pipe Length	ft.		541	
	Maximum Equivalent Pipe Length	ft.		620	
	Maximum Total Pipe Length	ft.		1,640	
Refrigerant Piping,	Liquid Pipe (Main Line)	in.	3/8	3/8	1/2
Connections	Suction Gas Pipe (Main Line)	in.	3/4	7/8	1-1/8
OHIECTIONS	Discharge Gas Pipe (Main Line)	in.	5/8	3/4	3/4
Connection Ratio	Standard Connectable Indoor Unit Ratio	%		70 - 200 ²	
onnection natio	Maximum Number of Indoor Units	Qty	12	16	20
	Maximum Overcurrent Protection, MOP (RELQ_TATJA / RELQ_TAYDA)	А	70 / 35	80 / 45	90 / 50
lectrical	Minimum Circuit Amps, MCA (RELQ_TATJA / RELQ_TAYDA)	А	60.8 / 28.1	76.5 / 39.8	83.4 / 43.4
	Compressor Rated Load Amps, RLA (RELQ_TATJA / RELQ_TAYDA)	А	20.7 / 9.4	36.8 / 16.6	39.3 / 17.8
	Factory Refrigerant Charge	lbs.	·	25.8	
Jnit	Weight	lbs.	727	793	793
	Dimensions (H x W x D)	in.		66-11/16 X 48-7/8 X 30-3	3/16

¹Cooling operation can be extended down to-4°F with application rules and conditions

² Varies based on indoor model selected

			12 Ton	16 Ton	20 Ton
	208-230V/3Ph/60Hz		RELQ144TATJA	RELQ192TATJA	RELQ240TATJA
Model	460V/3Ph/60Hz		RELQ144TAYDA	RELQ192TAYDA	RELQ240TAYDA
	Combination		2 x RELQ72T	2 x RELQ96T	2 x RELQ120T
	Rated Cooling Capacity	BTU/h	138,000	184,000	228,000
	Rated Heating Capacity	BTU/h	154,000	206,000	256,000
	Operation Range Cooling	°F (°C) DB		23 ¹ to 122	
Performance	Operation Range Heating	°F (°C) WB		-22 to 60	
remonitalice	Sound Pressure	dB(A)	63	64	67
	Airflow (Cooling)	CFM	7283 + 7283	7989 + 7989	8806 + 8806
	Airflow (Heating)	CFM	6956 + 6956	7283 + 7283	7283 + 7283
	Fan ESP, Standard/Max	in. Wg		0.12 / 0.32	
	Compressors, all inverter	Qty		2	
Compressor	Revolutions per minute	RPM	3786 + 3786	3294 + 3294	4230 + 4230
	Capacity Control Range	%	6~100	5~100	4~100
	Maximum Vertical Pipe Length Above Unit	ft.	16	4 (295 With Field Setting)
	Maximum Vertical Pipe Length Below Unit	ft.	13	1 (195 With Field Setting)
Refrigerant Piping,	Maximum Vertical Pipe Length Between IDU	ft.		100	
Layout	Maximum Actual Pipe Length	ft.		541	
	Maximum Equivalent Pipe Length	ft.		620	
	Maximum Total Pipe Length	ft.		1,640	
Refrigerant Piping,	Liquid Pipe (Main Line)	in.	1/2	5/8	5/8
Connections	Suction Gas Pipe (Main Line)	in.	1-1/8	1-1/8	1-3/8
Connections	Discharge Gas Pipe (Main Line)	in.	7/8	1-1/8	1-1/8
Connection Ratio	Standard Connectable Indoor Unit Ratio	%		70 - 200 ²	
CUITIECTION DATIO	Maximum Number of Indoor Units	Qty	25	33	41
	Maximum Overcurrent Protection, MOP (RELQ_TATJA / RELQ_TAYDA)	А	70 + 70 / 35 + 35	80 + 80 / 45 + 45	90 + 90 / 50+ 50
Electrical	Minimum Circuit Amps, MCA (RELQ_TATJA / RELQ_TAYDA)	А	60.8 + 60.8 / 28.1 + 28.1	76.5 + 76.5 / 39.8 + 39.8	83.4 + 83.4 / 43.4 + 43.4
	Compressor Rated Load Amps, RLA (RELQ_TATJA / RELQ_TAYDA)	А	21.6 + 21.6 / 9.8 + 9.8	38.1 + 38.1 / 17.3 + 17.3	40.4 + 40.4 / 18.3 + 18.3
	Factory Refrigerant Charge	lbs.		25.8 + 25.8	
Unit	Weight	lbs.	2 x 727	2 x 793	2 x 793
	Dimensions (H x W x D)	in.	66-11/16 X 48-7/8	X 30-3/16 + 66-11/16 X 4	48-7/8 X 30-3/16



Daikin VRV AURORA Heat Pump 208-230V & 460V



Daikin *VRV AURORA* series systems introduce a new benchmark for variable refrigerant flow system technology by integrating advanced technologies to provide comfort, control, energy efficiency and reliability. The Daikin *VRV AURORA* series systems set a new industry standard for heating and cooling solutions by delivering high heat capacities at low ambient applications.

Features and Benefits

- » Variable refrigerant flow system Industry's first air-cooled system that delivers heating capacities down to -22°F (-30°C) as standard
- » Daikin's inverter based vapor injection compressor is designed to deliver heating capacity of up to 100% of nominal at 0°F (-18°C), up to 85% of nominal at -13°F (-25°C) and up to 60% of nominal at -22°F (-30°C)
- » Year round comfort and energy savings with Variable Refrigerant Temperature technology (VRT)
- » Refrigerant-cooled efficient and stable inverter board operation, independent of ambient conditions
- » Hot gas base pan circuit allows installation without an additional drain pan heater
- » Added peace of mind with Auto Changeover ability to back up (auxiliary) heat







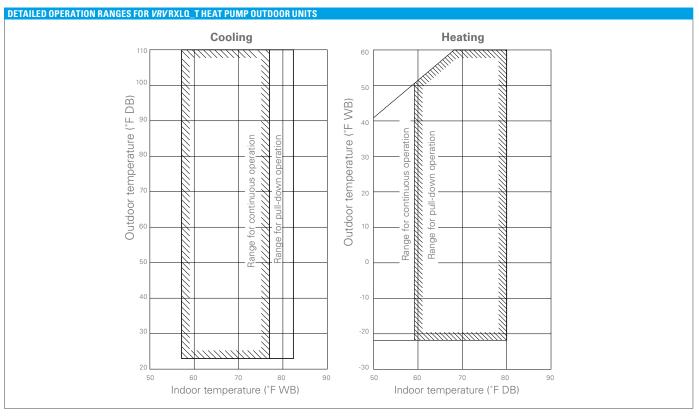


- » Long pipe lengths up to 1640 ft. total and ability to connect up to 41** indoor units with up to 100 ft. vertical separation between indoor units provides design and installation flexibility
- » Corrosion resistant, 1000 hours salt spray tested Daikin PE blue fin heat exchanger
- » Ships factory standard with coil guards
- » Outstanding 10-Year Parts Warranty* as standard.
- * Complete commercial warranty details available from your local distributor or manufacturer's representative or at www.daikincomfort.com or www.daikinac.com.
- ** Varies by model



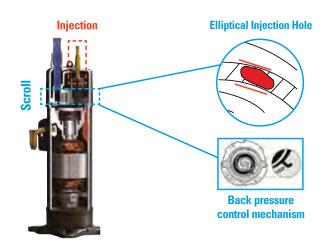
VRV AURORA HE	AT PUMP CE	RTIFIED DAT	A - HEAT PU	MP, 208-230	V/60HZ/3PH,	460V/60HZ/	3 PH, 575V/6 0	HZ/3PH					
Product#	Capacity (Tons)	IEER Non-Ducted	IEER Ducted	IEER Mixed	COP @ 47°F Non-Ducted	COP @ 47°F Ducted	COP @ 47°F Mixed	COP @ 17°F Non-Ducted	COP @ 17% Ducted	COP @ 17°F Mixed	EER Non-Ducted	EER Ducted	EER Mixed
RXLQ72T	6	24.00	20.40	22.20	4.37	3.73	4.05	2.52	2.31	2.42	15.10	13.00	14.05
RXLQ96T	8	24.70	18.90	21.80	4.29	3.49	3.89	2.51	2.26	2.39	14.90	12.30	13.60
RXLQ120T	10	23.30	19.40	21.35	4.05	3.56	3.81	2.27	2.26	2.27	13.50	12.20	12.85
RXLQ144T	12	22.40	18.20	20.30	3.86	3.56	3.71	2.21	2.21	2.21	12.70	12.40	12.55
RXLQ192T	16	22.00	18.80	20.40	3.90	3.61	3.76	2.22	2.16	2.19	12.30	12.50	12.40
RXLQ240T	20	21.00	18.60	19.80	3.77	3.53	3.65	2.22	2.13	2.18	12.10	11.50	11.80

Certified efficiency data in accordance with ANSI/AHRI Standard 1230 2014, "Performance Rating of Variable Refrigerant Flow Multi-Split Air Conditioning and Heat Pump Equipment" for the VRV series. The VRV AURORA series has been designed and optimized to meet or exceed the latest minimum efficiency requirements in 10 C.F.R. Part 431 as determined by the U.S. Department of Energy (DOE) and baseline efficiencies as defined by ASHRAE 90.1 2016. Systems under 65MBH are currently certified to AHRI 210/240. IEER ratings are as defined in ASHRAE 90.1 2016.



Daikin VRV AURORA Heat Pump 208-230 & 460V (cont.)





- » Compressor technology with new spiral design and injection valves for precise refrigerant control
- » Strong and efficient motors for optimized compressor performance and part load efficiencies
- » Patented back pressure control mechanism to minimize scroll pressure losses

			6 Ton	8 Ton	10 Ton
	208-230V/3Ph/60Hz		RXLQ72TATJA	RXLQ96TATJA	RXLQ120TATJA
Model	460V/3Ph/60Hz		RXLQ72TAYDA	RXLQ96TAYDA	RXLQ120TAYDA
	Combination				
	Rated Cooling Capacity	BTU/h	69,000	92,000	114,000
	Rated Heating Capacity	BTU/h	77,000	103,000	129,000
	Operation Range Cooling	°F (°C) DB		23 to 122	
Performance	Operation Range Heating	°F (°C) WB		-22 to 60	
	Sound Pressure	dB(A)	60	61	64
	Airflow	CFM	7283	7989	8806
	Fan ESP, Standard/Max	in. Wg		0.12 / 0.32	
	Compressors, all inverter	Ωty		1	
Compressor	Revolutions per minute	RPM	3738	3294	4350
	Capacity Control Range	%	11~100	13~100	12~100
	Maximum Vertical Pipe Length Above Unit	ft.		164 (295 With Field Setti	ng)
	Maximum Vertical Pipe Length Below Unit	ft.		131 (195 With Field Setti	ing)
Refrigerant Piping,	Maximum Vertical Pipe Length Between IDU	ft.		100	
.ayout	Maximum Actual Pipe Length	ft.		541	
	Maximum Equivalent Pipe Length	ft.		620	
	Maximum Total Pipe Length	ft.		1,640	
Refrigerant Piping,	Liquid Pipe (Main Line)	in.	3/8	3/8	1/2
Connections	Suction Gas Pipe (Main Line)	in.	3/4	7/8	1-1/8
Connection Ratio	Standard Connectable Indoor Unit Ratio	%		70 - 200¹	
SUITIECTION DATIO	Maximum Number of Indoor Units	Qty	12	16	20
	Maximum Overcurrent Protection, MOP (RXLQ_TATJA / RXLQ_TAYDA)	А	70 / 35	80 / 45	90 / 50
lectrical	Minimum Circuit Amps, MCA (RXLQ_TATJA / RXLQ_TAYDA)	А	60.8 / 28.1	76.5 / 39.8	83.4 / 43.4
	Compressor Rated Load Amps, RLA (RXLQ_TATJA / RXLQ_TAYDA)	A	23.9 / 10.4	42.2 / 18.3	41.4 / 18.0
	Factory Refrigerant Charge	lbs.		25.8	
Unit	Weight	lbs.	727	793	793
	Dimensions (H x W x D)	in.		66-11/16 X 48-7/8 X 30-3	1/16

¹ Varies based on indoor model selected

			12 Ton	16 Ton	20 Ton
	208-230V/3Ph/60Hz		RXLQ144TATJA	RXLQ192TATJA	RXLQ240TATJA
Model	460V/3Ph/60Hz		RXLQ144TAYDA	RXLQ192TAYDA	RXLQ240TAYDA
	Combination		2 x RXLQ72T	2 x RXLQ96T	2 x RXLQ120T
	Rated Cooling Capacity	BTU/h	138.000	184.000	228,000
	Rated Heating Capacity	BTU/h	154,000	206,000	256,000
	Operation Range Cooling	°F (°C) DB	·	23 to 122	
Performance	Operation Range Heating	°F (°C) WB		-22 to 60	
	Sound Pressure	dB(A)	63	64	67
	Airflow (Cooling)	CFM	7283 + 7283	7989 + 7989	8806 + 8806
	Fan ESP, Standard/Max	in. Wg		0.12 / 0.32	
	Compressors, all inverter	Qty		2	
Compressor	Revolutions per minute	RPM	3804 + 3804	3342 + 3342	4230 + 4230
	Capacity Control Range	%	6~100	6~100	6~100
	Maximum Vertical Pipe Length Above Unit	ft.	16	4 (295 With Field Setting)
	Maximum Vertical Pipe Length Below Unit	ft.	13	1 (195 With Field Setting)
Refrigerant Piping,	Maximum Vertical Pipe Length Between IDU	ft.		100	
Layout	Maximum Actual Pipe Length	ft.		541	
	Maximum Equivalent Pipe Length	ft.		620	
	Maximum Total Pipe Length	ft.		1,640	
Refrigerant Piping,	Liquid Pipe (Main Line)	in.	1/2	5/8	5/8
Connections	Suction Gas Pipe (Main Line)	in.	1-1/8	1-1/8	1-3/8
Connection Ratio	Standard Connectable Indoor Unit Ratio	%		70 - 200¹	
Connection natio	Maximum Number of Indoor Units	Qty	25	33	41
	Maximum Overcurrent Protection, MOP (RXLQ_TATJA / RXLQ_TAYDA)	А	70 + 70 / 35 + 35	80 + 80 / 45 + 45	90 + 90 / 50+ 50
Electrical	Minimum Circuit Amps, MCA (RXLQ_TATJA / RXLQ_TAYDA)	А	60.8 + 60.8 / 28.1 + 28.1	76.5 + 76.5 / 39.8 + 39.8	83.4 + 83.4 / 43.4 + 43
	Compressor Rated Load Amps, RLA (RXLQ_TATJA / RXLQ_TAYDA)	А	23.9 + 23.9 / 10.4 + 10.4	40.8 + 40.8 / 17.7 + 17.7	41.7 + 41.7 / 18.2 + 18
	Factory Refrigerant Charge	lbs.		25.8 + 25.8	
Unit	Weight	lbs.	2 x 727	2 x 793	2 x 793
	Dimensions (H x W x D)	in.	66-11/16 X 48-7/8	X 30-3/16 + 66-11/16 X 4	48-7/8 X 30-3/16



VRV T-Series Water-Cooled Heat Pump / Heat Recovery 208-230V / 460V



VRV T-Series Water-Cooled systems are equivalent to 4-pipe chilled water systems, but also offer a viable alternative to Water Source Heat Pump solutions. Each connected indoor unit can provide heating and cooling independently to suit zone requirements making these systems suitable for both open plan, or cellar applications with different operation requirements.

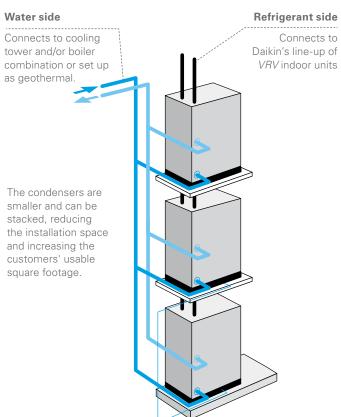
Features and Benefits

- » Flexible System design with increased diversity up to 150%¹ compared to previous VRV water-cooled generation
- » Triple-stack capable to deliver up to 36 tons in 11.5 ft ceiling height
- » Flexible and easy installation with field selectable top or front refrigerant connections
- » Design flexibility with long piping lengths up to 980 ft. total (540 ft. max. linear liquid piping length) and up to 100 ft. vertical separation between indoor units
- » Engineered with heat rejection cancellation technology² to minimize mechanical room conditioning requirements
- » Year round comfort and energy efficiency by combining VRV and VRT technologies
- » Wide water temperature operation range Can be applied to both geothermal and boiler/tower applications as standard with condenser water inlet temperature as low as 14°F in heating and 23°F in cooling is possible.
- » 2-9V variable water flow control logic² as standard to increase waterside system operational efficiencies
- » Refrigerant cooled inverter technology to deliver consistent and reliable PCB operations
- » Easy commissioning with ability to program settings off site using new configurator tool
- » 3-digit 7-segment digital display on the unit for improved and faster configuration, commissioning, and troubleshooting
- » Engineered for easy service with drop-down switch box to access key components
 - ¹ Model specific, check product specification for details
 - ² Refer to installation manual for field settings and other requirements to activate this feature

VRV Water-Cooled System series design is based on a modular design concept. It is composed of unified condensing units that require simply connecting a two-pipe refrigerant network for heat pump applications or a three-pipe refrigerant network for heat recovery applications. Water-cooled condensers are available in 6*, 8, 10 and 12 tons.





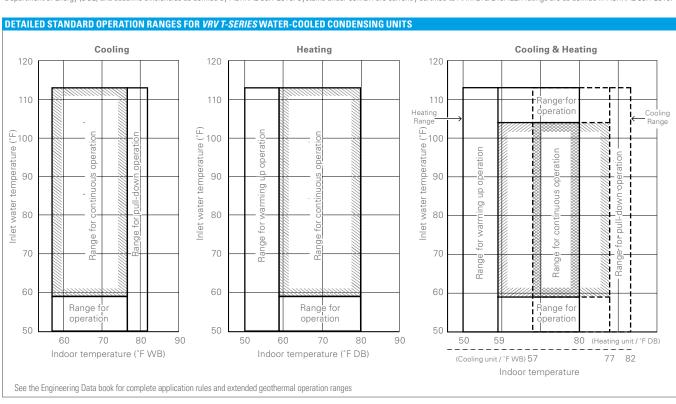


This is a simple system that allows manifolding together up to three condensers to form one system of up to 36 tons. The condensers are designed for internal mounting only.

* 6-ton model (RWEYQ72PC) is PC series. T and PC series models cannot be combined to form multi-module systems.

VPV T. CE	RIES WATER-COO	I EN CEPTIE	IED DATA	208 220V/8	0U7/2DU /	ND 460V/6	0U7/2DU							
Function	System Name	Tonnage	IEER Non-Ducted	IEER Ducted	IEER Mixed	SCHE Non-Ducted (Heat Recovery only)	SCHE Ducted (Heat Recovery only)	SCHE Mixed (Heat Recovery only)	EER Non-Ducted	EER Ducted	EERMixed	COP @ 68°F Non-Ducted	COP @ 68°F Ducted	COP @ 68°F Mixed
	RWEYQ72PC	6 Tons	24.10	22.30	23.20	N/A	N/A	N/A	14.00	14.00	14.00	4.89	4.78	4.84
	RWEQ96T	8 Tons	30.80	25.40	28.10	N/A	N/A	N/A	19.60	15.40	17.50	6.27	5.80	6.00
	RWEQ120T	10 Tons	29.40	23.50	26.45	N/A	N/A	N/A	16.00	13.60	14.80	6.10	5.55	5.80
	RWEQ144T	12 Tons	24.30	19.80	22.00	N/A	N/A	N/A	15.60	12.60	14.10	6.01	5.33	5.60
	RWEQ192T	16 Tons	26.80	24.70	25.70	N/A	N/A	N/A	16.50	14.60	15.55	5.82	5.82	5.80
	RWEQ216T	18 Tons	26.30	23.80	25.00	N/A	N/A	N/A	15.00	13.80	14.40	5.68	5.68	5.60
Heat Pump	RWEQ240T	20 Tons	25.70	22.70	24.30	N/A	N/A	N/A	14.00	12.80	13.40	5.52	5.49	5.50
ıt Pı	RWEQ264T	22 Tons	23.50	20.00	21.70	N/A	N/A	N/A	13.50	12.10	12.80	5.34	4.98	5.10
Hes	RWEQ288T	24 Tons	20.90	18.80	19.80	N/A	N/A	N/A	13.10	11.50	12.30	5.30	4.92	5.10
	RWEQ312T	26 Tons	21.90	21.80	21.80	N/A	N/A	N/A	13.70	12.70	13.20	5.50	4.86	5.10
	RWEQ336T	28 Tons	21.50	21.40	21.40	N/A	N/A	N/A	13.50	12.30	12.90	5.42	4.73	5.00
	RWEQ360T	30 Tons	21.20	20.20	20.70	N/A	N/A	N/A	12.40	11.70	12.00	5.30	4.70	5.00
	RWEQ384T	32 Tons	19.50	17.90	18.70	N/A	N/A	N/A	12.00	11.00	11.50	4.53	4.12	4.30
	RWEQ408T	34 Tons	18.20	17.20	17.70	N/A	N/A	N/A	11.10	10.70	10.90	4.35	4.03	4.10
	RWEQ432T	36 Tons	17.00	16.60	16.80	N/A	N/A	N/A	10.50	10.30	10.40	4.19	3.92	4.00
	RWEYQ72PC	6 Tons	24.10	22.30	23.20	17.80	19.20	18.50	14.00	14.00	14.00	4.89	4.78	4.84
	RWEQ96T	8 Tons	30.80	25.40	28.10	25.70	21.30	23.50	19.60	15.40	17.50	6.27	5.80	6.00
	RWEQ120T	10 Tons	29.40	23.50	26.45	26.30	22.50	24.40	16.00	13.60	14.80	6.10	5.55	5.80
	RWEQ144T	12 Tons	24.30	19.80	22.00	26.50	22.70	24.60	15.60	12.60	14.10	6.01	5.33	5.60
	RWEQ192T	16 Tons	26.80	24.70	25.70	26.00	22.90	24.45	16.50	14.60	15.55	5.82	5.82	5.80
≥	RWEQ216T	18 Tons	26.30	23.80	25.00	25.50	22.10	23.80	15.00	13.80	14.40	5.68	5.68	5.60
.0ve	RWEQ240T	20 Tons	25.70	22.70	24.30	25.40	21.90	23.65	14.00	12.80	13.40	5.52	5.49	5.50
Rec	RWEQ264T	22 Tons	23.50	20.00	21.70	25.20	19.20	22.20	13.50	12.10	12.80	5.34	4.98	5.10
Heat Recovery	RWEQ288T	24 Tons	20.90	18.80	19.80	23.50	20.00	21.75	13.10	11.50	12.30	5.30	4.92	5.10
_ T	RWEQ312T	26 Tons	21.90	21.80	21.80	24.50	20.70	22.60	13.70	12.70	13.20	5.50	4.86	5.10
	RWEQ336T	28 Tons	21.50	21.40	21.40	23.50	20.00	21.75	13.50	12.30	12.90	5.42	4.73	5.00
	RWEQ360T	30 Tons	21.20	20.20	20.70	23.20	19.10	21.15	12.40	11.70	12.00	5.30	4.70	5.00
	RWEQ384T	32 Tons	19.50	17.90	18.70	22.00	19.10	20.55	12.00	11.00	11.50	4.53	4.12	4.30
	RWEQ408T	34 Tons	18.20	17.20	17.70	21.20	18.50	19.85	11.10	10.70	10.90	4.35	4.03	4.10
	RWEQ432T	36 Tons	17.00	16.60	16.80	20.50	17.70	19.10	10.50	10.30	10.40	4.19	3.92	4.00

Certified efficiency data in accordance with ANSI/AHRI Standard 1230 2014, "Performance Rating of Variable Refrigerant Flow Multi-Split Air Conditioning and Heat Pump Equipment" for the VRV T-Series Water-Cooled. The VRV T-Series Water-Cooled has been designed and optimized to meet or exceed the latest minimum efficiency requirements in 10 C.F.R. Part 431 as determined by the U.S. Department of Energy (DOE) and baseline efficiencies as defined by ASHRAE 90.1 2016. Systems under 65MBH are currently certified to AHRI 210/240. IEER ratings are as defined in ASHRAE 90.1 2016.



VRV T-Series Water-Cooled Heat Pump or Heat Recovery 208-230V



A modular, energy-efficient and reliable alternative to centralized equipment

Features and Benefits

- » Flexible System design with increased diversity up to 150%¹ compared to previous VRV water-cooled generation
- » Small condensers can be triple stacked for reduced installation space and increased usable square footage
- » Larger (than previous models) single-system capacity and modular concept ensures wider application range for accommodating floor-by-floor loads of commercial buildings
- » Year round comfort and energy efficiency by combining VRV and VRT technologies

- » Can be applied to both geothermal and boiler/tower applications as standard with condenser water inlet temperature as low as 14°F in heating and 23°F in cooling is possible
- » 2-9V variable water flow control logic² as standard to increase waterside system operational efficiencies
- » Refrigerant cooled inverter technology to deliver consistent and reliable PCB operations
- » Engineered for easy service with drop-down switch box to access key components
- ¹ Model specific, check product specification for details
- ² Refer to installation manual for field settings and other requirements to activate this feature

			6 T	on	8 To	on	10	on	12	Ton	16	Ton	18	Ton	20	Ton
	Name		RWEQ7		RWEQ96		RWEQ12			14TATJA	RWEQ19		RWEQ2			40TATJA
Model	Combination										2 x RWEC	196TATJA	RWEQ9	6TATJA 20TATJA	2 x RWEC	120TATJA
	Rated Cooling Capacity ²	BTU/h	69,0	000	92,0	000	114	000	138	,000	184	.000	206		228	,000
	Rated Heating Capacity ³	BTU/h	77,0	000	103,	000	129	000	154	,000	206	,000	232	,000	258	,000
Performance	Power	V/ph/Hz								208-23	30/3/60					
	Sound Pressure Level @ 3 ft.	dB(A)	51	D	54	4	5	5	60).5	5	7	57	7.5	5	i8
	System Configuration: Heat Pump: HP, Heat Recovery: HR		HP	HR	HP	HR	HP	HR	HP	HR	HP	HR	HP	HR	HP	HR
	Liquid Pipe (Main Line)	in.	3/8	3/8	3/8	3/8	1/2	1/2	1/2	1/2	5/8	5/8	5/8	5/8	5/8	5/8
	Suction Gas Pipe (Main Line)	in.	3/4	5/8	7/8	3/4	1-1/8	3/4	1-1/8	7/8	1-1/8	1-1/8	1-1/8	1-1/8	1-3/8	1-1/8
Refrigerant Piping	Discharge Gas Pipe (Main Line)	in.	N/A	3/4	N/A	7/8	N/A	1-1/8	N/A	1-1/8	N/A	1-1/8	N/A	1-1/8	N/A	1-3/8
	Vertical Pipe Length (if unit is below FCU)	ft.	164 (130)						164	(130)					
	Actual Pipe Length (Equivalent Length)	ft.	390 (459)						540	(623)					
	Total Pipe Length	ft.	98	80						9	80					
Danie Datie	Standard Connectable Indoor Unit Ratio	%	50 -	130						50 -	150 ⁴					
Connection Ratio	Maximum Number of Indoor Units	Qty.	1:	2	16	3	2)	2	5	3	3	3	7	4	1
	BPHE Inlet Pipe (Female Thread)	in.	1-1	/4	1-1	/4	1-1	/4	1-1	1/4	2 x 1	-1/4	2 x 1	-1/4	2 x ′	1-1/4
	BPHE Outlet Pipe (Female Thread)	in.	1-1	/4	1-1	/4	1-1	/4	1-1	1/4	2 x 1	-1/4	2 x 1	-1/4	2 x 1	-1/4
	Drain Pipe (Female Thread) in. 1/2 3/8 3/8 3/8 2 x 3/8 2 x 3/8	3/8	2 x	3/8												
	Maximum System Water Pressure (BPHE)	n Pipe (Female Thread) in. 1/2 3/8 3/8 imum System Water sure (BPHE) psi 285		4	64											
Nater Side Standard)	Standard Inlet Water Temperature Range Cooling	°F							50	- 113						
	Standard Inlet Water Temperature Range Heating	°F							50	- 113						
	Recommended Inlet Water Flow Rate per Module (minimum) ⁵	gpm							13.2	~ 39.6						
Vater Side	Inlet Water Temperature Range Cooling ⁶	°F	27 -	113						23	- 113					
Geothermal)	Inlet Water Temperature Range Heating ⁶	°F	14 -	95						14	- 95					
	Water Flow Rate⁵	gpm	21.2 -							21.2	- 39.6					
	Weight	lbs.	33	0	41	9	42	13	42	23	2 x	419	419 -	+ 423	2 x	423
Jnit	Dimensions (H x W x D)	in.	39-3/8 x 21-1			3	8-9/16 x 30-	1/8 x 22-1/	16			38-9/1	6 x (30-1)	/8 x 2) x 2	2-1/16	
	Voltage Range (min - max)	V								187	- 253					
lootrical	Maximum Overcurrent Protection (MOP)	Α	31		35		4	5	5	0	35 -			+ 45		+ 45
Electrical	Minimum Circuit Amps (MCA)	А	22		28		36			1.6	28.8 -			+ 36.5		+ 36.5
	Compressor Rated Load Amps (RLA)	Α	11		19	9	20	.9	29	3.4	19 -	- 19	19+	20.9	20.9	+ 20.9
	Compressor Type		Daikin G-T	ype Scroll						Daikin K-	Type Scroll					
Compressor	Compressor Set-Up						11	NV					1 INV -	+ 1 INV		
-	Compressor Capacity Control	%	23 -	100	16 -	100	14 -		11 -	100	8 -	100	8 -		7 -	100

¹ Some features and benefits may not be available for this model. Please contact your local Daikin sales representative for more details.

³ Indoor temp.: 70°F DB, 60°F WB/inlet water temp.: 70°F / Equivalent piping length: 25 ft., level difference : 0 ft.

² Indoor temp.: 80°F DB, 67°F WB/inlet water temp.: 85°F/ Equivalent piping length : 25 ft., level difference : 0 ft.



RWEQ_TATJA/TAYDA

	22 T RWEQ26		24 T RWEQ28		26 T RWEQ31		28 TRWEQ33		30 T RWEQ36		32 T RWEQ38		34 T RWEQ40			Ton 32TATJA
	RWEQ12	OTATJA	2 x RWEQ		2 x RWEQ	96TATJA	RWEQ9	6TATJA	3 x RWEQ		2 x RWEQ	120TATJA	RWEQ12	20TATJA	3 x RWE0	
	RWEQ14 252.		274,	000	RWEQ12 298,		2 x RWEQ		2/12	000	RWEQ14		2 x RWEQ		//10	000
	284.		308.		334.		320,000 360,000		342,000 386.000		366,000 410,000		388,000 435,000		410,000 460.000	
	,								30/3/60		,		,			
	61	.5	63	.5	59	9	59.5		60		6	2	6	4	6	5
	HP	HR	HP	HR	HP	HR	HP	HR	HP	HR	HP	HR	HP	HR	HP	HR
	3/4	3/4	3/4	3/4	3/4	3/4	3/4	3/4	3/4	3/4	3/4	3/4	3/4	3/4	3/4	3/4
	1-3/8	1-1/8	1-3/8	1-1/8	1-3/8	1-1/8	1-3/8	1-1/8	1-5/8	1-3/8	1-5/8	1-3/8	1-5/8	1-3/8	1-5/8	1-3/8
	N/A	1-3/8	N/A	1-3/8	N/A	1-3/8	N/A	1-3/8	N/A	1-5/8	N/A	1-5/8	N/A	1-5/8	N/A	1-5/8
	164 (130) 540 (623) 980 50 - 150 ⁴ 45 49 54 58 62 64 64 64															
														4		
		45 49 54 58 62 64 64 2 x 1-1/4 2 x 1-1/4 3 x 1-1/4														
		$\frac{x_1-1/4}{2x_1-1/4}$ $\frac{2x_1-1/4}{3x_1-1/4}$ $\frac{3x_1-1/4}{3x_1-1/4}$ $\frac{3x_1-1/4}{3x_1-1/4}$ $\frac{3x_1-1/4}{3x_1-1/4}$ $\frac{3x_1-1/4}{3x_1-1/4}$ $\frac{3x_1-1/4}{3x_1-1/4}$											3 x 1-1/4 3 x 1-1/4			
	2 x 3/8 2 x 3/8 3 x 3/8													3 x 3/8		
								4	64							
								50	- 113							
								50	- 113							
								13.2	~ 39.6							
								23	- 113							
								14	- 95							
								21.2	- 39.6							
	2 x 4	423	2 x 4	423	2 x 419	+ 423	419 + 2	2 x 423	3 x 4	423	3 x 4	423	3 x 4	423	3 x	423
	38-9	/16 x (30-1	/8 x 2) x 22-	1/16					38-9	/16 x (30-1/	′8 x 3) x 22-′	1/16				
								187	- 253							
	45 +		50 +		35 + 35		35 + 4		45 + 4		45 + 4		45 + 5			0 + 50
	36.5 +		44.6+		28.8 + 28			5.5 + 36.5	36.5 + 36		36.5 + 36		36.5 + 44		44.6 + 44	
	20.9 +	- 29.4	29.4+	- 29.4	19 + 19	+ 20.9	19 + 20.		20.9 + 20	.9 + 20.9	20.9 + 20	.9 + 29.4	20.9 + 29	.4 + 29.4	29.4 + 29	J.4 + 29.4
		4 18 18 7	. 1 INIV					Daikin K-	Type Scroll	1 INIV . 1 II	NN/ . 1 INN/					
	6 - 1		+ 1 INV	INN	5 - 1	INN	5 -	100	5 - 1	1 INV + 1 II	NV + 1 INV 4 - 1	100	4 - 1	100	4 -	100
			oor and cond													

⁴ Varies based on indoor and condensing unit model selected; refer to Engineering Manual for details.



⁵ Please note that a water strainer (standard accessory for the *T-Series*, field supplied for the *PC-series*) is required for each Daikin sales representative for design assistance and approval. condensing unit model.

VRV T-Series Water-Cooled Heat Pump or Heat Recovery 460V



A modular, energy-efficient and reliable alternative to centralized equipment

Features and Benefits

- » Flexible System design with increased diversity up to 150%¹ compared to previous VRV water-cooled generation
- » Small condensers can be triple stacked for reduced installation space and increased usable square footage
- » Larger (than previous models) single-system capacity and modular concept ensures wider application range for accommodating floor-by-floor loads of commercial buildings
- » Year round comfort and energy efficiency by combining VRV and VRT technologies

- » Can be applied to both geothermal and boiler/tower applications as standard with condenser water inlet temperature as low as 14°F in heating and 23°F in cooling is possible
- » 2-9V variable water flow control logic² as standard to increase waterside system operational efficiencies
- » Refrigerant cooled inverter technology to deliver consistent and reliable PCB operations
- » Engineered for easy service with drop-down switch box to access key components
- ¹ Model specific, check product specification for details
- ² Refer to installation manual for field settings and other requirements to activate this feature

			61	on	l 8T	on	10 1	on	12 7	on	167	on	18	Ton	2	0 Ton
	Name		RWEQ7	***	RWEQ9		RWEQ12		RWEQ14		RWEQ19	-		16TAYDA		240TAYDA
Model	Combination										2 x RWEQ		RWEQ9	06TAYDA 20TAYDA		Q120TAYDA
	Rated Cooling Capacity ²	BTU/h	69.	000	92.0	000	114.	000	138.000		184.	000		.000	228.000	
	Rated Heating Capacity ³	BTU/h	77,		103,		129,		154,		206,			,000		8,000
Performance	Power	V/ph/Hz					,		,	46	60/3/60			,		,
	Sound Pressure Level @ 3 ft.	dB(A)	5	0	5	54 55 60.5		.5	57		57.5		58			
	System Configuration: Heat Pump: HP, Heat Recovery: HR		HP	HR	HP	HR	HP	HR	HP	HR	HP	HR	HP	HR	HP	HR
	Liquid Pipe (Main Line)	in.	3/8	3/8	3/8	3/8	1/2	1/2	1/2	1/2	5/8	5/8	5/8	5/8	5/8	5/8
2.63	Suction Gas Pipe (Main Line)	in.	3/4	5/8	7/8	3/4	1-1/8	3/4	1-1/8	7/8	1-1/8	1-1/8	1-1/8	1-1/8	1-3/8	1-1/8
Refrigerant Piping	Discharge Gas Pipe (Main Line)	in.	N/A	3/4	N/A	7/8	N/A	1-1/8	N/A	1-1/8	N/A	1-1/8	N/A	1-1/8	N/A	1-3/8
iping	Vertical Pipe Length (if unit is below FCU)	ft.	164	130)						16	64 (130)					
	Actual Pipe Length (Equivalent Length) ft. 390 (459) 540 (623)															
	Total Pipe Length	ft.	98	30							980					
Connection	on Standard Connectable Indoor Unit Ratio % 50 - 130 50 - 1504															
Ratio	Maximum Number of Indoor Units	Qty.		2	1		20		2	5	3			37		41
	BPHE Inlet Pipe (Female Thread)	in.	1-1/4		1-1		1-1		1-1/4		2 x 1-1/4		2 x 1-1/4		2 x 1-1/4	
	BPHE Outlet Pipe (Female Thread)	in.		1-1/4		/4	1-1		1-1		2 x 1			1-1/4		(1-1/4
	Drain Pipe (Female Thread)	in.	1.	/2	3/	/8	3/	8	3/	8	2 x	3/8	2 x	3/8	2	x 3/8
Water Side	Maximum System Water Pressure (BPHE)	psi	285								464					
Standard)	Standard Inlet Water Temperature Range Cooling	°F							5	0 - 113						
	Standard Inlet Water Temperature Range Heating	°F							5	0 - 113						
	Recommended Inlet Water Flow Rate per Module (minimum) ⁵	gpm	13.2 ~ 39.6													
Nater Side	Inlet Water Temperature Range Cooling ⁶	°F	27 -	113						2	3 - 113					
Geothermal)	Inlet Water Temperature Range Heating ⁶	°F	14 -	113		14 - 95										
	Water Flow Rate⁵	gpm	21.2							21	.2 - 39.6					
	Weight	lbs.	34	13	42	26	43	0	43	0	2 x	126	426 -	+ 430	2	x 430
Jnit	Dimensions (H x W x D)	in.		30-3/4 x 1/16		38	3-9/16 x 30	-1/8 x 22-	1/16			38-9	/16 x (30-1	/8 x 2) x 22	2-1/16	
	Voltage Range (min - max)	V								4	14 - 506					
Electrical	Maximum Overcurrent Protection (MOP)	Α		5	1		21)	2	5	15 +	- 15	15	+ 20) + 20
IBUIIU	Minimum Circuit Amps (MCA)	Α	10		1		16	-	20	.2	13 +			16.5	16.5	5 + 16.5
	Compressor Rated Load Amps (RLA)	Α	5		8.	.6	9.	4	13		8.6+		8.6	+ 9.4	9.4	1 + 9.4
	Compressor Type	Daikin G-	rin G-Type Scroll Daikin K-Type Scroll													
Compressor	Compressor Set-Up							NV						+ 1 INV		
	Compressor Capacity Control	%	23 -	100	16 -	100	14 -	100	11 -	100	8 - 1	100	8 -	100	7	- 100

¹ Some features and benefits may not be available for this model. Please contact your local Daikin sales representative for more details.

³ Indoor temp.: 70°F DB, 60°F WB/inlet water temp.: 70°F / Equivalent piping length: 25 ft., level difference : 0 ft.

² Indoor temp.: 80°F DB, 67°F WB/inlet water temp.: 85°F/ Equivalent piping length: 25 ft., level difference: 0 ft.



RWEQ_TATJA/TAYDA

RWEQ26	Ton		Ton B8TAYDA	26 T RWEQ31		28 RWE033	Ton STAVDA		Ton SOTAYDA	32 T RWEQ38			1 Ton 408TAYDA		Ton 32TAYDA	
	20TAYDA	2 x RWEQ		2 x RWEQ RWEQ12	96TAYDA	RWEQ9	6TAYDA		120TAYDA	2 x RWEQ14	120TAYDA	RWEQ	0120TAYDA EQ144TAYDA 3 x RWEQ144TAY			
_	,000	274	,000	298,		320		342	,000	366,			8,000	410	0,000	
284	,000	308	,000	334,	000	360	360,000		386,000		000	435,000		460	460,000	
	-			-				0/3/60					0.4		0.5	
61	.5		3.5	59	3		1.5		0	6:	2		64		65	
HP	HR	HP	HR	HP	HR	HP	HR	HP	HR	HP	HR	HP	HR	HP	HR	
3/4	3/4	3/4	3/4	3/4	3/4	3/4	3/4	3/4	3/4	3/4	3/4	3/4	3/4	3/4	3/4	
1-3/8	1-1/8	1-3/8	1-1/8	1-3/8	1-1/8	1-3/8	1-1/8	1-5/8	1-3/8	1-5/8	1-3/8	1-5/8	1-3/8	1-5/8	1-3/8	
N/A	1-3/8	N/A	1-3/8	N/A	1-3/8	N/A	1-3/8	N/A	1-5/8	N/A	1-5/8	N/A	1-5/8	N/A	1-5/8	
							16	4 (130)								
							54	0 (623)								
								980								
							50	I - 150 ⁴								
	5		.9	54		5		6		6			64		64	
2 x 1-1/4			1-1/4	3 x 1-1/4		3 x 1-1/4			-1/4	3 x 1-1/4			1-1/4		1-1/4	
2 x 1-1/4 2 x 1-1/4			3 x 1-1/4 3 x 3/8		3 x 1-1/4 3 x 3/8			1-1/4	3 x 1			1-1/4		1-1/4		
ZX								J 3 X	k 3/8							
464																
							50) - 113								
							50) - 113								
							13.	2 ~ 39.6								
							23	3 - 113								
							1	4 - 95								
							21.	2 - 39.6								
2 x	430	2 x	430	2 x 426	+ 430	426 +	2 x 430	3 x	430	3 x 4	430	3)	x 430	3 x	430	
38-9/16 x (30-1/8 x 2) x 22-1/16								38	-9/16 x (30-	1/8 x 3) x 22	2-1/16					
								4 - 506								
	+ 25	_	+ 25	15 + 1		15+2			0 + 20	20 + 2			25 + 25		25 + 25	
	+ 20.2		+ 20.2	13 + 13		13 + 16.			3.5 + 16.5	16.5 + 16			20.2 + 20.2		0.2 + 20.3	
9.4+	13.3	13.3	+ 13.3	8.6 + 8.	b + 9.4	8.6 + 9		9.4 + 9 (-Type Scro	.4 + 9.4	9.4 + 9.4	1+13.3	9.4 + 1	3.3 + 13.3	13.3 + 1	3.3 + 13.	
	1 INI\/	+ 1 INV					Dalkin	caybe octo		INV + 1 INV	/					
_	100		100	5 - 1	00	5 -	100	Г	100	4 - 1		Λ	- 100	1	100	



⁴ Varies based on indoor and condensing unit model selected; refer to Engineering Manual for details. Selected; refer to Engineering Manual for details. Selected; refer to Engineering Manual for details. Selected for the PC-series is required for each condensing unit model. Selected for the PC-series is required for each condensing unit model. Selected for the PC-series is required for each condensing unit model. Selected for the PC-series is required for each condensing unit model. Selected for the PC-series is required for each condensing unit model.

VRV IV S-series

Heat Pump 208-230V



Light Commercial

The VRV IV S-series system is a highly efficient solution for small commercial buildings requiring heating and cooling of up to 9 zones. A mix of ducted and duct-free indoor units can be combined to provide individual comfort and ease of installation.

Whether you are working with space constraints or want to maximize the amount of commercial space available, the *VRV IV S-series* system gives you the flexibility you need. With its simple, versatile design and long piping lengths (up to 230 ft. actual piping length one way), the *VRV IV S-series* can accommodate practically any floor layout, enabling better use of space.

Its advanced zoning capabilities allow floor-by-floor installation so that each floor can be occupied quickly upon completion. And, because the outdoor units are lightweight and vibration-free, there's no need to reinforce floors, reducing both installation time and costs.

Daikin VRV's wide range of stylish and discreet indoor units provide configurations for every retail space, giving you the benefit of our highly efficient technology, whatever the design of your store. Wall mounted units matched to your interior meet both aesthetic and energy needs while also supporting the look and feel of your brand and preserving floor space. Slim ducted and concealed units blend almost unseen into your store, while floor standing units with small footprints preserve floor space, fitting unobtrusively into recesses or under windows.

Features and Benefits

- » Single-phase technology is perfect for light commercial and residential applications in 36,000, 48,000 and 60,000 Btu/h models.
- » Space-saving design fit in tight areas and are quick and easy to install.
- » Savings in energy use due to higher SEER and HSPF ratings when compared to *VRV III-S*.
- » Soft sound level operation ensures a comfortable fit in any room.
- » Single-supplier reliability. The system factory engineered and 80% complete upon delivery — is fully optimized by Daikin, plus has self-diagnostics and one of the best warranties in the industry*.
- » Simplified equipment selection with a flexible array of indoor unit options.
- * Complete warranty details available from your local Daikin manufacturer's representative or distributor or online at www.daikincomfort.com or www.daikinac.com.



Retail





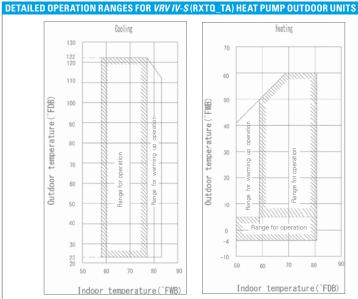
Apartments/Condos




CERTIFIED PERF	ORMANCE DATA								
Outdoor Unit	Indoor Units Combination	Rated Cooling Capacity (Btu/hr)	EER295°F	SEER2	Rated Heating Capacity @47°F (Btu/h)	COP 47°F	Rated Heating Capacity @17°F (Btu/h)	COP 17°F	HSPF2
	Non-Ducted Indoor Units		12.0	18.2		4.10	23,600	3.0	9.0
RXTQ36TBVJUA*	Ducted Indoor Units	34,200	9.2	15.3	37,000	3.30	24,600	2.5	8.5
	Mixed Ducted and Non-Ducted Indoor Units		10.6	16.3		3.70	24,100	2.8	8.8
	Non-Ducted Indoor Units		10.3	18.6	49,500	4.00	32,200	3.0	8.5
RXTQ48TBVJUA*	Ducted Indoor Units	45,500	7.9	14.6	46,000	3.35	30,200	2.7	8.3
	Mixed Ducted and Non-Ducted Indoor Units		9.1	16.6	47,750	3.68	31,200	2.9	8.4
	Non-Ducted Indoor Units		9.8	18.6		4.30	37,000	3.2	8.5
	Ducted Indoor Units	57,500	8.5	15.5	57,000	3.70	36,400	2.7	8.5
	Mixed Ducted and Non-Ducted Indoor Units		9.2	17.1		4.00	36,700	3.0	8.5

VRV IV S-SERIES	Madel News		DVT02cTDV IIIA	DVT040TDV/IIIA	DVTOCOTDVIIIA		
	Model Name		RXTQ36TBVJUA	RXTQ48TBVJUA	RXTQ60TBVJUA		
	ODU Style	Fan Type	Single Fan	Single Fan	Double Fan		
	Nominal Cooling Capacity	BTU/h	36,000	48,000	57,500		
	Nominal Heating Capacity	BTU/h	40,000 52,000		57,000		
D (Operation Range Cooling	°F DB	23 to 122				
Performance	Operation Range Heating	°F WB	-4 to 60				
	Power	V/P/HZ		208-230/1/60			
	Sound Pressure Level @ 3ft	dB(A)		57			
	Refrigerant			·			
	Refrigerant Quantity	lbs.	6.4	7.5	7.9		
	Liquid Pipe (Main Line)	in.		3/8	·		
	Suction Gas Pipe (Main Line)	in.		5/8	3/4		
Refrigerant Piping	Vertical Drop			98	165		
	Vertical Rise	ft.	98		130		
	Maximum vertical pipe length between IDU	ft.	33		49		
	Actual Pipe Length (Equivalent Length)	ft.	164 (213)	230 (295)	394 (492)*		
	Total Piping Length	ft.	820		984		
Connection Ratio	Connectable Indoor Unit Ratio	%		50-130			
CONNECTION NATIO	Number of Indoor Units	QTY	6	8	9		
Unit	Outdoor Unit Size	(HXWXD)	39 x 37 x 12-5/8	39 x 37 x 12-5/8	52-15/16 x 35-7/16 x 12-5/8		
UIIIL	Weight	lbs.	172	176	225		
Fan	Airflow	CFM		2682	3741		
rdII	Fan Motor Output and Quantity	KW		20 x 1	0.070 X 2		
	Maximum Over Current Protection (MOP)	А	20		35		
Electrical	Minimum Circuit Amps (MCA)	А	16.5		29.1		
	Rated Load Amps (RLA	А	15.3	19.0	23.2		
Compressor	Compressor Type	TYPE	Daikin Swing				
Compressor	Capacity Control	%		14-100			

^{*} Application rules apply. Refer to Installation Manual for further details.



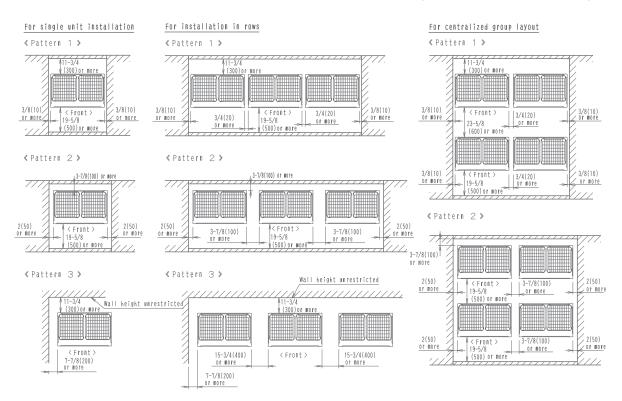


VRV EMERION, VRV IV X, VRV IV & VRV AURORA, VRV T-Series Water-Cooled & VRV IV-S Installation Space

URV emerion | URV IV X | URV IV | URV AURORA

Installation Space Examples

- » The installation space requirement shown in the figure is a reference for cooling.
- » During installation, install the units using the most appropriate of the patterns shown in the figure for the location in question, taking into consideration human traffic and wind.
- » If the number of units installed is more than that shown in the pattern in the figure, install the units so that there is no air short circuiting.
- » Consider the space needed for the refrigerant piping when installing the units, as determined by local codes.
- » If the space requirements in the figure do not apply, contact your contractor or Daikin directly.



Notes

 Heights of walls in case of Patterns 1 and 2: Front: 59in

Suction side: 19-5/8in Side: Height unrestricted.

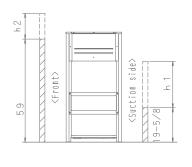
Installation space shown in this drawing is based on the cooling operation at 95°F outdoor air temperature.

When the design outdoor temperature exceeds 95°F or the load exceeds maximum ability because of much generation load of heat in all outdoor unit, take the suction-side space more broadly than the space shown in this drawing.

- 2. If the above wall heights are exceeded then h2/2 and h1/2 should be added to the front and suction side service spaces respectively as shown in the figure.
- 3. When installing, the units most appropriate pattern should be selected in order to obtain the best fit in the space available, always bearing in mind the need to leave enough space for a person to pass between the units

and wall and for the air to circulate freely.

4. The units should be installed to leave sufficient space at the front for the field refrigerant piping work to be carried out comfortably.



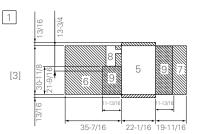


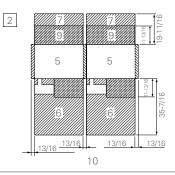
- 1. In case of a single installation [inch.]
- 2. In case of multiple unit installation [inch.]
- 3. Top view
- 4. Side view
- 5. Condensing unit
- 6. Service Space (front side)
- 7. Service Space (back side)
- 8. Space for installing water piping must be ample enough to remove the front panel.

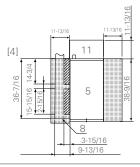
9. Ventilation space (refer to Engineering Data Book for further details)

[1]

- 10. Secure spaces in the front, back, and top sides as same as the case of single installation.
- 11. Service space above the unit for refrigerant piping (refer to Engineering Data Book for further details)



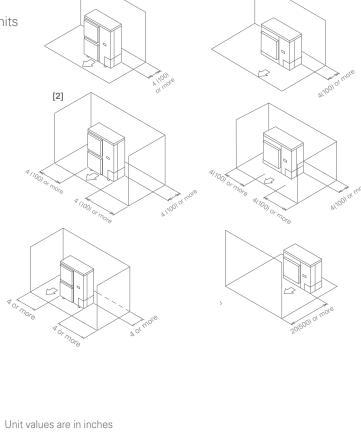


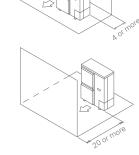


INVIV S-series

In case of series installation, some space between the units is needed for wiring with conduit and servicing.

- 1. Where there is an obstacle on the suction side:
 - (a) No obstacle above
 - (1) Stand alone installation
 - Obstacle on the suction side only
 - Obstacle on both sides
- 2. Where there is an obstacle on the discharge side:
 - (a) No obstacle above
 - (1) Stand alone installation







VRV Accessories

Branch Selector Boxes

New Flex Branch Selector for Ultimate Flexibility

Daikin's new Flex Branch Selector boxes are engineered to be compact and provide flexibility in design, installation, maintenance, and service. Packed with Daikin's state of the art technology, the new Flex Branch Selector boxes fit in tight mechanical spaces (common in ceilings) combined with flexibility in piping configuration and movable E-box makes the new design an ideal choice for commercial buildings.

Main Features and Benefits

Flexible

- » Design flexibility with versatile piping configurations of Left or Right or Pass through layouts.
- » Engineered for tight ceiling spaces with a compact height of 9½" and 0"1 service clearance between the slab and the top of the Flex Branch Selector box.
- » Flexibility to expand design with up to 121 ports and 230Mbh¹ down stream capacity by connecting multiple boxes in series.
- » Ability to optimize installed system cost by reducing REFNETs and braze joints in pass thru configuration vs non-pass through configuration.
- » Simple electrical configurations with flexibility to re-position E-box.²
- » Ability to mix and match Daikin Flex Branch Selector boxes and standard branch selector box for ultimate design flexibility.
 - ¹ Refer to engineering manuals for design rules
 - ² Feature available for BSF4Q54TVJ (4-port) model only




Installation Flexibility

- » Ease of maintenance with access to electronic expansion valve (EEV) heads and motor via side access panel.
- » Eliminate cross piping with refrigerant pipe identification labels.
- » Simple electrical and communication wiring with connection from the front side of E-box.²

Innovative

- » Daikin's high specification EEV enables precise refrigerant control for high comfort in user spaces and reliable system operation.
- » Hermetically sealed to prevent condensate build up within the unit, eliminating the need for a condensate drain pan and plumbing connections for a simple installation.
- » Low ambient cooling down to −4°F¹ for simple and integrated system design.





OR



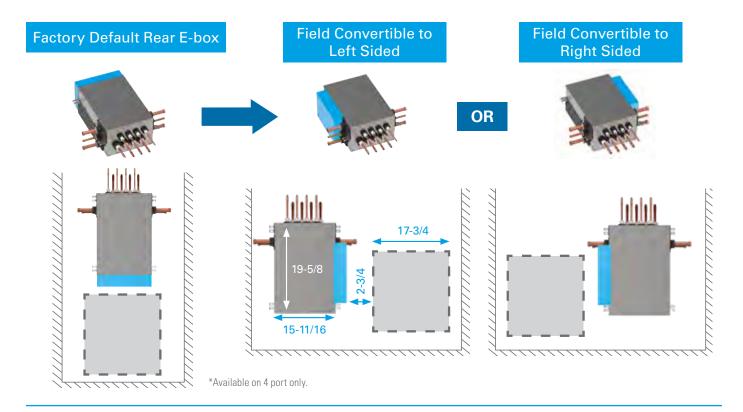


From Left

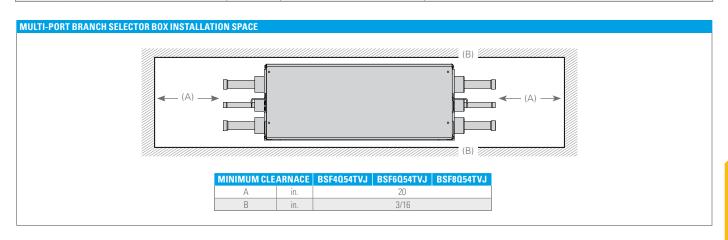
Left and Pass Thru

From Right

Right and Pass Thru



TECHNICA	L DATA FOR	MULTI-PORT BRANCH SELECT	OR BOXES						
Model				BSF4Q54TVJ	BSF6Q54TVJ	BSF8Q54TVJ			
Number of B	Iranches			4	6	8			
Maximum ca	apacity index p	per branch			54				
Max Total Ca	apacity Index v	when in Parallel/ when in Series		144 216 / 162 290 / 162					
Max Numbe	r of Connectal	ole Indoor Units Per Branch			5				
Max total ca	pacity Index u	nder BS Units Connected in Series			230				
	la de es Unit	Liquid	in.		3/8 (1/4) Brazing				
	Indoor Unit -	Gas	in.		5/8 (1/2) Brazing				
Connecting Pipes		Liquid	in.		5/8 Brazing				
троз	Outdoor unit	Suction Gas	in.		1-1/8 Brazing				
		HP/LP Gas	in.		1-1/8 Brazing				
	Power Suppl	у	ph/V/HZ		Single phase / 208-230V / 60Hz				
Electrical	Maximum 0	vercurrent Protection, MOP	А		15				
	Minimum Cir	rcuit Amps, MCA	А	0.4	0.6	0.8			
Cound Lovel		Operating sound	dB (A)	37	40.5	40.5			
Sound Level		Max. sound	dB (A)	47	50	50			
Weight			lbs.	49	73 81				
Dimensions	(H x W x D)		in.	9 -1/2 x 13-3/4 x 23-3/4	9 -1/2 x 23-3/8 x 23-3/4				



VRV Accessories

Branch Selector Boxes (cont.)

Branch Selector Boxes for Heat Recovery Systems

Providing flexibility and minimizing mechanical and electrical installation costs, Daikin's branch selector boxes are ideal for spaces that require individual heating and cooling control.

- » New Flex Branch Selector models offered in 4, 6, and 8 port.
- » Ability to connect multiple branch selector boxes in series or in parallel when using Flex Branch Selector Box
- » Extend phase installation capability of VRV EMERION and VRV IV X by leveraging Flex Branch Selector box ability to add on additional boxes in series
- » Wide range of product offerings with 1, 4, 6, 8, 10 and 12 port options
- » No drain or condensate consideration required
- » Unlimited number of unused ports per box or system
- » Reduce electrical and mechanical installation costs
- » Ultimate flexibility Choose multi-port or single-port styles to customize your design

Branch Selector Boxes Compatibility

Single-Port and Multi-Port Branch Selector Boxes BS-TVJ and BSF-TVJ series are compatible with *VRV EMERION*, VRV IV X, *VRV IV* and *VRV T-Series* Water-Cooled Heat Recovery Units.





BS4Q54TAVJ





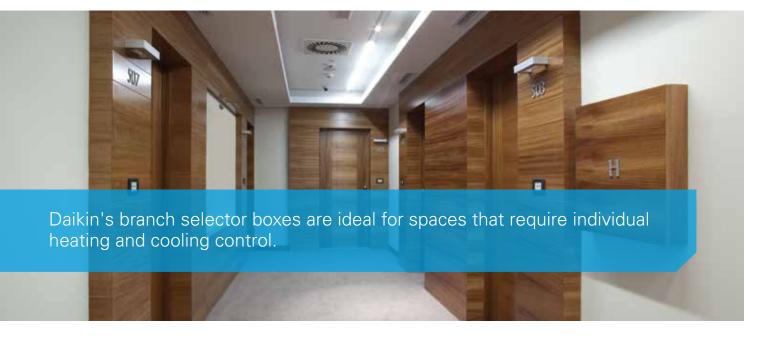
BS10Q54TVJ, BS12Q54TAVJ





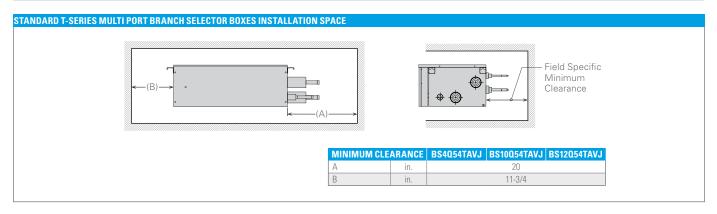
BSF8Q54TVJ

BSF6Q54TVJ



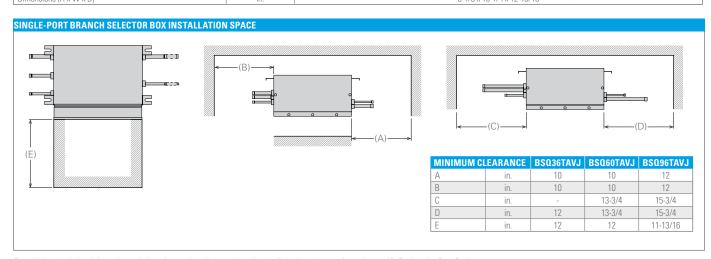
STANDARD MULTI-PORT T-SERIES

TECHNICAL DAT	TA - N	ULTI-PORT T-SERIES BRANCH SELI	CTOR BOXES					
Model				BS4Q54TAVJ	BS10Q54TAVJ	BS12Q54TAVJ		
Number of branche	es			4 10 12				
Maximum capacity	index	per branch		54				
Maximum total cap	oacity i	ndex		144	144 290			
Maximum connect	able in	door units per branch			5			
	IU	Liquid	in.	Ø1/4, Ø3/8				
	10	Gas	in.		Ø1/2, Ø5/8			
Connecting Pipes		Liquid	in.	Ø3/8	Ø5/8			
	OU	Suction Gas	in.	Ø7/8	Ø1-1/	/8		
		HP/LP Gas	in.	Ø3/4	Ø1-1/	/8		
	Powe	r Supply	ph/V/Hz		1/208-230/60			
Electrical	Maxi	mum Overcurrent Protection, MOP	А		15			
	Minir	num Circuit Amps, MCA	А		1 1.			
Mass (Weight)			lbs.	49	49 101 106			
Dimensions (H x W	/ x D)		in.	11-3/4 x 14-9/16 x 18-15/16	11-3/4 x 32-5/16 x 18-15/16			



SINGLE PORT BRANCH SELECTOR BOXES

Model		FOR SINGLE-PORT BRANCH SELE		BSQ36TAVJ	BSQ60TAVJ	BSQ96TAVJ		
				DSUSUTAVS	DOCUUTAVO	DSUSTIAVO		
Number of bra	anches			1 1 1				
Maximum cap	acity ind	dex		36	36 60 96			
Maximum cor	nectable	e indoor units		4	8 8			
		Liquid	in.	Ø3/8				
0 .:	IU ·	Gas	in.	ØĘ	5/8	Ø7/8		
Connecting Pipes		Liquid	in.		Ø3/8			
i ihes	OU	Suction Gas	in.	Ø	5/8	Ø7/8		
		HP/LP Gas	in.	Ø1	1/2	Ø3/4		
		Power Supply	ph/V/Hz		1/208-230/60			
Electrical	M	aximum Overcurrent Protection, MOP	А		15			
		Minimum Circuit Amps, MCA	А	0.1				
Mass (Weight	t)		lbs.	24 24 31				
Dimensions (H	1 x W x E	0)	in.	8-1/8 x 15-1/4 x 12-13/16				



 $For additional\ technical\ information\ and\ all\ equipment\ installation\ and\ application\ limitations\ please\ refer\ to\ the\ specific\ Engineering\ Data\ Books.$



VRV Accessories REFNET Pipe Joints

REFNET

REFNET joints distribute correct flow of refrigerant in every branch of the piping network. Sourced locally and complies to ASTM E-84 Class A low flame and smoke spread index requirements.



VRV IV X, VRV IV / VRV AURORA Heat Pump

OPTION	AL ACCESSORIES	RXYQ72 - 96T RXYQ72 - 96X RXLQ72 - 96T	RXYQ120-168T RXYQ120-168X RXLQ120T	RXYQ192-336T RXYQ192-336X RXLQ144-240T	RXYQ360-408T RXYQ360-408X RXYQ360-480MBH	
Distributed piping	REFNET Header	KHRP26M22H (max. 4 branch) KHRP26M33H (max. 8 branch)	KHRP26M22H (max. 4 branch) KHRP26M33H (max. 8 branch) KHRP26M72H (max. 8 branch)	KHRP26M: KHRP26M	22H (max. 4 branch) 33H (max. 8 branch) 72H (max. 8 branch) 3HU (max. 8 branch)	
	REFNET Joint	KHRP26A22T, KHRP26A33T	KHRP26A22T, KHRP26A33T, KHRP26M72TU	KHRP26A22T, KHRP26A33T, KHRP26M72TU, KHRP26M73TU		
Outdoor unit multi connection piping kit			_	BHFP22P100U	BHFP22P151U	

VRV EMERION / VRV IV X / VRV IV / VRV AURORA Heat Recovery

OPTIONAL ACCESSORIES		REYO72 - 96A REYO72 - 96X RELO72 - 96T	REYQ120-168A REYQ120-168X REYQ120-168T	REYQ192-480A REYQ192-336X REYQ192-336T	REYQ360-456X REYQ360-456T	
Distributed	REFNET header KHRP25M33H (max. 8 branch)		KHRP25M33H (max. 8 branch) KHRP25M72H (max. 8 branch)			
piping	REFNET joint	KHRP25A22T KHRP25A33T	KHRP25A22T KHRP25A33T KHRP25M72TU	KI KH	HRP25A22T HRP25A33T IRP25M72TU IRP25M73TU	
Outdoor unit multi connection piping kit			_	BHFP26P100U ¹ BHFP26P151U		

¹Reducer pipe kit KHFP26P100UA is required for REYQ264-480A models

VRV T-Series Water-Cooled Heat Pump/Heat Recovery and VRV IV-S

		vator ocorca moat		,			
			VRI	<i>T-SERIES</i> WATER-	COOLED		VRV IV-S
UNIT MO NUMB		RWEQ96T	RWEQ120T	RWEQ144T	RWEQ192 - 288T	RWEQ312 - 432T	RXTQ36TAVJ9A RXTQ48TAVJUA RXTQ60TAVJUA
REFNET Heat Pump		KHRP26M22H (Max 4 branch) KHRP26M33H (Max 8 branch)	KHRP26M22H (M: KHRP26M33H (M KHRP26M72H (M	ax 8 branch)		, KHRP26M33H (Max 8 branch) KHRP26M73HU (Max 8 branch)	KHRP26M22H (Max. 4 branch) KHRP26M33H (Max. 8 branch
Header	Heat Recovery	KHRP25M33H (Max 8 branch)	KHRP25M33H (M KHRP25M72H (M			, KHRP25M72H (Max 8 branch) J (Max 8 branch)	_
REFNET	Heat Pump	KHRP26A22T, KHRP26A33T	KHRP26A22T, KHRP26A3	33T, KHRP26M72TU	KHRP26A22T, KHRP26A33T, K	HRP26M72TU, KHRP26M73TU	KHRP26A22T
Joint	Heat Recovery	KHRP25A22T, KHRP25A33T	KHRP25A22T, KHRP25A3	33T, KHRP25M72TU	KHRP25A22T, KHRP25A33T, K	HRP25M72TU, KHRP25M73TU	_
Outdoor Unit Multi Piping	Heat Pump		_		BHFP22T84U	BHFP22T126U	_
Connection Kit	Heat Recovery		_		BHFP26T84U	BHFP26T126U	_

Hail Guard Kit for VRV IV X, VRV IV, and VRV AURORA

		QUANTITY	OF KITS PER	ODU MODELS		PANEL DIMENSIONS (H X W X D)				
VRV IV	R_YQ72T	R_YQ96-168T	R_YQ192T	R_YQ216-336T	R_YQ360-456T					
VRV AURORA		R_LQ72-120T		R_LQ144-240T		Right Panel	Left Panel	Front Panel	Front Panel	
VRV IV X HP	RXYQ72X	RXYQ96-168X	RXYQ192X	RXYQ216-336X	RXYQ360-456X	nigiit railei	Leit Fallei	FIUILFallel	FIUILFallel	
VRV IV X HR		REYQ72-168X		REYQ192-336X	REYQ360-408X					
VRV4HGS-K1	1		1			45 ⁷ / ₈ " x 26" x 4"	45 ⁷ /s" x 12 ⁷ /s" x 4"	45 ⁷ / ₈ " x 13 ¹ / ₄ " x 4"	45 ⁷ / ₈ " x 32 ⁵ / ₈ " x 4"	
VRV4HGL-K1		1	1	2	3	45'/8 X ZD X 4	45'/8 X IZ'/8 X 4	45 ⁷ / ₈ " x 24" x 4"	45 ⁷ / ₈ " x 44 ³ / ₄ " x 4"	

^{*}Refer engineering and installation manual for more detail.

Hail Guard Kit for VRV EMERION

	QUANTITY OF KITS PER ODU MODELS							
VRV EMERION	REYQ72A	REYQ96-168A	REYQ192-240A					
VRV6HGM-K1	1							
VRV6HGL-K1		1						
VRV6HGXL-K1			1					

Snow/Wind Hood Kits

The optional Snow/Wind Hood Kits mount over the heat exchanger coil to protect from snow build-up and wind in cold climates. The Hoods install easily to condensing units using existing screw taps with no modification required. Different kits can be ordered for different job requirements.

	KIT PART NUMBER	CHASSIS SIZE	KIT INCL	USION
/, IVX, ORA	VRV-SHS-FR	Small Chassis	Front Hood	Rear Hood
7.8	VRV-SHL-FR	Large Chassis	Front Hood	Rear Hood
55	VRV-SH-RL	Both Chassis	Right Hood	Left Hood
8 4	VRV-SHS-T	Small Chassis	Top Ho	ood
	VRV-SHL-T	Large Chassis	Top Ho	ood



	KIT PART NUMBER	CHASSIS SIZE	KIT INC	USION			
z	VRV6-SHM-FR	Medium Chassis	Front Hood	Rear Hood			
≘	VRV6-SHL-FR	Large Chassis	Front Hood	Rear Hood			
EMERIO	VRV6-SHXL-FR	X-Large Chassis	Front Hood	Rear Hood			
a	VRV6-SH-RL	All Chassis	Right Hood	Left Hood			
VRV	VRV6-SHM-T	Medium Chassis	Top Hood				
>	VRV6-SHL-T	Large Chassis	Top Hood				
	VRV6-SHXL-T	X-Large Chassis	Top H	lood			

NUMBER OF KITS REQURIED FOR EACH OUTDOOR SYSTEM															
	MODEL TYPE		NUMBER OF MODULES	VRV6-SHM-FR	VRV6-SHL-FR	VRV6-SHXL-FR	VRV6-SHM-T	VRV6-SHL-T	VRV6-SHXL-T	VRV6-SH-RL	VRV-SHS-FR	VRV-SHL-FR	VRV-SH-RL	VRV-SHS-T	VRV-SHL-T
		REYQ72A	Single	1			1			1					
		REYQ96-168A	Single		1			1		1					
VRV EMERION	208-230V /460V	REYQ196-240A	Single			1			1	1					
VIIV LIVILIIIOIN	200-230 / 400 /	REY0264-336A	Dual		2			2		1					
		REYQ360A	Dual		1	1		1	1	1					
		REYQ384-480A	Dual			2			2	1					
VRV AURORA	208-230V /460V / 575V	R_LQ72-120T	Single									1	1		1
VIIV AUTIUTIA	200-2300 / 4000 / 3/30	R_LQ144-240T	Dual									2	1		2
		R_YQ72T	Single								1		1	1	
VRV IV		R_YQ96-168T	Single									1	1		1
Heat Recovery	208-230V / 460V	R_YQ192T	Dual								1	1	1	1	1
Heat Pump		R_YQ216-336T	Dual									2	1		2
		R_YQ360-456T*	Triple									3	1		3
VRV IV X		REYQ72-168X	Single									1	1		1
Heat Recovery	208-230V / 460V	REYQ192-336X	Dual									2	1		2
TIOUT TIOCOVCTY		REYQ360-456X	Triple									3	1		3
		RXYQ72X	Single								1		1	1	
VRV IV X	208-230V / 460V	RXYQ96-168X	Single									1	1		1
Heat Pump		RXYQ192X	Dual								1	1	1	1	1
i icar i ullih		RXYQ216-336X	Dual									2	1		2
		RXYQ360-408X	Triple									3	1		3

^{*}Up to 408 on Heat Pump



Air Handling Unit (AHU) Integration Kit

Designed for High-Efficiency

The Daikin Air Handling Unit Integration Kit enables a non-VRV Air Handling Unit to be fully integrated into a Daikin VRV system, allowing the benefits of inverter technology to extend to custom terminal units and air handling equipment.

Designed for high system efficiency, the Air Handling Unit Integration Kit offers a seamless integration and optimized design flexibility for Air Handling Units while keeping total installation and commissioning time to a minimum.

A kit consists of one Control Box and one EEV Box. Two different control methods can be used for an evaporator coil of up to 16 tons.

Features and Benefits

- » Enables non-VRV Air Handling Units to be seamlessly integrated into a Daikin VRV system
- » Integrates to VRV Heat Pump and Heat Recovery systems*
- » Daikin DIII-NET communication compatible can be used with both Daikin iTM and Navigation controller
- » Separate Control Box and EEV Box accommodates flexible installation
- » Available with two control methods:
 - EKEQMCBAV3-US (Z-Control)
 - Standard VRV indoor unit room temperature control
 - EKEQFCBAV3-US (W-Control)
 - Field supplied temperature sensor
 - Field supplied DDC controller with 0-10V capability)





* Important! For any VRV systems that utilize the AHU integration kits to perform as intended, the DX coil(s) in the non-VRV AHU unit(s) must meet the range of criteria set forth in the AHU Integration Kit Selection Guide and all associated piping and combination rules (refer to IOD-7041A and IOD-7042A), and should be installed in accordance to the installation manual provided with the EKEQ control boxes.

Air Handling Unit (AHU) Integration Kit (cont.)

ELECTRONIC EXPANSION VALVE BOX SPECIFICATION	IS	EKEXV50-US	EKEXV63-US	EKEXV80-US	EKEXV100-US	EKEXV125-US	EKEXV140-US	EKEXV200-US	EKEXV250-US	EKEXV400-US	EKEXV500-US
Nominal Capacity	BTU/h	18,000	24,000	30,000	36,000	48,000	60,000	72,000	96,000	144,000	192,000
AHU Heat Exchanger Cooling Capacity Range	BTU/h	17,000-21,000	21,500-26,500	27,000-34,500	34,000-42,000	42,500-52,500	53,000-60,000	60,500-84,000	84,500-105,000	120,000-169,000	170,000-210,000
AHU Heat Exchanger Heating Capacity Range	BTU/h	19,000-24,000	24,200-30,000	30,500-38,000	38,500-47,000	47,500-59,000	59,500-67,500	68,000-94,500	95,000-118,500	136,000-187,500	188,000-236,500
AHU Heat Exchanger Refrigerant Volume Range	in³	46-100	101-126	127-161	162-201	202-251	252-281	282-402	403-503	564-804	806-1006
Power Supply	V/ph/Hz		'			208-23	0/1/60	'			
Weight	lbs.					6	.4				
Height	in.					15-	3/4				
Width	in.					8-	1/2				
Depth	in.					3-1	/16				
Pipe Connections	in.	1/2 x 1/4			3/8 x 5/8			3/4 x 3/8	7/8 x 3/8	1-1/8 x 1/2	1-1/8 x 5/8

^{*} Important! For any VRV systems that utilize the AHU integration kits to perform as intended, the DX coil(s) in the non-VRV AHU unit(s) must meet the range of criteria set forth in the AHU Integration Kit Selection Guide and all associated piping and combination rules (refer to IOD-7041A and IOD-7042A), and should be installed in accordance to the installation manual provided with the EKEQ control boxes.



Features and Benefits

- » Designed for both indoor and outdoor installation
- » Equipped with refrigerant filters on both sides of the expansion valve
- » Can be mounted up to 16 ft (5m) away from the air handling unit
- » Simplified installation with inlet and outlet brazed connections
- » Wide range that covers from 1.5 ton to 16 ton
- » Same EEVs as used in standard VRV Indoor product to deliver precise refrigerant control



Control Box EKE_CBAV3-US

EKEQMCBAV3 - US

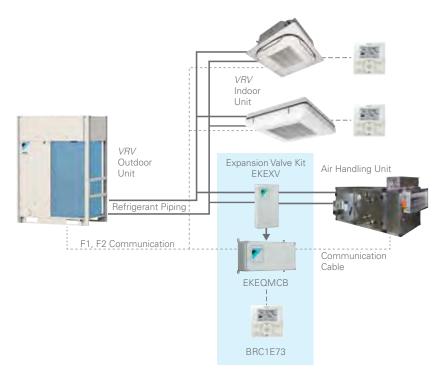
For use with both Daikin VRV indoor units and custom air handling units

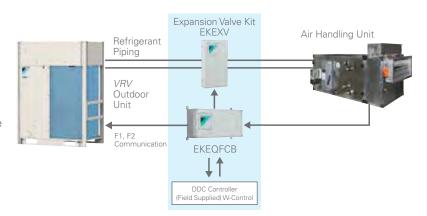
- » Allows for discharge air control
- » Seamless integration of non-VRV air handling units with VRV IV HP and HR systems
- » Enables control of the AHU as a VRV Indoor unit when integrated with a Daikin remote control
- » Connect other *VRV* indoor units along with the AHU to the condensing units
- » Provides remote ON/OFF option when integrated with optional KRP4A71 board
- » Designed for both indoor and outdoor installations

EKEQFCBAV3 - US

For use with custom air handling units only

- » Seamlessly integrate non-VRV air handling units with VRV IV HP
- » Best suited for applications where 1 AHU is connected to 1 VRV system only
- » Connect up to 3 integration kits per VRV system to serve a large capacity AHU
- » Unified cooling and heating mode programming
- » Enables control of AHU unit using field temperature sensor and 0-10V field supplied DDC controller
- » Allows for discharge air temperature control





Control Box EKE_CBAV3-US (cont.)



CATIONS	EKEQMCBAV3-US (Z-Control)	EKEQFCBAV3-US (W-CONTROL)			
Cooling °F	57 WB - 77 WB	106 DB/90 WB Min of 23 DB			
V/ph/Hz	208-230/1/60	WIIIT OF ZO DD			
lbs.	8	8.6			
in.	5-13/64				
in.	15-3/4				
in.	9-3/8				
	50 - 110%	90 - 110%			
EKEXV to AHU	16 ft.	16ft.			
ODU to AHU	Standard VRV outdoor unit piping limitations based on model selection apply	360 ft*			
Max number	of IDU/system				
	64	Not available			
	32	1			
	Cooling °F Heating °F V/ph/Hz Ibs. in. in. EKEXV to AHU	Cooling °F 57 WB - 77 WB			

^{*}Capacity de-rate applies beyond 164 ft

VRV System Compatibility

	V/DV Custo		AHU Integration Kit Type				
	VRV System	"	EKEQMCBAV3-US	EKEQFCBAV3-US			
VRV System Type	Туре	Series	Z-Control	W-Control			
		RXYQ_PB					
	Heat Dumn	RXYQ_T*	√				
	Heat Pump	RXLQ_T*	√				
Air-Cooled		RXYQ_X*	√				
all voltages		REYQ_PB					
(3-Phase)		REYQ_PC	√				
	Heat Recovery	REYQ_T*	√				
		RELO_T*	√				
		REYQ_X*	√				
Air-Cooled		RXYMQ_P					
all voltages (1-Phase)	Heat Pump	RXTQ_T*		$\sqrt{}$			
		RWEYQ_P					
	Heat Pump	RWEYQ_PC	√	$\sqrt{}$			
Water-Cooled		RWEQT*	√	$\sqrt{}$			
all voltages (3-Phase)		RWEYQ_P	V				
(= : ::===)	Heat Recovery	RWEYQ_PC	V				
		RWEQT*	√				







FXMQ_MFVJU100% Outside Air Processing Unit



Concealed, Powerful, Compact, Quiet, Fresh Air Quality

This unit provides a zoned, decentralized approach to conditioning outside air. This helps to reduce ductwork and installation time while increasing efficiency and flexibility. Both outside air treatment and space conditioning can be provided from one compact, flexible and efficient *VRV* system. *VRV* indoor units and the outdoor air processing unit can be connected to the same refrigerant line, enabling enhanced design flexibility.

Features and Benefits

- » Available in three capacities, nominal 48, 72 and 96 MBH
- » The nominal airflow rates are 635, 988, and 1,236 CFM respectively
- » External static pressure capabilities of up to 1.03" W.G. allows for flexibility with duct work and filtration choices
- » The indoor unit is controlled to a set cooling and heating discharge air temperature allowing the flexibility to integrate with a standard Daikin indoor unit or duct directly to the space
- » A low profile design of only 18.5" high reduces the required installation space and can eliminate mechanical rooms or additional structural supports associated with traditional OA systems
- » Indoor Air Quality options include MERV 8 and 13 filters and filter boxes
- » Can be connected to all North American Daikin VRV systems
- » Connects directly and seamlessly into the Daikin local and centralized controllers

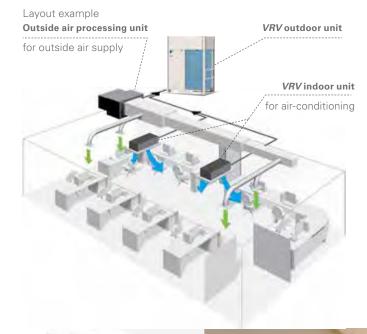
Operational Characteristics


When the suction air temperature is between 66°F and 109°F, the Outside Air Processing Unit operates in cooling, and when between 23°F and 59°F, it operates in heating. The OA processing unit will work in energy saving fan only between 59°F and 66°F.



(option)

(option)





FXMQ_MFVJU SPECIFICATIONS		4 TON	6 TON	8 TON					
Model Name			FXMQ48MFVJU	FXMQ72MFVJU	FXMQ96MFVJU				
Power Supply V/ph/Hz				208-230/1/60					
Rated Cooling Capacity		BTU/h	48,000	72,000	96,000				
Rated Heating Capacity		BTU/h	30,000	47,000	59,000				
Airflow Rate		CFM	635	988	1,236				
Weight		lbs.	190	271					
Height		in.		18-1/2					
Width in.			29-1/4	54-	3/8				
Depth in.			43-5/16						
Sound Pressure		dB(A)	42	42 47					
External Static Pressure		in. Wg	0.88	0.96	1.03				
Dina Connections	Gas	in.	5/8	3/4	7/8				
Pipe Connections	Liquid	in.							
Protection Devices			Fuse						
Protection Devices				Fan Motor Thermal Protector					
External Finish			Galvanized Steel Plate						
Operating Range - Cooling °F		66 DB/59 WB - 109 DB/90 WB							
Operating Range - Heating °F		23 DB to 59 DB							
Discharge Air Temp Cooli	Discharge Air Temp Cooling °F			55-77					
Discharge Air Temp Heat	ing	°F	64-86						

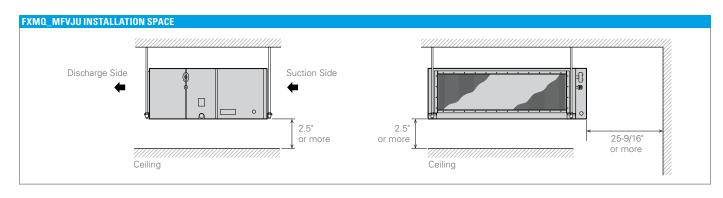
Nominal Conditions:

Cooling Mode
Discharge Set Temperature: 64°F DB
Outdoor: 91°F DB, 82°F WB (68% RH)
Pipe Length: 25 ft.
Level Difference: 0 ft.

Heating Mode
Discharge Set Temperature: 77°F DB
Outdoor: 32°F DB, 27°F WB (50% RH)
Pipe Length: 25 ft.
Level Difference: 0 ft.

Note: Specifications are subject to change

FXMQ_MFVJU ACCESSORIES						
Model Name	FXMQ48MFVJU	FXMQ72MFVJU	FXMQ96MFVJU			
Navigation Remote Controller		BRC1E73				
Wireless Remote Controller		BRC4C82				
BRC1H71W		Madoka Remote Controller				
KRCSH2018-01	Button Sensor Kit					
Remote Sensor Kit	KRCS01-1B					
Wiring Adaptor PCB (interface with aux/primary heater, humidifier, OA damper/fan)	KRP1C74					
Group Control Adaptor PCB (connects to external BMS)	KRP4A71					
High-Efficiency Filter Kit (MERV 13)	DACA-MQ48F131K	DACA-MO	196F131K			
High-Efficiency Filter Kit (MERV 8)	DACA-MQ48F-8-1K	DACA-MO	Ω96F-8-1K			





VAM_GVJU

Energy Recovery Ventilator



Helping to Improve Indoor Air Quality and Energy Efficiency

The VAM Energy Recovery Ventilator is designed to help improve indoor air quality and reduce the overall HVAC system power consumption. This is achieved by providing fresh outside air and recovering waste heat from exhaust air leaving the conditioned space.

Features and Benefits

- » Provides energy-saving heat recovery ventilation via a new heat exchanger with high temperature and enthalpy recovery efficiency
- » Design flexibility thanks to high static pressure fans and the capability for use in a wide range of climates (5°F to 122°F DB and 80% RH or less)*
- » Wide range of functions such as independent operation, interlock with other HVAC systems, and automatic night purge to reduce cooling loads and increase energy savings
- » Interlocked simultaneous operation with VRV indoor units through a single controller
- » Auto mode switches the ventilation mode (total heat exchange mode to bypass mode) according to the operating status of the air conditioner system
- » Pre-cooling/heating control function to delay the start of ventilation during air conditioner start-up for higher energy savings
- » Supply and exhaust fresh-up operation modes to control pressure within a space
- » Filter sign and display reset notifies when filter changes are required
- » ESP as high as 0.76" W.G.
- » Sound levels as low as 25.5 dB(A) for sound-sensitive installation locations
- * Performance characteristics certified to AHRI Standard 1060 are only applicable to the cooling and heating operating conditions specified in the performance table of this document.
 - The cooling effectiveness shall be based on 95°F DB / 78°F WB for the entering supply air and 75°F DB / 63°F WB for the entering exhaust air, at a leaving supply airflow of both 100% and 75% of the rated airflow.
 - The heating effectiveness shall be based on 35°F DB / 33°F WB for the entering supply air and 70°F DB / 58°F WB for the entering exhaust air, at a leaving supply airflow of both 100% and 75% of the rated airflow.

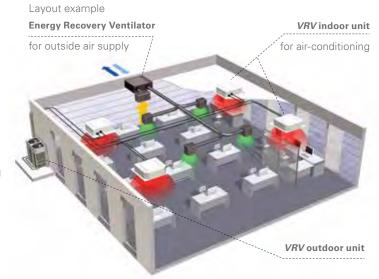






BRC1H71W (option)

BRC1E73 (option)



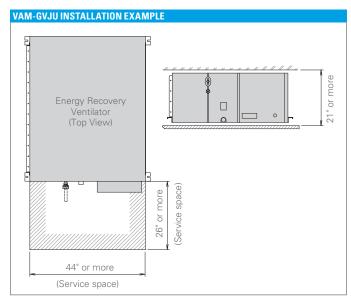


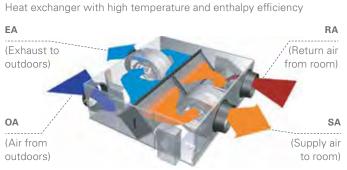
VAM SPECIFICATIONS										
Mode	А	Airflow	Effectiver	ness Type	VAM300GVJU	VAM470GVJU	VAM600GVJU	VAM1200GVJU		
100°		IO0/	Sensible	%	60	62	68	68		
		IU 70	Latent	%	46	48	42	42		
Heating ¹	759	:0/	Sensible	%	63	66	72	72		
	/5	170	Latent	%	53	55	47	47		
	100%		Sensible	%	60.6	63	68	68		
Cooling ¹	100	IU 70	Latent	%	29	30	34	34		
Cooling	759	:0/	Sensible	%	63.9	67	72	72		
	/5	170	Latent	%	40	38	37	37		
Power Supply V/ph/Hz			n/Hz		208-230/1/60					
Airflow Rate (H/M/L)	Heat Exchange	e Mode	CFM		305/300/170	470/470/390	600/600/500	1,200/1,200/930		
All llow hate (h/lvi/L)	Bypass Mo	ode			305/300/170	470/470/390	600/600/500	1,200/1,200/930		
Weight			lb	S.	71	121	148	346		
Height			ir	١.	12-1/16	15-1/4	15-1/4	30-7/8		
Width			ir	١.	34-5/8	43-1	1/16	63-3/4		
Depth			ir	١.	31-1/2	32-3/4	47-1:	7-13/16		
Sound Pressure @ 208V (H/M/L)		dB	(A)	34.5/31.5/21.5	40/37/33	40.1/37/33.1	43/39/35		
External Static Pressure (F	H/M/L)		in. \	√g	0.64/0.26/0.16	0.73/0.39/0.33	0.76/0.34/0.32	0.56/0.24/0.16		
External Finish					Galvanized Steel Plate					
Insulation Material	Insulation Material					Self-Extinguishin	g Urethane Foam			
Connection Duct Diamete	r		ir	1.	8	10 14				
Ambient Conditions*			l l	4		5°F ~ 122°F DB 80% RH or less				

^{*}AHRI 1060 Performance characteristics certified to AHRI Standard 1060 are only applicable to the specified cooling and heating operation conditions, as specified within the performance table in this document.

'Note: Certified in accordance with the AHRI ERV Certification Program, which is based on AHRI Standard 1060. Certified units may be found in the AHRI Directory at www.ahridirectory.org. Performance characteristics certified to AHRI Standard 1060 based on the following conditions::

- » The cooling effectiveness shall be based on 95°F DB / 78°F WB for the entering supply air and 75°F DB / 63°F WB for the entering exhaust air, at a leaving supply airflow of both 100% and 75% of the rated airflow.
- » The heating effectiveness shall be based on 35°F DB / 33°F WB for the entering supply air and 70°F DB / 58°F WB for the entering exhaust air, at a leaving supply airflow of both 100% and 75% of the rated airflow.





ACCESSORIES							
Model Name	VAM300GVJU	VAM470GVJU	VAM600GVJU	VAM1200GVJU			
Navigation Remote Controller*	BRC1E73						
Madoka Remote Controller	BRC1H71W						
PCB Adaptor for Humidifier	KRP50-2						







Individual Controllers

REMOTE CONTROLLER COMPATIBILITY WITH VRV INDOOR UNITS											
	FXFQ_TA	FXZQ	FXUQ	FXDQ	FXSQ	FXMQ	FXHQ	FXAQ	FXL(N)Q	FXTQ	FXEQ
Navigation remote controller (Wired remote controller)		•	•	•	•	•	•	•	•	•	•
Madoka Remote Controller		•	•	•	•	•	•	•	•	•	•
Wireless remote controller (Installed type signal receiver unit)		•					•	•			
Wireless remote controller (Separate type signal receiver unit)				•	•	•			•		
DKN Cloud Wi-Fi Adaptor		•	•	•	•	•	•	•	•	•	•

INDIVIDUAL CONTROL CAPABILITIES						
	DKN Cloud Wi-Fi Adaptor (AZAI6WSCDKA)	Navigation Remote Controller (BRC1E73)	Daikin One+ Smart Thermostat (DTST-ONE-ADA-A)	Adaptive Touch Controller	Wireless Remote Controller (model depends on unit)	Madoka Remote Controller (BRC1H71W)
Communications	2 Wire / DIII-Net	2 Wire / DIII-Net	2 Wire / DIII-Net	2 Wire / DIII-Net	Infrared	2 Wire / DIII-Net
°F/°C Selector	•	•	•	•	°F only	•
Display		Blacklight LCD Display	Multi-touch capacitive color display	Color LCD Touchscreen		Backlight LCD Display
Room temperature display	•	•	•	•		•
Schedule and setback capabilities (with Time and Date display)	•	•	•	•		
User restriction options		•				•
On/Off, Operation mode, Set-point, Fan speed	•	•	•	•	•	•
Louver position adjustment	•	•	•	•	•	•
Reports system malfunctions	•	•	•	•	•	•
Space temperature sensor	•	•	•	•		•
Simultaneous operation with Daikin multi-zone controllers	•	•	Monitor only		•	•
Simultaneous operation with BACnet™ and LonWorks®	•	•	Monitor only		•	•
Group control capacity	Up to 16 indoor units*	Up to 16 indoor units	Up to 16 indoor units	Up to 16 indoor units	Up to 16 indoor units	Up to 16 indoor units

^{*} with future software update

BRC1E73 - Navigation Remote Controller

The Navigation Remote Controller has been enhanced to meet the configuration requirements of Daikin's VRV indoor units. The BRC1E73 provides all the great features and options the market requires. The configurable display and operation buttons will provide as much or as little control as the project requires.



Features and Benefits

- » Basic Operation
 - On/Off, operation mode, set-point
 - Up to 5 fan speeds selectable (enhanced)
 - Airflow direction (enhanced)
 - Individual louver airflow direction
 - Dual airflow
 - Auto-draft prevention (prevents air blowing directly on occupants)

- » Function
 - Configurable display Detailed, Standard, and Simple
 - Dual or single cool and heat set-points for occupied periods
 - Independent setback set-points for unoccupied periods
 - Automatic Setback by occupancy sensor
 - Automatic Off by occupancy sensor
 - Unwanted buttons/operation modes can be disabled
 - Set-point range limitation
 - Individual button prohibits/lockout
 - Auto-changeover for Heat Recovery and Heat Pump systems with dual or single set-points
 - Control Self-cleaning filter panel functions
 - Automatic adjustment for Daylight Savings Time (DST) (enhanced)
 - Built in 7, 5+2, 5+1+1, and 1 (everyday) schedule with up to 5 actions per day with independent cooling, heating and setback set-points

BRC1H71W - Madoka Remote Controller

- » Easy Commissioning
 - Settings and configuration can be copied to and from the app or controller and applied to other controllers using BLE technology
 - Selective display mode: Text, Icon, and Scale display
 - Field settings are categorized based on the application
 - Language: English, French, Spanish
 - Supports both Fahrenheit and Celsius

- » Basic Control functions
 - On/Off, operation mode, set-point
 - Up to 5 fan speeds selectable
 - Louver direction
 - Auto-draft prevention
- » Advanced functions
 - Setback logic
 - Set-point range limitation
 - Function Prohibition



*Madoka*Remote Controller

DTST-ONE-ADA-A - Daikin One+ Smart Thermostat for VRV, SkyAir, Single Zone and Multi-Zone System

- » A cloud-connected smart thermostat to control indoor temperature, humidity, and air quality.
- » Features
 - Capacitive multi-touch display with easy rotational dial and light pipe indication
 - Wi-Fi enabled smart thermostat with smartphone control, voice control and OTA update capability
 - Intelligent energy management with schedule and configurable energy and comfort functions
 - Auxiliary heater control (primary/secondary/emergency heat)



Daikin *One*+
Smart Thermostat

BACRC-T-P01/ BACRC-TH-P01/ BACRC-THO-P01/ BACRC-THOC-P01 - Adaptive Touch Controller

Coming Soon!

- » Controls *VRV* and *SkyAir* indoor units with advanced and configurable control logic
- » Features
 - Built-in sensors with advanced control logics
 - Temp/Humidity/Occ/CO $_2$
 - Auxiliary equipment control through configurable AI, AO, DI, and DO terminals
 - Capable to integrate with BMS through BACnet™ MS/TP



Adaptive Touch Controller

Individual Controllers (cont.)

AZAI6WSCDKA - DKN Cloud Wi-Fi Adaptor

- » Remote control of VRV indoor units from iOS/Android smartphone app
- » Voice control capability through Google Assistant and Amazon Alexa
- » Provides Cloud API integration option for hotel and home automation integration developers
- » Features
 - On/OffSet-pointModeFan speed
 - Error alertRoom temperatureLeveled user authorityLouver position



DKN Cloud Wi-Fi Adaptor

BRC4C82/BRC7E818/BRC7E83/BRC7E830 - Wireless Remote Controller

- » The same operation modes and settings as with wired remote controllers are possible.
- » Features
 - On/Off
 - Operation mode
 - Single set-point
 - Fan speed adjustment
 - Louver position adjustment
 - Reports system malfunctions
- » A compact signal receiver unit (separate type) to be mounted into a wall or ceiling is included.
 - The Ceiling Suspended and Wall-Mount indoor units use signal receivers that are mounted in the indoor unit.
 - * Wireless remote controller and signal receiver unit are sold as a set.



Wireless remote controller*



Signal receiver unit (separate type)*



Advanced Multi-Zone Controllers

DCM601B71 - intelligent Touch Manager (iTM)

The *intelligent Touch Manager (iTM)* is an advanced multi-zone controller that provides the most cost-effective way to control and monitor the Daikin *VRV* system.

Centralized and Advanced VRV Control

Up to 64 Indoor Unit Groups (128 actual Indoor Units) can be monitored and controlled with individual Cool and Heat Set-points, Set-point Range Limitation, Setback Set-points, and Auto changeover to meet your expectations and project requirements. Up to 512 Indoor Unit Groups (1024 actual Indoor Units) can be monitored and controlled with the addition of up to 7 optional *iTM* Plus Adaptors (DCM601A72).

Built-in Service Tool with Remote Access

- " Operation data are stored in the iTM for the last 5 days:
 - Indoor unit and outdoor unit operation data
 - BACnet™ Client objects
 - WAGO® I/O system data
- » Operation data can be exported through a USB drive or through the iTM web browser remotely
- » BMS can monitor the BACnet objects of indoor unit and outdoor unit operation data with the BACnet Server Gateway Option activated

Ancillary Equipment Control

Integrates and/or interlocks sensors, switches, dampers, fans, pumps, and lighting with Daikin Indoor Units.

Web Access and Alert E-mail

Allows daily remote monitoring and control with the Web/ E-mail function that can be accessed via the facility's Local Area Network or your Internet connection. Sends Error E-mail to mobile devices with the Web/E-mail function.

Tenant Billing

Determines energy consumption of shared condensing units based upon tenant (Indoor Unit) demand using the PPD Software option (DCM002A71).

Features

- » 10.4" LCD touch screen, USB drive
- » Advanced, scalable and cost-effective management system
 - Up to 650 points (max 512 indoor unit groups (1024 indoor units)
 - Floor plan layout view

Functions

- » Dual set-points or Single set-point in occupied or Setback in unoccupied
- » Set-point Range Limitation
- » Scheduling (7 day, Weekday-Weekend, Weekday-Saturday-Sunday, Everyday)



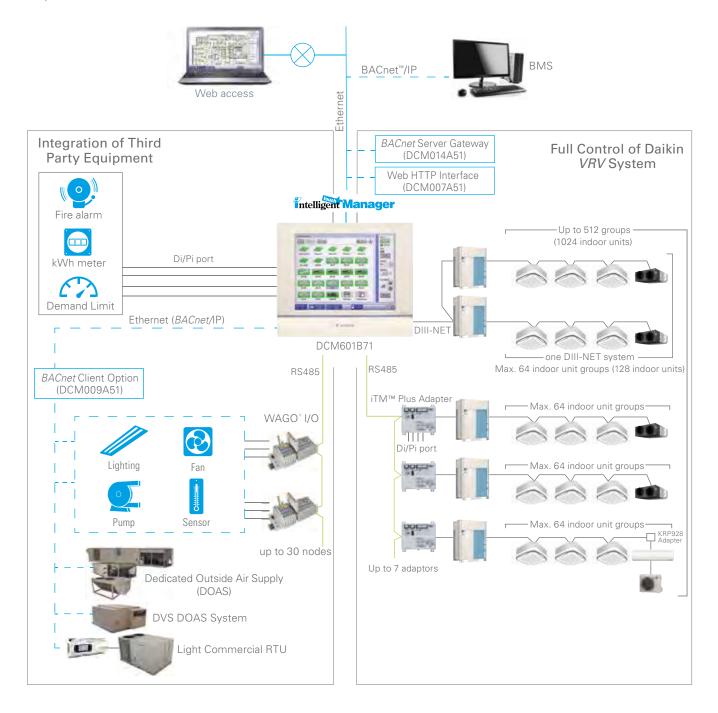


- » Scheduling (7 day, Weekday-Weekend, Weekday-Saturday-Sunday, Everyday)
- » Optimum Start and Timed Override
- » Advanced Auto changeover
 - Applicable to both VRV Heat Pump and Heat Recovery systems
 - Fixed, Individual, Average and Vote methods
- » Demand Response
 - Interlock the digital input signals to provide automatic demand control functions
 - Multiple demand control functions: Indoor unit set-point shift control, Indoor unit forced thermo-off, Indoor unit on/ off control and Outdoor unit's capacity demand limit control

» WAGO I/O

- Monitor and control 3rd party equipment with DI, DO, AI and AO signals
- Up to 512 management points
- Interlock function with indoor units and ancillary equipment
- » Power Proportional Distribution Option (DCM002A71)
 - Calculates apportionment of outdoor unit's total power consumption to individual units on the system
- " iTM BACnet Client Option (DCM009A51)
 - Enabling the BACnet Client option allows the iTM to use the BACnet/IP protocol
 - Allows for full monitoring and control of 3rd party BACnet capable equipment
 - Up to 512 BACnet management points
- " iTM BACnet Server Gateway Option (DCM014A51)
 - Enable BMS to control indoor units and/or monitor outdoor unit operation via BACnet/IP (up to a total of 128 BACnet device IDs and 4000 BACnet objects)
 - Virtual router function embedded that enables individual and configurable *BACnet* device ID for each indoor unit group address and each outdoor unit.
- » Web (HTTP) Interface Option (DCM007A51)
 - The iTM Web IF (HTTP) software provides a building automation system or a home automation system the ability to monitor and control the VRV indoor units over the HTTP protocol

iTM System Overview



External Equipment Control

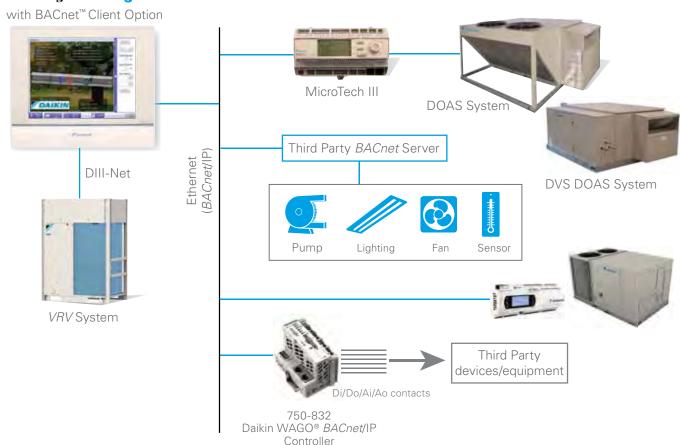
DCM009A51 - iTM BACnet™ Client Option

The *intelligent Touch Manager (iTM)* offers an advanced and cost-effective solution for Building Management Systems (BMS) applications. The *iTM BACnet* Client Option (DCM009A51) provides more flexibility to enhance the *iTM*'s function as a mini BMS. With this option, the *iTM* is able to manage DOAS systems and other third party equipment through the *BACnet*/IP protocol. By registering equipment connected to a *BACnet* server as management points in the *iTM*, you can now monitor and control the equipment via the *iTM*.

Features

- » Cost- effective BMS solution
- » Direct connection on *iTM* using the BACnet/IP Protocol
- » Integrated control on Daikin VRV system and Daikin Applied System
- » Monitors and controls third party equipment
- » Easy commissioning with pre-engineering Preset Tool
- » Easy monitoring with preconfigured GUI

Intelligent Manager



Object Types

- » Analog Input, Analog Output, Analog Value
- » Binary Input, Binary Output, Binary Value
- » Multi-State Input, Multi-State Output, Multi-State Value

Applications

- » Simple I/O: Sensor, Pump, Light, Fan
- » Multi-State Objects: AHU, Alarm, Elevator
- » The *iTM* can integrate with the WAGO® *BACnet*/IP Controller (750-832) using the *BACnet* Client Server Option

External Equipment Control (cont.)

750-832 - Daikin WAGO® BACnet™/IP Controller

The Daikin WAGO BACnet/IP Controller (750-832) is a programmable controller that connects the WAGO I/O system to the BACnet protocol. This controller provides the three following functionalities:

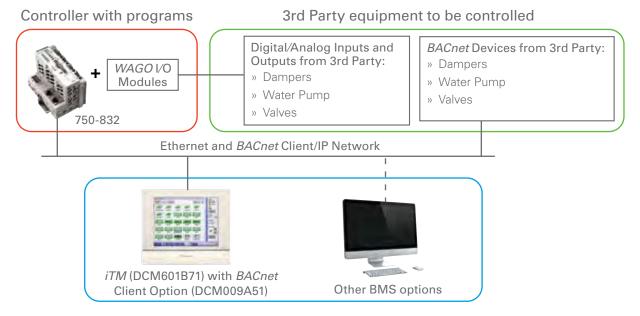
» Native server: BACnet objects are generated automatically for the DI, DO, AI, AO modules that are connected to the controller.



750-832 Daikin *WAGO BACnet*/IP Controller

- » Application server: Other supported BACnet objects can be created via programming and made available to a BACnet network.
- » Application client: Using the client functionality, BACnet objects and the properties of the external equipment can be accessed.

Daikin's *VRV* Marketing Controls Group will provide custom programming (programming) for applications where external equipment control is needed.



Monitoring and Management Options



Interface Solutions

DKN Plus Interface

The DKN Plus Interface (AZAI6WSPDKC) enables the energy-efficient control of Daikin air conditioners by a third-party thermostat or an automation system. With this interface, third-party devices or systems can control the *VRV, SkyAir*, and Daikin Single/Multi-Zone indoor units through Cloud API, Modbus®, BACnet™ MS/TP, or thermostat relay contacts. This interface can be commissioned with ease through the DKN Cloud North America (NA) app via Bluetooth® Low Energy (BLE).

Features

- » Versatile interface adaptor that can integrate with a third-party thermostat/BMS through multiple approaches:
 - Cloud API
 - Modbus
 - BACnet MS/TP
 - Backup thermostat G/Y/W (Fan/Cool/Heat) relay control through thermostat wire:
 - Automatically disables thermostat relay logic when cloud API connection detected
 - Advanced control logic to maximize indoor unit efficiency
- » Easy commissioning with the BLE configuration app (DKN Cloud NA app)





- » Indoor unit control and monitoring points*
 - On/Off
 - Set-point
 - Room temperature
 - Mode (Auto, Cool, Heat, Fan, Dry)
 - Fan speed
 - Louver position
 - Error code
 - Interlock control with indoor unit On/Off
- » Auxiliary Heater Control
 - Auxiliary heater controlled as a secondary heat source

* future software update

Integration with Building Management System (BMS) or Home Automation System (HAS)

» Integration through Modbus or BACnet MS/TP

DIII-Net

Up to 16 Indoor Units*

Integration through Modbus, or BACnet MS/TP

BMS/HAS

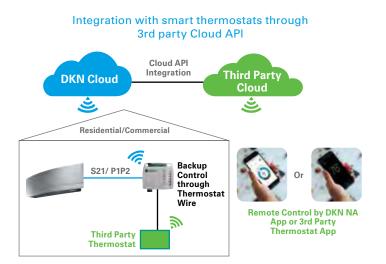
BACnet MS/TP Devices

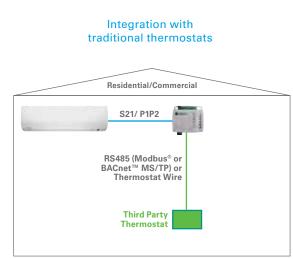
^{*}Availability depends on indoor unit model

System Diagram

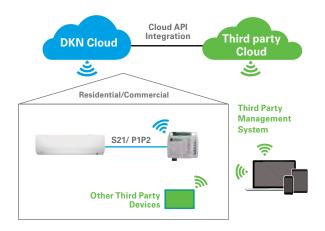
Integration with 3rd party thermostat

» The adaptor provides 4 different approaches for a 3rd party thermostat to control the Daikin indoor units





» Integration through Cloud API







 $\it Modbus$ is a registered trademark of Schneider Electric USA, Inc.

BACnet is a trademark of ASHRAE.

The Bluetooth® word mark and logos are registered trademarks owned by Bluetooth SIG, Inc., and any use of such marks are under license.

Interface Solutions (cont.)

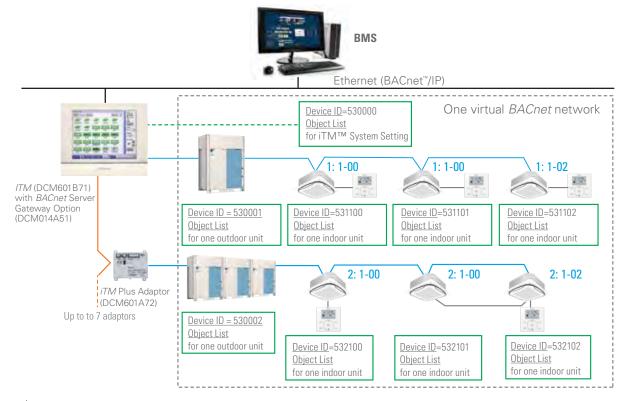
DCM014A51 - *iTM* BACnet[™] Server Gateway Option

The *intelligent Touch Manager (iTM)* is capable of serving as a *BACnet* interface for Building Management System (BMS) integration. With the *iTM BACnet* Server Gateway Option (DCM014A51), the *iTM* provides BMS integrators with the ability to monitor and/or control the *VRV* indoor and outdoor units, eliminating the need for an additional hardware interface. Moreover, with the latest software update to the *iTM* 2+ (v2.06), the *iTM* is able to serve as a service tool to access indoor and outdoor unit operation data. With the *iTM BACnet* Server Gateway Option, the operation data points for both the IDU (indoor unit) and ODU (outdoor unit) are also available to the BMS through *BACnet*.

Features

- » Additional service data points are now available*:
 - 6 new IDU service data points
 - 9 new common ODU service data points and 22 new service data points for each ODU module
- » Direct connection on iTM using the BACnet/IP Protocol
- » Supports Change of Value (COV) notifications to the BMS

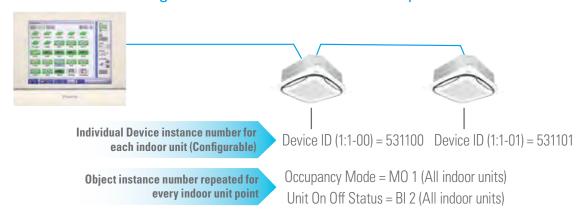
- » Configurable as a BACnet foreign device if a BBMD exist on a different subnet within a BACnet network
- » BACnet virtual router function implemented:
 - Individual BACnet device ID assigned to each indoor unit group address and each outdoor unit
 - Indoor unit group names created in the iTM are visible on the BMS
- » Easy commissioning using CSV file
 - Available objects can be configured for each indoor unit
- » Independent heating and cooling set-points for occupied and unoccupied periods
- » Individual min/max Set-point Range Limitation for heat and cool modes
- » The iTM's auto changeover, set-point range limitation, setback, dual set-point logic and schedule can be accessed by the BMS
- » Up to 128 Device IDs (including both indoor units and outdoor units) and up to 4000 BACnet objects can be monitored and controlled by BMS.
 - When the IDU/ODU operation data is enabled a total of 128 devices and 4000 *BACnet* points are available
- » Up to 7 iTM Plus Adaptors can be connected to an iTM for a total of 8 DIII-Net ports



Powerful Service Tool with Indoor and Outdoor Unit Operation Data Points



Enhanced BMS Integration Solution for Indoor Unit Operation



Advanced iTM B∆Cnet[™] Server Gateway Points

	E	Enable/disable <i>iTM</i> schedule operation	Schedule	
	/ iTM System Settings	Enable/disable <i>iTM</i> auto changeover operation —	Auto Changeover	
	W S	Timed override minutes —	Timer Extension Minutes	
	E	System forced off	Emergency Stop	
		Occupancy mode (occ, unocc, standby)	On/Off	gic
	<u> </u>	Occupied cooling and heating set-point	Occupied Dual Set-point	2
	Monitoring	Unoccupied cooling and heating set-point	Setback Set-points	iTM Control Lo
	. iii	Maximum and minimum cooling set-point	Set-point Range Limitation	Co
	ž	Maximum and minimum heating set-point	·	M
	and	Minimum cooling and heating set-point differential	Min. Cool/Heat SP Differential	
· Charles	<u>.</u> <u>5</u>	Cooling and heating set-point tracking mode	Set-point Tracking Mode	
BMS	rat	Remote control prohibit	Remote Controller Prohibit	
DIVIO	Operation	Timed override operation —	Timer Extension	
	Unit	Current unit operation (off, normal, override, setback)	And more basic functions	
	J.	Forced indoor unit thermo-off		
	Indoor	Indoor unit changeover option availability		
-	- =	Indoor fan status	Advanced Indoor Unit Operation	
		and more basic operation and monitoring points		



Interface Solutions (cont.)

DCM007A51 - ITM Web (HTTP) Interface Option

- » Building or Home Automation Interface based on HTTP protocol
- » Interface between the DIII-Net and the HTTP automation work station.
- » Monitor and Control up to 512 Indoor units groups

DMS502B71 - Interface for use in BACnet™

- » BACnet: Building Automation and Control Networks
 - Standard open protocol based on ANSI/ASHREA Standard 135
- » Monitor/Control indoor unit's points
- » Monitor/Control up to 256 indoor units groups (512 indoor units)
- » Manage up to 4 DIII-Net systems
 - Option Board (DAM411B51) required

BACnet, LonWorks and Modbus® Interface overview



DMS504C71 Interface for use in LonWorks®

- » BMS interface based on LonTalk
- » Interface between Daikin DIII-Net and BMS LonTalk work station
 - Manages up to 64 indoor unit groups (128 indoor units) with network variables for each group
 - Manages 1 DIII-Net system
- » Lon Interface communicates over twisted pair wire
- » External Interface File (XIF) documents device information available at www.daikinac.com

Daikin's *BACnet, LonWorks* and *Modbus* interface units provides control for all *VRV* systems.

DTA116A51 - DIII-Net Modbus Adaptor

- » BMS interface based on Modbus (RS485)
- » Gateway between Daikin DIII-Net and BMS Modbus workstation
 - Manages up to 16 *VRV* indoor units connected to up to 2 outdoor units
- » Modbus interface communicates via Modbus RTU

DTA118A71 -DIII-NET/BACnet MSTP Communication Adaptor

- » The DIII-Net/BACnet MS/TP Communication Adaptor enables the connection of VRV systems to a compatible Building Management System (BMS).
- » The adaptor operates as a BACnet router/gateway for the VRV system.
- » With this adaptor, a third-party BMS can monitor the VRV indoor units and outdoor units, as well as control the VRV indoor units through the BACnet MS/TP protocol.
- » The adaptor can be mounted to the VRV outdoor or indoor unit.

HERO Cloud Service and HERO Simple Edge

The Daikin *HERO* Simple Edge provides a connection of a Daikin *VRV** system to the *HERO* Cloud Services network for remote monitoring. The *HERO* Simple Edge is mounted onto the outdoor unit, and the built-in SIM card provides wireless connectivity.

Daikin HERO Cloud Services is a remote monitoring service for Daikin VRV* systems. When integrated, data visualization of connected indoor and outdoor unit data and animated piping diagrams displaying operation status is provided. Daikin HERO Cloud Services also includes failure prediction for the compressors and sensors and refrigerant leak detection in the VRV system. In addition, HERO Cloud Services can help optimize the equipment operation based on outdoor ambient temperatures.

Elevate control through remote monitoring:

- » Time and cost-saving opportunities Helps reduce unnecessary truck rolls and expand awareness of potential system issues.
- An owner-oriented design with a customizable dashboard – Provides a quick overview of all connected sites and VRV systems.

HERO Cloud Services is based upon a recurring licensing fee to access site information. Licenses can be purchased in 1-year, 3-year, or 5-year increments, with no additional cost for the first-year access after the device, is activated.

*Compatible with select Daikin *VRV* models. Please visit daikinac.com to learn more.



HERO Cloud Service and HERO Simple Edge (cont.)

Features and Benefits:

- » Mounts to the outdoor unit using powerful Neodymium magnets.
- » Powered by the outdoor unit and does not require separate power or panel build.
- » The built-in cellular connectivity¹ provides a simple connection to the cloud without burdening the building network and without the addition of expensive network gateways.
- » Connects directly to the Daikin VRV* outdoor unit system without needing additional adaptors or centralized controllers.
- » Simple device commissioning using a QR code.

System Capacity:

- » A maximum of the one (1) Daikin VRV* outdoor unit system and its connected indoor units (up to 64) can be connected to the Simple Edge device.
- » Multiple Simple Edge devices can be connected on a site.
- » A single user account can monitor multiple sites.



- ¹ HERO Simple Edge uses cellphone communication. HERO Simple Edge cannot establish communication outside the service area, and it is possible, communication cannot be established even if installed within the service area but where cellphone signals are hard to reach, such as underground or on a high-rise building, etc.
- *Compatible with select Daikin *VRV* models. Please visit daikinac.com to learn more.



VRV Monitoring Services

D-NET Air Conditioning Network Service System

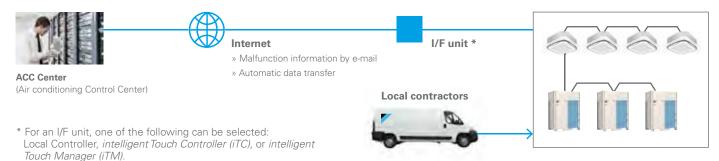
Save energy. Protect your equipment investment. Maintain comfort levels.



D-NET connects your equipment to our monitoring center over the web. We continually monitor more than 80 data points in your equipment*, so we know exactly howyour systems are performing. We also monitor outside conditions

from more than 400 locations across the United States and Canada, so we know what kind of weather you're up against. Putting this information together, we know if your systems can be optimized remotely to reduce your energy consumption.

D-NET Air Conditioning Network Service System overview

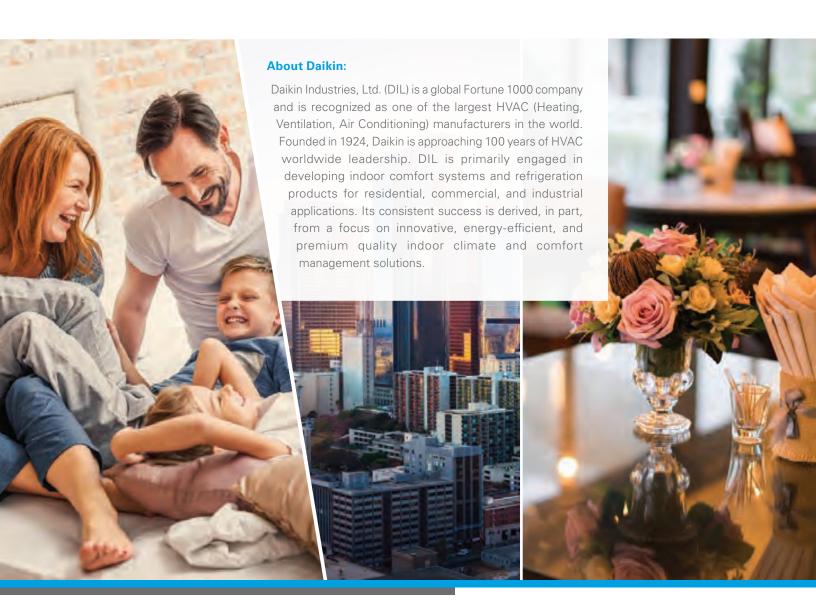






Notes







Proper sizing and installation of equipment is critical to achieve optimal performance. Split system air conditioners and heat pumps must be matched with appropriate coil components to meet **ENERGY STAR*** criteria. Ask your contractor for details or visit www.energystar.gov.

Additional Information

Before purchasing this appliance, read important information about its estimated annual energy consumption, yearly operating cost, or energy efficiency rating that is available from your retailer.

