

AVPTC



MULTI-POSITION, VARIABLE-SPEED, ECM-BASED AIR HANDLER WITH INTERNAL TXV COMFORTBRIDGE™ COMPATIBLE 1½ TO 5 TONS

Contents

Air Handler Nomenclature	. 2
Heater Kit Nomenclature	. 2
Product Specifications	. 3
Dimensions	. 4
Airflow Data	. 5
Heat Kit Data	. 7
Wiring Diagram	16
Accessories	18





Product Features

- Internal factory-installed thermal expansion valves for cooling and heat pump applications
- Variable-speed ECM blower motor
- Integrated communicating ComfortBridge[™] Technology
- Commissioning and diagnostics via on board Bluetooth with the CoolCloud phone and tablet application
- Auto configuration of the airflow and tonnage in communicating mode
- Provides constant CFM over a wide range of static pressure conditions independent of duct system
- CFM indicator
- Fault recall of six most recent faults
- Provides adjustable low CFM for efficient fan-only operation
- Improved humidity and comfort control
- Built-in compatibility with multi-stage heat pump and cooling applications
- All-aluminum evaporator coil
- · AHRI certified; ETL listed

- Rigid SmartFrame™ cabinet
- Cabinet air leakage less than 2.0% at 1.0 inch ${\rm H}_2{\rm O}$ when tested in accordance with ASHRAE standard 193
- Cabinet air leakage less than 1.4% at 0.5 inch H_2O when tested in accordance with ASHRAE standard 193
- Horizontal or vertical configuration capabilities
- 21" depth for easier attic access
- DecaBDE-free thermoplastic drain pan with secondary drain connections
- Screw-less sides and back helps to reduce condensation when installed in humid locations
- Foil-faced insulation covers the internal casing to reduce cabinet condensation
- Galvanized, leather grain-embossed finish
- Glue-less cabinet insulation retention
- Tool-less filter access
- Field Installed 3 kW 25 kW electric heater kits available





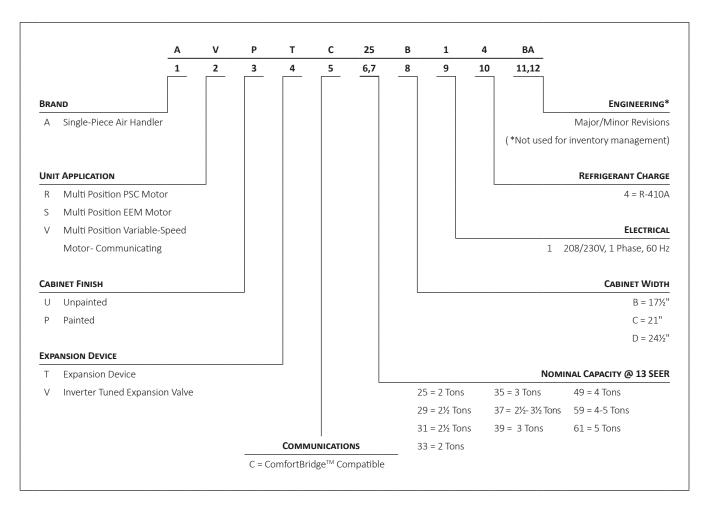


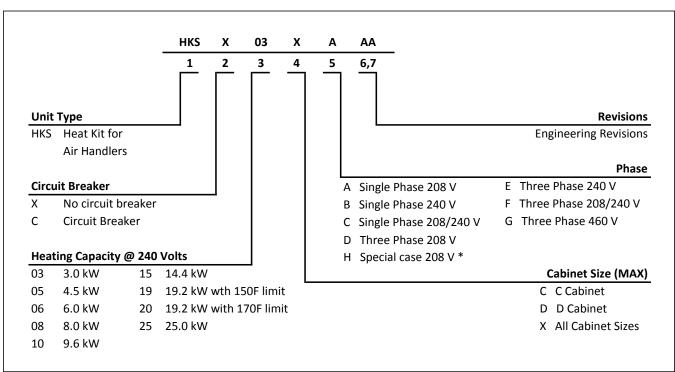


COMPANY WITH QUALITY SYSTEM CERTIFIED BY DNV G

COMPANY WITH ENVIRONMENTAL SYST CERTIFIED BY DNV G = ISO 14001 =







*Refer S&R Plate

	AVPTC 25B14B*	AVPTC 29B14B*	AVPTC 31C14B*	AVPTC 33C14B*	AVPTC 35B14B*	AVPTC 37B14B*	AVPTC 37C14B*	AVPTC 37D14B*
Nominal Ratings								
Cooling (BTU/h)	24,000	30,000	30,000	24,000	28,000	36,000	36,000	36,000
CFM (High range)	1085/650	1085/610	1315/870	1090/685	1020/685	1085/610	1315/870	1375/865
BLOWER								
Diameter	9½"	9½"	10%"	10%"	9½"	9½"	10%"	10%"
Width	6"	6"	8"	8"	6"	6"	8"	10%"
Coil Drain Connection FPT	3/4"	3/4"	3/4"	3/4"	3/4"	3/4"	3/4"	3/4"
SERVICE VALVE								
Liquid	3/8"	3/8"	3/8"	3/8"	3/8"	3/8"	3/8"	3/8"
Suction	3/4"	7 ₈ "	7 ₈ "	7 %"	3/4"	7 ₈ "	7∕8"	½"
ELECTRICAL DATA								
Voltage	208/240	208/240	208/240	208/240	208/240	208/240	208/240	208/240
Min Circuit Ampacity	4.9/4.9	6.5/6.5	6.5/6.5	4.9/4.9	4.9/4.9	6.5/6.5	6.5/6.5	6.5/6.5
Max. Overcurrent Device (amps)	15/15	15/15	15/15	15/15	15/15	15/15	15/15	15/15
Minimum VAC	197	197	197	197	197	197	197	197
Maximum VAC	253	253	253	253	253	253	253	253
BLOWER MOTOR								
FLA	3.9	5.2	5.2	3.9	3.9	5.2	5.2	5.2
HP	1/2	3/4	3/4	1/2	1/2	3/4	3/4	3/4
SHIP WEIGHT (LBS)	116	129	144	118	116	129	144	155

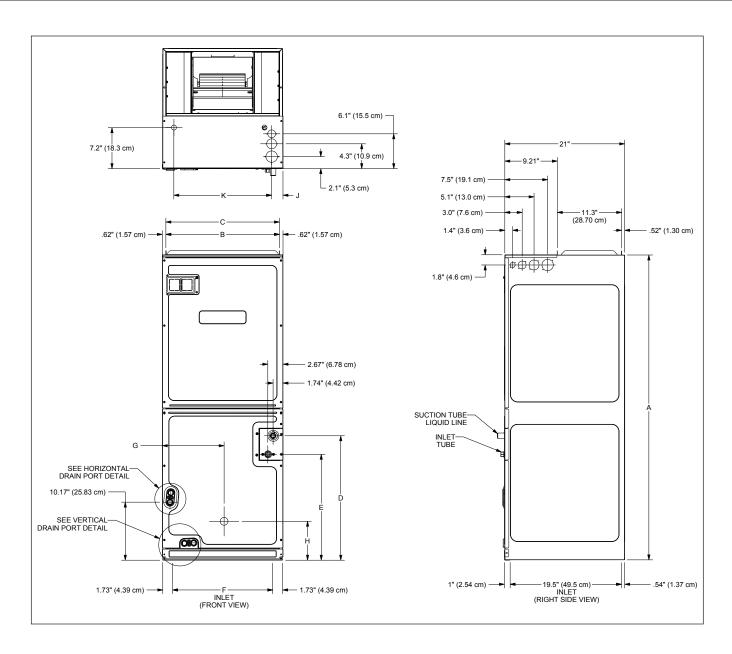
Note: Minimum Circuit Ampacity (MCA) and Maximum Overcurrent Protection (MOP) for blower without supplemental heat installed. Refer to unit nameplate and/or Heat Kit Data for specification with approved accessory heaters installed

	AVPTC 39C14B*	AVPTC 49C14B*	AVPTC 49D14B*	AVPTC 59C14B*	AVPTC 59D14B*	AVPTC 61D14B*
NOMINAL RATINGS						
Cooling (BTU/h)	36,000	48,000	42,000	48,000	48,000	60,000
CFM (High range)	1315/965	1420/1040	1530/1195	1595/875	1990/1445	2025/1630
BLOWER						
Diameter	10%"	10%"	10%"	10%"	1115/16"	1115/16"
Width	8"	8"	10%"	8"	10%"	10%"
Coil Drain Connection FPT	3/4"	3/4"	3/4"	3/4"	3/4"	3/4"
SERVICE VALVE						
Liquid	3/8"	3/8"	3/8"	3/8"	3/8"	3/8"
Suction	7/8"	7 ₈ "				
ELECTRICAL DATA						
Voltage	208/240	208/240	208/240	208/240	208/240	208/240
Min Circuit Ampacity	6.5/6.5	6.5/6.5	6.5/6.5	8.6/8.6	8.6/8.6	8.6/8.6
Max. Overcurrent Device (amps)	15/15	15/15	15/15	15/15	15/15	15/15
Minimum VAC	197	197	197	197	197	197
Maximum VAC	253	253	253	253	253	253
BLOWER MOTOR						
FLA	5.2	5.2	5.2	6.9	6.9	6.9
НР	3/4	3/4	3/4	1	1	1
SHIP WEIGHT (LBS)	118	125	167	144	155	167

Note: Minimum Circuit Ampacity (MCA) and Maximum Overcurrent Protec-

tion (MOP) for blower without supplemental heat installed.

Refer to unit nameplate and/or Heat Kit Data for specification with approved accessory heaters installed



MODEL	Α	В	С	D	E	F	G	н
AVPTC25B14*	45	16%	17½	15¼	12	14%	9%	12%
AVPTC29B14*	537/16	16¾	17½	2311/16	20½	141/6	91%	75%
AVPTC31C14*	53½	19%	21	2113/16	18%	1711/16	1013/16	6 ¹³ / ₁₆
AVPTC33C14*	49	19%	21	179/16	14¾	1711/16	109/16	12½
AVPTC35B14*	45	16¾	17½	15¼	12	14%	91/8	12%
AVPTC37B14*	53½	16¾	17½	2311/16	20½	14%	91/8	75%
AVPTC37C14*	53½	19%	21	2113/16	18%	1711/16	1013/16	6 ¹³ / ₁₆
AVPTC37D14*	53½	235/16	24½	21½	185/16	213/16	12%	6%
AVPTC39C14*	49	19%	21	179/16	14¾	1711/16	109/16	12½
AVPTC49C14*	49	19%	21	179/16	14¾	1711/16	109/16	12½
AVPTC49D14*	58	235/16	24½	26%	22%	213/16	12%	25%
AVPTC59C14*	537/16	19%	21	2113/16	18%	1711/16	1013/16	6 ¹³ / ₁₆
AVPTC59D14*	53½	235/16	24½	21½	185/16	213/16	12%	6%
AVPTC61D14*	58	235/16	24½	261/8	22%	213/16	12%	251/8

Moss		n Tan	0.1	0.3	0.3	0.4	0.5	0.6	0.7	0.0	0.0
MODEL		D TAP	0.1	0.2	0.3	0.4	0.5	0.6	0.7	0.8	0.9
	A	Low	460	445	445	425	410	400	400	400	395
	В	Low	620	610	600	605	600	590	585	575	565
AVPTC25B14B*	С	Low	700	695	690	690	690	690	675	665	660
25B1	D	Low	750	750	745	745	740	730	720	710	700
PTC	А	High	670	660	650	650	655	645	640	635	625
₹	В	High	870	865	855	850	840	840	840	830	835
	С	High	1000	990	980	975	965	965	955	955	945
	D	High	1105	1095	1085	1075	1065	1055	1050	1040	1030
	А	Low	390	385	375	360	350	335	325	315	305
	В	Low	545	540	545	540	540	540	535	530	525
* # # # # #	С	Low	610	620	630	635	630	625	620	625	625
981 ²	D	Low	720	735	740	740	735	730	725	715	705
AVPTC29B14B* AVPTC37B14B*	А	High	615	620	610	605	610	615	615	620	625
AVP	В	High	790	795	795	795	795	790	800	795	785
	С	High	925	930	930	925	925	920	915	910	905
	D	High	1085	1085	1085	1080	1080	1075	1070	1065	1060
	А	Low	610	600	590	590	600	605	610	610	610
	В	Low	710	710	705	705	695	690	685	675	665
* *	С	Low	845	845	845	825	815	810	800	805	795
AVPTC31C14B* AVPTC37C14B*	D	Low	915	910	910	900	850	840	830	820	825
C31	A	High	885	880	880	860	850	840	830	820	830
WPT	В	High	1055	1055	1055	1040	1030	1015	1005	995	985
	C	High	1275	1270	1265	1260	1250	1240	1230	1215	1205
	D	High	1365	1360	1360	1330	1300	1290	1280	1270	1255
	A	Low	500	480	460	445	430	415	400	380	365
	В	Low	580	565	545	535	525	515	505	495	485
*	C	Low	710	700	685	675	670	665	655	645	640
C14E	D	Low	725	750	755	760	755	745	735	725	715
AVPTC33C14B*	A		710	700	685	685	685	680	670	660	645
VPT		High								760	
∢	В	High	765 950	780 960	785 970	785 970	785 970	775 960	770 955		745 935
	С	High								945	
-	D	High	1090	1090	1090	1095	1090	1085	1080	1075	1065
	A	Low	395	390	395	390	385	380	380	380	380
*	В	Low	580	580	590	580	575	580	575	575	575
14B	C	Low	670	670	680	690	680	670	660	660	665
AVPTC35B14B*	D	Low	715	705	710	720	715	705	690	685	680
/PTC	A	High	645	630	645	645	635	630	630	635	635
- ₹	В	High	900	875	870	870	870	870	865	855	845
	С	High	1030	1015	1005	995	990	985	990	990	980
	D	High	1075	1060	1045	1035	1030	1025	1020	1020	1015
	А	Low	605	605	605	575	560	545	525	510	500
	В	Low	730	725	725	700	700	695	680	660	645
.4B*	С	Low	820	820	820	800	760	750	740	720	700
AVPTC37D14B*	D	Low	870	885	940	885	875	865	850	835	835
)TC3	А	High	910	905	900	870	870	860	855	845	845
₩	В	High	1085	1080	1080	1060	1060	1055	1045	1035	1020
	С	High	1230	1225	1225	1205	1205	1200	1190	1185	1180
	D	High	1405	1405	1405	1370	1365	1355	1345	1335	1330
			ormally closed				1				

Note: When applying a humidistat (normally closed), refer to the installation and operating instructions. The humidistat can adjust the cooling airflow to 85%.

Model	Spec	D TAP	0.1	0.2	0.3	0.4	0.5	0.6	0.7	0.8	0.9
IVIODEL					<u> </u>						
	A	Low	715	695	680	685	685	680	675	665	650
*	В	Low	755	770	780	780	780	780	770	765	755
AVPTC39C14B*	C	Low	780	790	795	805	800	800	795	805	795
39C	D	Low	875	885	890	890	890	890	885	880	875
PTC	A	High	960	960	965	970	965	965	960	955	950
	В	High	1120	1115	1115	1115	1120	1115	1115	1110	1105
	С	High	1180	1180	1175	1175	1175	1175	1170	1165	1160
	D	High	1325	1320	1315	1315	1310	1310	1310	1305	1300
	А	Low	705	710	725	735	740	740	740	735	730
	В	Low	730	745	760	770	775	775	775	770	765
4B*	С	Low	850	865	870	875	880	880	875	870	865
.9C1	D	Low	950	955	960	965	965	965	965	960	955
AVPTC49C14B*	А	High	1030	1040	1040	1045	1045	1045	1045	1040	1035
₹	В	High	1090	1095	1095	1095	1095	1095	1095	1090	1085
	С	High	1290	1290	1280	1285	1280	1280	1275	1275	1270
	D	High	1425	1425	1420	1420	1415	1410	1410	1405	1400
	А	Low	795	815	820	820	810	800	785	785	770
	В	Low	870	890	895	895	890	875	865	850	850
*8	С	Low	985	990	995	995	990	980	970	955	940
AVPTC49D14B*	D	Low	1040	1055	1055	1055	1045	1035	1025	1020	1005
1024	А	High	1195	1195	1195	1200	1195	1185	1175	1165	1155
AVP	В	High	1325	1320	1320	1315	1315	1305	1295	1285	1275
	С	High	1460	1460	1455	1455	1455	1450	1440	1430	1420
	D	High	1520	1530	1530	1530	1530	1525	1515	1510	1495
	А	Low	635	620	610	600	600	600	600	600	600
	В	Low	790	805	810	810	805	805	795	810	800
*	С	Low	930	940	940	935	930	925	920	915	905
C14	D	Low	1065	1065	1070	1065	1060	1050	1045	1035	1030
AVPTC59C14B*	A	High	870	880	875	875	870	865	860	860	845
₩PPI	В	High	1230	1230	1225	1220	1210	1205	1200	1190	1180
	С	High	1420	1410	1410	1405	1395	1385	1380	1380	1370
	D	High	1615	1600	1595	1595	1585	1580	1570	1565	1555
	A	Low	1030	1035	1040	1040	1030	1025	1015	995	970
	В	Low	1260	1260	1260	1260	1260	1250	1245	1235	1225
*	С	Low	1330	1335	1330	1330	1325	1320	1315	1305	1225
AVPTC59D14B*	D	Low	1395	1395	1395	1390	1390	1385	1375	1365	1355
1650											
VPT(A B	High	1450 1795	1445 1790	1445 1790	1435 1785	1430 1775	1425 1765	1420 1760	1410 1750	1395 1745
⋖		High									
	С	High	1890	1890	1890	1880	1870	1865	1855	1850	1840
-	D	High	1995	1995	1990	1985	1985	1975	1965	1955	1945
	A	Low	1080	1085	1080	1085	1080	1075	1070	1065	1055
*	В	Low	1200	1200	1210	1210	1210	1210	1205	1205	1200
14B°	C	Low	1290	1290	1280	1275	1280	1280	1270	1265	1265
AVPTC61D14B*	D	Low	1360	1355	1350	1355	1350	1345	1340	1340	1330
PTC.	A	High	1630	1630	1630	1625	1620	1615	1610	1600	1590
	В	High	1820	1820	1820	1815	1805	1795	1785	1780	1770
	С	High	1935	1930	1925	1920	1905	1900	1890	1875	1865
	D	High	2035	2030	2025	2020	2005	1995	1985	1960	1955

Note: When applying a humidistat (normally closed), refer to the installation and operating instructions. The humidistat can adjust the cooling airflow to 85%.

			CIRCUIT 1			CIRCUIT 2		SINGLE-POINT KIT		
HEATER KIT MODEL		HEATER AMPS	MCA ¹	MOP ²	HEATER AMPS	MCA ¹	MOP ²	MCA ¹	MOP ²	
AVPTC25B14B*		0/0	4.9/4.9	15/15						
HKSX03XC- 208 V		10.8	18.4	20						
HKSX05XC- 208 V		17.3	27	30						
HKSX06XC- 208 V	No Breaker	21.7	32	35						
HKSX08XC- 208 V		28.9	41	45						
HKSX10XC- 208 V		34.7	48	50						
HKSC05XC- 208 V		17.3	27	30						
HKSC08XC- 208 V	Proaker	28.9	41	45						
HKSC10XC- 208 V	Breaker	34.7	48	50						
HKSC15XA- 208 V		34.7	48	50	17.3	21.7	25	69.9	70	
HKSX03XC- 240 V		12.5	21	25						
HKSX05XC- 240 V		20	29.9	30						
HKSX06XC- 240 V	No Breaker	25	36.1	40						
HKSX08XC- 240 V		33.3	46.5	50						
HKSX10XC- 240 V		40	54.9	60						
HKSC05XC- 240 V		20	29.9	30						
HKSC08XC- 240 V	Breaker	33.3	46.5	50						
HKSC10XC- 240 V		40	54.9	60						
HKSC15XB- 240 V	-	40	54.9	60	20	25	25	79.9	80	
AVPTC29B14B*		0/0	6.5/6.5	15/15						
HKSX03XC- 208 V		10.8	20	20						
HKSX05XC- 208 V	1	17.3	28.2	30						
HKSX06XC- 208 V	No Breaker	21.7	33.6	35						
HKSX08XC- 208 V		28.9	42.6	45						
HKSX10XC- 208 V		34.7	49.8	50						
HKSC05XC- 208 V		17.3	28.2	30						
HKSC08XC- 208 V	Breaker	28.9	42.6	45						
HKSC10XC- 208 V		34.7 34.7	49.8 49.8	50 50	17.2	21.7	25	71.5	80	
HKSC15XA- 208 V HKSX03XC- 240 V		12.5	22.1	25	17.3	21.7		71.5		
HKSX05XC- 240 V		20	32	35						
HKSX06XC- 240 V	No Breaker	25	38	40						
HKSX08XC- 240 V	TVO BI CARCI	33.3	48	50						
HKSX10XC- 240 V		40	57	60						
HKSC05XC- 240 V		20	32	35						
HKSC08XC- 240 V		33.3	48	50						
HKSC10XC- 240 V	Breaker	40	57	60						
HKSC15XB- 240 V		40	57	60	20	25	25	81.5	90	
AVPTC31C14B*		0/0	6.5/6.5	15/15						
HKSX03XC- 208 V		10.8	20	20						
HKSX05XC- 208 V		17.3	28.2	30						
HKSX06XC- 208 V	No Breaker	21.7	33.6	35						
HKSX08XC- 208 V	INO DICANCI	28.9	42.6	45						
HKSX10XC- 208 V		34.7	49.8	50						

			CIRCUIT 1			CIRCUIT 2		SINGLE-F	OINT KIT
HEATER KIT MODEL		HEATER AMPS	MCA ¹	MOP ²	HEATER AMPS	MCA ¹	MOP ²	MCA ¹	MOP ²
HKSC05XC- 208 V		17.3	28.2	30					
HKSC08XC- 208 V		28.9	42.6	45					
HKSC10XC- 208 V		34.7	49.8	50					
HKSC15XA- 208 V	Breaker	34.7	49.8	50	17.3	21.7	25	71.5	80
HKSC19CA- 208 V		34.7	49.8	50	34.7	43.3	45	93.2	100
HKSC15XF- 208 V ^		0	6.5	15	30	37.5	40		
HKSX03XC- 240 V		12.5	22.1	25					
HKSX05XC- 240 V		20	32	35					
HKSX06XC- 240 V	No Breaker	25	38	40					
HKSX08XC- 240 V		33.3	48	50					
HKSX10XC- 240 V		40	57	60					
HKSC05XC- 240 V		20	32	35					
HKSC08XC- 240 V		33.3	48	50					
HKSC10XC- 240 V		40	57	60					
HKSC15XB- 240 V	Breaker	40	56.5	60	20	25	25	81.5	90
HKSC19CB- 240 V		40	56.5	60	40	50	50	107	110
HKSC15XF- 240 V ^		0	6.5	15	34.6	43	45		
AVPTC33C14B*		0.0/0.0	4.9/4.9	15/15					
HKSX03XC- 208 V		10.8	18.4	20					
HKSX05XC- 208 V		17.3	27	30					
HKSX06XC- 208 V	No Breaker	21.7	32	35					
HKSX08XC- 208 V		28.9	41	45					
HKSX10XC- 208 V		34.7	48	50					
HKSC05XC- 208 V		17.3	27	30					
HKSC08XC- 208 V		21.7	32	35					
HKSC10XC- 208 V	Breaker	28.9	41	45					
HKSC15XA- 208 V		34.7	48	50	17.3	21.7	25	69.9	70
HKSX03XC- 240 V		12.5	21	25					
HKSX05XC- 240 V		20	29.9	30					
HKSX06XC- 240 V	No Breaker	25	36.1	40					
HKSX08XC- 240 V		33.3	46.5	50					
HKSX10XC- 240 V		40	54.9	60					
HKSC05XC- 240 V		20	29.9	30					
HKSC08XC- 240 V		33.3	46.5	50					
HKSC10XC- 240 V	Breaker	40	54.9	60					
HKSC15XB- 240 V		40	54.9	60	20	25	25	79.9	80
AVPTC35C14B*		0/0	4.9/4.9	15/15					
HKSX03XC- 208 V		10.8	18.4	20					
HKSX05XC- 208 V		17.3	27	30					
HKSX06XC- 208 V	No Breaker	21.7	32	35					
HKSX08XC- 208 V		28.9	41	45					
HKSX10XC- 208 V		34.7	48	50					

			CIRCUIT 1			CIRCUIT 2		SINGLE-POINT KIT		
HEATER KIT MODEL		HEATER AMPS	MCA ¹	MOP ²	HEATER AMPS	MCA ¹	MOP ²	MCA ¹	MOP ²	
HKSC05XC- 208 V		17.3	27	30						
HKSC08XC- 208 V	Dusalisa	28.9	41	45						
HKSC10XC- 208 V	Breaker	34.7	48	50						
HKSC15XA- 208 V		34.7	48	50	17.3	21.7	25	69.9	70	
HKSX03XC- 240 V		12.5	21	25						
HKSX05XC- 240 V		20	29.9	30						
HKSX06XC- 240 V	No Breaker	25	36.1	40						
HKSX08XC- 240 V		33.3	46.5	50						
HKSX10XC- 240 V		40	54.9	60						
HKSC05XC- 240 V		20	29.9	30						
HKSC08XC- 240 V	Breaker	33.3	46.5	50						
HKSC10XC- 240 V	Breaker	40	54.9	60						
HKSC15XB- 240 V		40	54.9	60	20	25	25	79.9	80	
AVPTC37B14B*		0/0	6.5/6.5	15/15						
HKSX03XC- 208 V		10.8	20	20						
HKSX05XC- 208 V		17.3	28.2	30						
HKSX06XC- 208 V	No Breaker	21.7	33.6	35						
HKSX08XC- 208 V		28.9	42.6	45						
HKSX10XC- 208 V		34.7	49.8	50						
HKSC05XC- 208 V	Breaker	17.3	28.2	30						
HKSC08XC- 208 V		28.9	42.6	45						
HKSC10XC- 208 V		34.7	49.8	50						
HKSC15XA- 208 V		34.7	49.8	50	17.3	21.7	25	71.5	80	
HKSX03XC- 240 V		12.5	22.1	25						
HKSX05XC- 240 V		20	32	35						
HKSX06XC- 240 V	No Breaker	25	38	40						
HKSX08XC- 240 V		33.3	48	50						
HKSX10XC- 240 V		40	57	60						
HKSC05XC- 240 V		20	32	35						
HKSC08XC- 240 V	Breaker	33.3	48	50						
HKSC10XC- 240 V		40	57	60						
HKSC15XB- 240 V	1	40	57	60	20	25	25	81.5	90	
AVPTC37C14B*		0/0	6.5/6.5	15/15						
HKSX03XC- 208 V										
HKSX05XC- 208 V		17.3	28.2	30						
HKSX06XC- 208 V	No Breaker	21.7	33.6	35						
HKSX08XC- 208 V		28.9	42.6	45						
HKSX10XC- 208 V		34.7	49.8	50						
HKSC05XC- 208 V		17.3	28.2	30						
HKSC08XC- 208 V	Breaker	28.9	42.6	45						
HKSC10XC- 208 V		34.7	49.8	50	17.2	21.7		71 F		
HKSC15XA- 208 V		34.7	49.8	50	17.3	21.7	25	71.5	100	
HKSC19CA- 208 V		34.7	49.8	50	34.7	43.3	45	93.2	100	
HKSC15XF- 208 V ^		0	6.5	15	30	37.5	40			

			CIRCUIT 1			CIRCUIT 2		SINGLE-POINT KIT		
HEATER KIT MODEL		HEATER AMPS	MCA ¹	MOP ²	HEATER AMPS	MCA ¹	MOP ²	MCA ¹	MOP ²	
HKSX03XC- 240 V	i									
HKSX05XC- 240 V		20	32	35						
HKSX06XC- 240 V	No Breaker	25	38	40						
HKSX08XC- 240 V		33.3	48	50						
HKSX10XC- 240 V		40	57	60						
HKSC05XC- 240 V		20	32	35						
HKSC08XC- 240 V		33.3	48	50						
HKSC10XC- 240 V		40	57	60						
HKSC15XB- 240 V	Breaker	40	57	60	20	25	25	81.5	90	
HKSC19CB- 240 V	İ	40	57	60	40	50	50	106.5	110	
HKSC15XF- 240 V ^		0	6.5	15	34.6	43	45			
AVPTC37D14B*		0/0	6.5/6.5	15/15						
HKSX03XC- 208 V										
HKSX05XC- 208 V		17.3	28.2	30						
HKSX06XC- 208 V	No Breaker	21.7	33.6	35						
HKSX08XC- 208 V		28.9	42.6	45						
HKSX10XC- 208 V		34.7	49.8	50						
HKSC05XC- 208 V		17.3	28.2	30						
HKSC08XC- 208 V	İ	28.9	42.6	45						
HKSC10XC- 208 V		34.7	49.8	50						
HKSC15XA- 208 V	Breaker	34.7	49.8	50	17.3	21.7	25	71.5	80	
HKSC20DA- 208 V	İ	34.7	49.8	50	34.7	43.3	45	93.2	100	
HKSC15XF- 208 V ^		0	6.5	15	30	37.5	40			
HKSC20XF- 208 V ^		0	6.5	15	37.5	47	50			
HKSX03XC- 240 V										
HKSX05XC- 240 V		20	32	35						
HKSX06XC- 240 V	No Breaker	25	38	40						
HKSX08XC- 240 V		33.3	48	50						
HKSX10XC- 240 V		40	57	60						
HKSC05XC- 240 V		20	32	35						
HKSC08XC- 240 V		33.3	48	50						
HKSC10XC- 240 V		40	57	60						
HKSC15XB- 240 V	Breaker	40	57	60	20	25	25	81.5	90	
HKSC20DB- 240 V		40	57	60	40	50	50	106.5	110	
HKSC15XF- 240 V ^		0	6.5	15	34.6	43	45			
HKSC20XF- 240 V ^		0	6.5	15	43	54	60			
AVPTC39C14B*		0.0/0.0	6.5/6.5	15/15						
HKSX03XC- 208 V										
HKSX05XC- 208 V		17.3	28.2	30						
HKSX06XC- 208 V	No Breaker	21.7	33.6	35						
HKSX08XC- 208 V		28.9	42.6	45						
HKSX10XC- 208 V		34.7	49.8	50						

			CIRCUIT 1			CIRCUIT 2		SINGLE-POINT KIT		
HEATER KIT MODEL		HEATER AMPS	MCA ¹	MOP ²	HEATER AMPS	MCA ¹	MOP ²	MCA ¹	MOP ²	
HKSC05XC- 208 V		17.3	28.2	30						
HKSC08XC- 208 V		28.9	42.6	45						
HKSC10XC- 208 V		34.7	49.8	50						
HKSC15XA- 208 V	Breaker	34.7	49.8	50	17.3	21.7	25	71.5	80	
HKSC19CA- 208 V		34.7	49.8	50	34.7	43.3	45	93.2	100	
HKSC15XF- 208 V ^		0	6.5	15	30	37.5	40			
HKSX03XC- 240 V										
HKSX05XC- 240 V		20	32	35						
HKSX06XC- 240 V	No Breaker	25	38	40						
HKSX08XC- 240 V		33.3	48	50						
HKSX10XC- 240 V		40	57	60						
HKSC05XC- 240 V		20	32	35						
HKSC08XC- 240 V		33.3	48	50						
HKSC10XC- 240 V		40	57	60						
HKSC15XB- 240 V	Breaker	40	57	60	20	25	25	81.5	90	
HKSC19CB- 240 V		40	57	60	40	50	50	106.5	110	
HKSC15XF- 240 V ^		0	6.5	15	34.6	43	45			
AVPTC49C14B*		0.0/0.0	6.5/6.5	15/15						
HKSX03XC- 208 V										
HKSX05XC- 208 V		17.3	28.2	30						
HKSX06XC- 208 V	No Breaker	21.7	33.6	35						
HKSX08XC- 208 V		28.9	42.6	45						
HKSX10XC- 208 V		34.7	49.8	50						
HKSC05XC- 208 V		17.3	28.2	30						
HKSC08XC- 208 V		28.9	42.6	45						
HKSC10XC- 208 V	Duralian	34.7	49.8	50						
HKSC15XA- 208 V	Breaker	34.7	49.8	50	17.3	21.7	25	71.5	80	
HKSC19CA- 208 V		34.7	49.8	50	34.7	43.3	45	93.2	100	
HKSC15XF- 208 V ^		0	6.5	15	30	37.5	40			
HKSX03XC- 240 V										
HKSX05XC- 240 V		20	32	35						
HKSX06XC- 240 V	No Breaker	25	38	40						
HKSX08XC- 240 V		33.3	48	50						
HKSX10XC- 240 V		40	57	60						
HKSC05XC- 240 V		20	32	35						
HKSC08XC- 240 V		33.3	48	50						
HKSC10XC- 240 V		40	57	60						
HKSC15XB- 240 V	Breaker	40	57	60	20	25	25	81.5	90	
HKSC19CB- 240 V		40	57	60	40	50	50	106.5	110	
HKSC15XF- 240 V ^		0	6.5	15	34.6	43	45			

			CIRCUIT 1			CIRCUIT 2		SINGLE-F	POINT KIT
HEATER KIT MODEL		HEATER AMPS	MCA ¹	MOP ²	HEATER AMPS	MCA ¹	MOP ²	MCA ¹	MOP ²
AVPTC49D14B*		0/0	6.5/6.5	15/15					
HKSX03XC- 208 V									
HKSX05XC- 208 V		17.3	28.2	30					
HKSX06XC- 208 V	No Breaker	21.7	33.6	35					
HKSX08XC- 208 V		28.9	42.6	45					
HKSX10XC- 208 V		34.7	49.8	50					
HKSC05XC- 208 V		17.3	28.2	30					
HKSC08XC- 208 V		28.9	42.6	45					
HKSC10XC- 208 V		34.7	49.8	50					
HKSC15XA- 208 V		34.7	49.8	50	17.3	21.7	25	71.5	80
HKSC20DA- 208 V	Breaker								
HKSC15XF- 208 V ^									
HKSC20XF- 208 V ^									
HKSC25DA- 208 V									
HKSX03XC- 240 V									
HKSX05XC- 240 V		20	32	35					
HKSX06XC- 240 V	No Breaker	25	38	40					
HKSX08XC- 240 V		33.3	48	50					
HKSX10XC- 240 V		40	57	60					
HKSC05XC- 240 V		20	32	35					
HKSC08XC- 240 V		33.3	48	50					
HKSC10XC- 240 V		40	57	60					
HKSC15XB- 240 V		40	57	60	20	25	25	81.5	90
HKSC20DB- 240 V	Breaker								
HKSC15XF- 240 V ^									
HKSC20XF- 240 V ^									
HKSC25DB- 240 V									
AVPTC59C14B*		0/0	8.6/8.6	15/15					
HKSX03XC- 208 V									
HKSX05XC- 208 V		17.3	30.3	35					
HKSX06XC- 208 V	No Breaker	21.7	36	40					
HKSX08XC- 208 V		28.9	45	45					
HKSX10XC- 208 V		34.7	52	60					
HKSC05XC- 208 V		17.3	30.3	35					
HKSC08XC- 208 V		28.9	45	45					
HKSC10XC- 208 V		34.7	52	60					
HKSC15XB3- 208 V	Breaker	34.7	52	60	17.3	21.7	25	73.6	80
HKSC19CH- 208 V		34.7	52	60	34.7	43.3	45	95.3	100
HKSC15XF- 208 V ^		0	8.6	15	30	37.5	40		
HKSC20XF- 208 V ^									

			CIRCUIT 1			CIRCUIT 2		SINGLE-POINT KIT		
HEATER KIT MODEL		HEATER AMPS	MCA ¹	MOP ²	HEATER AMPS	MCA ¹	MOP²	MCA ¹	MOP ²	
HKSX03XC- 240 V										
HKSX05XC- 240 V		20	34	35						
HKSX06XC- 240 V	No Breaker	25	39.9	40						
HKSX08XC- 240 V		33.3	50.3	60						
HKSX10XC- 240 V		40	58.6	60						
HKSC05XC- 240 V		20	34	35						
HKSC08XC- 240 V		33.3	50.3	60						
HKSC10XC- 240 V		40	58.6	60						
HKSC15XB- 240 V	Breaker	40	58.6	60	20	25	25	83.6	90	
HKSC19CB- 240 V		40	58.6	60	40	50	50	108.6	110	
HKSC15XF- 240 V ^		0	8.6	15	34.6	43	45			
HKSC20XF- 240 V ^										
AVPTC59D14B*		0/0	8.6/8.6	15/15						
HKSX03XC- 208 V										
HKSX06XC- 208 V		21.7	36	40						
HKSX08XC- 208 V	No Breaker	28.9	45	45						
HKSX10XC- 208 V		34.7	52	60						
HKSC05XC- 208 V		17.3	30.3	35						
HKSC08XC- 208 V		28.9	45	45						
HKSC10XC- 208 V		34.7	52	60						
HKSC15XB 3- 208 V	Breaker	34.7	52	60	17.3	21.7	25	73.6	80	
HKSC20DH- 208 V	D. Saile.	34.7	52	60	34.7	43.3	45	95.3	100	
HKSC15XF- 208 V ^		0	8.6	15	30	37.5	40			
HKSC20XF- 208 V ^		0	8.6	15	37.5	47	50			
HKSX03XC- 240 V										
HKSX05XC- 240 V		20	34	35						
HKSX06XC- 240 V	No Breaker	25	39.9	40						
HKSX08XC- 240 V	i i i i i i i i i i i i i i i i i i i	33.3	50.3	60						
HKSX10XC- 240 V		40	58.6	60						
HKSC05XC- 240 V		20	34	35						
HKSC08XC- 240 V		33.3	50.3	60						
HKSC10XC- 240 V		40	58.6	60						
HKSC15XB- 240 V	Breaker	40	58.6	60	20	25	25	83.6	90	
HKSC20DB- 240 V	3.54.61	40	58.6	60	40	50	50	108.6	110	
HKSC15XF- 240 V ^		0	8.6	15	34.6	43	45			
HKSC20XF- 240 V ^		0	8.6	15	43	54	60			
AVPTC61D14B*		0/0	8.6/8.6	15/15						
HKSX03XC- 208 V										
HKSX05XC- 208 V		17.3	30.3	35						
HKSX06XC- 208 V	No Breaker	21.7	36	40						
HKSX08XC- 208 V	No Breaker	28.9	45	45						
		34.7	52	60						
HKSX10XC- 208 V		54./	52	00						

			CIRCUIT 1			CIRCUIT 2		SINGLE-POINT KIT		
HEATER KIT MODEL		HEATER AMPS	MCA ¹	MOP ²	HEATER AMPS	MCA ¹	MOP ²	MCA ¹	MOP ²	
HKSC05XC- 208 V		17.3	30.3	35						
HKSC08XC- 208 V		28.9	45	45						
HKSC10XC- 208 V		34.7	52	60						
HKSC15XB ³ - 208 V	Breaker	34.7	52	60	17.3	21.7	25	73.6	80	
HKSC20DH- 208 V	breaker	34.7	52	60	34.7	43.3	45	95.3	100	
HKSC15XF- 208 V ^		0	8.6	15	30	37.5	40			
HKSC20XF- 208 V ^		0	8.6	15	37.5	47	50			
HKSC25DA- 208 V		52	73.6	80	34.7	43.3	45	117	125	
HKSX03XC- 240 V										
HKSX05XC- 240 V		20	34	35						
HKSX06XC- 240 V	No Breaker	25	39.9	40						
HKSX08XC- 240 V		33.3	50.3	60						
HKSX10XC- 240 V		40	58.6	60						
HKSC05XC- 240 V		20	34	35						
HKSC08XC- 240 V		33.3	50.3	60						
HKSC10XC- 240 V		40	58.6	60						
HKSC15XB- 240 V	Dragker	40	58.6	60	20	25	25	83.6	90	
HKSC20DB- 240 V	Breaker	40	58.6	60	40	50	50	108.6	110	
HKSC15XF- 240 V ^		0	8.6	15	34.6	43	45			
HKSC20XF- 240 V ^		0	8.6	15	43	54	60			
HKSC25DB- 240 V		60	84	90	40	50	50	133.6	150	

¹ Minimum Circuit Ampacity (Heater Amps + Motor Amps) X 1.25

Note: The 208 or 240 in the heat kit part number field is for clarification of the nominal voltage for this model.

SS-GAVPTC

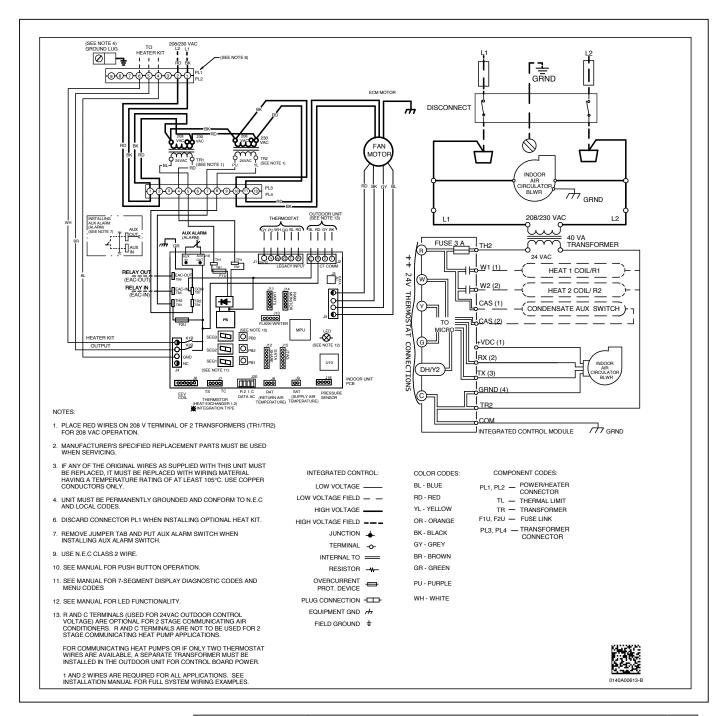
³Notation is correct as XB because technically the 240V heater kit application can be used here without any issues.

					ELECTRIC HE	AT AIRFLOW	/ TABLE				
HTR Kw	AVPTC25B14	AVPTC29B14	AVPTC29B14 AVPTC29B14	AVPTC31C14	AVPTC31C14	AVPTC37C14 AVPTC39C14	AVPTC49C14 AVPTC59C14	AVPTC37D14	AVPTC49D14 ++	AVPTC59D14	AVPTC61D14 ++
3	550	550	550	600	600	NR	NR	NR	NR	NR	NR
5	650	650	650	700	700	700	800	870	950	990	1030
6	700	700	700	770	750	770	800	970	1060	1110	1150
8	800	800	800	880	850	880	950	1060	1150	1200	1250
10	850	850	850	970	920	970	1090	1120	1220	1240	1320
15	875	875	875	1090	950	1090	1290	1220	1520	1520	1650
19	NR	NR	1050	1280	NR	1280	1345	NR	NR	NR	NR
20	NR	NR	NR	NR	NR	NR	NR	1250	NR	1520	1690
21	NR	NR	NR	NR	NR	NR	NR	NR	NR	NR	NR
25	NR	NR	NR	NR	NR	NR	NR	NR	NR	NR	1750

Selecting Heater Kit: Use the Electric Heating Wattage Menu (EHt) to select heater kit size. See "Menu Navigation and Selection Instructions" above. Default selection is 0 (No Heat Kit). Select installed heater kit for heater kit operation.

NR- Not Rated

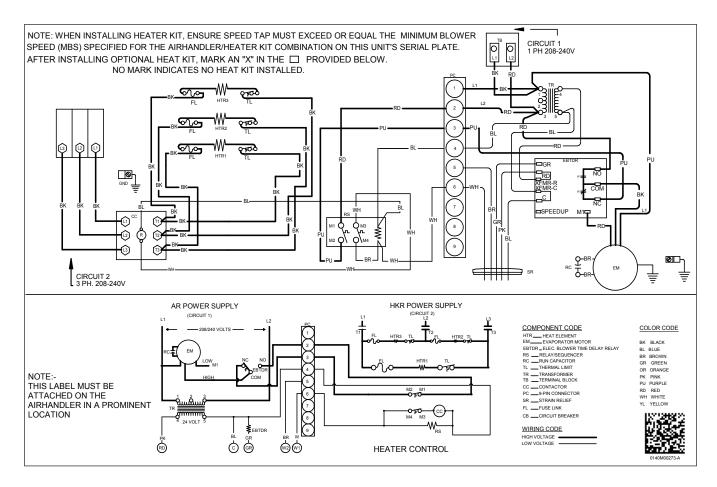
- ++ For match up with a 3 ton outdoor unit: Airflow for 5kW up to 15kW heater kits shall be set to 1220 CFM by selecting 10 in the Electric Heating Wattage (EHt) menu.
- +++ For match up with a 3.5 ton outdoor unit: Heater kit application shall not exceed 20 kW. Airflow for 5kW up to 20kW heater kits shall be set to 1320 CFM by selecting 10 in the Electric Heating Wattage (EHt) menu.



Wiring is subject to change. Always refer to the wiring diagram on the unit for the most up-to-date wiring.



High Voltage: Disconnect all power before servicing or installing this unit. Multiple power sources may be present. Failure to do so may cause property damage, personal injury, or death.



Wiring is subject to change. Always refer to the wiring diagram on the unit for the most up-to-date wiring.



High Voltage: Disconnect all power before servicing or installing this unit. Multiple power sources may be present. Failure to do so may cause property damage, personal injury, or death.

4

DOWNFLOW KITS

DFK-B	DFK-C	DFK-D
AVPTC25B14**	AVPTC31C14**	AVPTC37D14**
AVPTC29B14**	AVPTC33C14**	AVPTC59D14**
AVPTC35B14**	AVPTC37C14**	AVPTC49D14**
AVPTC37B14**	AVPTC39C14**	AVPTC61D14**
	AVPTC49C14**	
	AVPTC59C14**	

FILTERS

CHASSIS	Part #	Size			
В	ALFH16201E	16.0" x 20.0"			
С	ALFH1912201E	19.5" x 20.0"			
D	ALFH20231E	23.0" x 20.0"			

SINGLE POINT KIT **

MODEL	HKR-15C	HKR-20C	HKR-21C
SPW-01	X	X	X

^{**} Must be installed along with any of the above compatible heat kits. This kit will fit any AVPTC air handler as long as a compatible heat kit is installed in the unit.

AVPTC

PRODUCTION OF AVPTC WITH MAJOR REVISION A HAS BEEN REPLACED
BY MAJOR REVISION B (WITH COMFORTBRIDGE™ COMPATIBILITY).

SPECIFICATION SHEETS FOR AVPTC MAJOR REVISION A UNITS WILL CONTINUE
TO BE AVAILABLE AT WWW.GOODMANMFG.COM UNTIL DEPLETION.



AVPTC



MULTI-POSITION, VARIABLE-SPEED, ECM-BASED AIR HANDLER WITH INTERNAL TXV COMFORTNET® COMPATIBLE 1½ TO 5 TONS

Contents

Air Handler Nomenclature	2
Heater Kit Nomenclature	2
Product Specifications	3
Dimensions	4
Airflow Data	5
Heat Kit Data	7
Wiring Diagram	16
Accessories	18

Product Features

- Internal factory-installed thermal expansion valves for cooling and heat pump applications
- Variable-speed ECM blower motor
- ComfortNet® Communicating System compatible
- Auto configuration of the airflow and tonnage in communicating mode
- Provides constant CFM over a wide range of static pressure conditions independent of duct system
- CFM indicator
- Fault recall of six most recent faults
- Provides adjustable low CFM for efficient fan-only operation
- Improved humidity and comfort control
- Built-in compatibility with multi-stage heat pump and cooling applications
- All-aluminum evaporator coil
- AHRI certified; ETL listed

- Rigid SmartFrame™ cabinet
- Cabinet air leakage less than 2.0% at 1.0 inch ${\rm H}_2{\rm O}$ when tested in accordance with ASHRAE standard 193
- Cabinet air leakage less than 1.4% at 0.5 inch H₂O when tested in accordance with ASHRAE standard 193
- Horizontal or vertical configuration capabilities
- 21" depth for easier attic access
- DecaBDE-free thermoplastic drain pan with secondary drain connections
- Screw-less sides and back helps to reduce condensation when installed in humid locations
- Foil-faced insulation covers the internal casing to reduce cabinet condensation
- Galvanized, leather grain-embossed finish
- Glue-less cabinet insulation retention
- Tool-less filter access
- Field Installed 3 kW 25 kW electric heater kits available





ComfortNet®



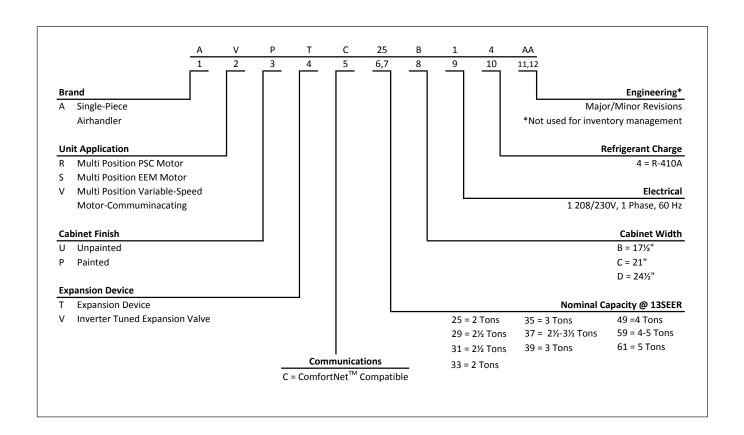


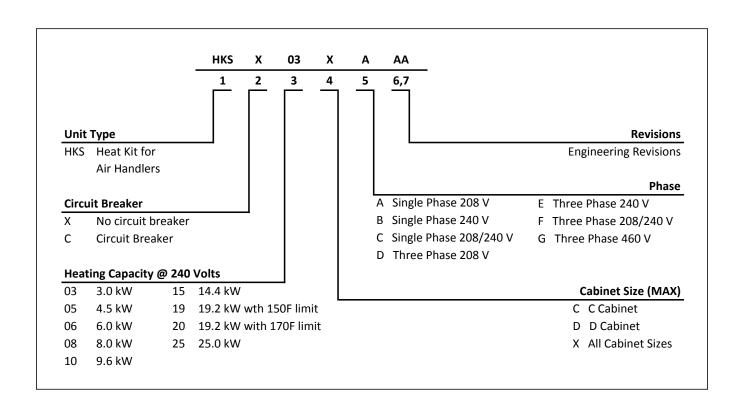
COMPANY WITH QUALITY SYSTEM CERTIFIED BY DNV G

COMPANY WITH ENVIRONMENTAL SYSTI CERTIFIED BY DNV GI = ISO 14001 =



^{*} Complete warranty details available from your local dealer or at www.goodmanmfg.com. To receive the 10-Year Parts Limited Warranty, online registration must be completed within 60 days of installation. Online registration is not required in California or Quebec.





2

	AVPTC 25B14A*	AVPTC 29B14A*	AVPTC 31C14A*	AVPTC 33C14*	AVPTC 35B14A*	AVPTC 37B14A*	AVPTC 37C14A*	AVPTC 37D14A*
Nominal Ratings								
Cooling (BTU/h)	24,000	30,000	30,000	24,000	28,000	36,000	36,000	36,000
CFM (High range)	1085/650	1085/610	1315/870	1090/685	1020/685	1085/610	1315/870	1375/865
BLOWER								
Diameter	9½"	9½"	10%"	10%"	9½"	9½"	105%"	10%"
Width	6"	6"	8"	8"	6"	6"	8"	10%"
Coil Drain Connection FPT	3/4"	3/4"	3/4"	3/4"	3/4"	3/4"	3/4"	3/4"
SERVICE VALVE								
Liquid	3/8"	3/8"	3/8"	3/8"	3/8"	3/8"	3/8"	3/8"
Suction	3/4"	7 ₈ "	7 ₈ "	7 %"	3/4"	7 ₈ "	7 ₈ "	½"
ELECTRICAL DATA								
Voltage	208/240	208/240	208/240	208/240	208/240	208/240	208/240	208/240
Min Circuit Ampacity	4.9/4.9	6.5/6.5	6.5/6.5	4.9/4.9	4.9/4.9	6.5/6.5	6.5/6.5	6.5/6.5
Max. Overcurrent Device (amps)	15/15	15/15	15/15	15/15	15/15	15/15	15/15	15/15
Minimum VAC	197	197	197	197	197	197	197	197
Maximum VAC	253	253	253	253	253	253	253	253
BLOWER MOTOR								
FLA	3.9	5.2	5.2	3.9	3.9	5.2	5.2	5.2
НР	1/2	3/4	3/4	1/2	1/2	3/4	3/4	3/4
SHIP WEIGHT (LBS)	116	129	144	118	116	129	144	155


Note: Minimum Circuit Ampacity (MCA) and Maximum Overcurrent Protection (MOP) for blower without supplemental heat installed. Refer to unit nameplate and/or Heat Kit Data for specification with approved accessory heaters installed

	AVPTC 39C14*	AVPTC 49C14*	AVPTC 49D14A*	AVPTC 59C14A*	AVPTC 59D14A*	AVPTC 61D14A*
NOMINAL RATINGS						
Cooling (BTU/h)	36,000	48,000	42,000	48,000	48,000	60,000
CFM (High range)	1315/965	1420/1040	1530/1195	1595/875	1990/1445	2025/1630
BLOWER						
Diameter	10%"	10%"	10%"	105/8"	11 ¹⁵ / ₁₆ "	11 ¹⁵ / ₁₆ "
Width	8"	8"	10%"	8"	10%"	10%"
Coil Drain Connection FPT	3/4"	3/4"	3/4"	3/4"	3/4"	3/4"
SERVICE VALVE						
Liquid	3/8"	3/8"	3/8"	3/8"	3/8"	3/8"
Suction	7 ∕8"	7 ₈ "	¾"	7 ₈ "	7 ₈ "	% "
ELECTRICAL DATA						
Voltage	208/240	208/240	208/240	208/240	208/240	208/240
Min Circuit Ampacity	6.5/6.5	6.5/6.5	6.5/6.5	8.6/8.6	8.6/8.6	8.6/8.6
Max. Overcurrent Device (amps)	15/15	15/15	15/15	15/15	15/15	15/15
Minimum VAC	197	197	197	197	197	197
Maximum VAC	253	253	253	253	253	253
BLOWER MOTOR						
FLA	5.2	5.2	5.2	6.9	6.9	6.9
НР	3/4	3/4	3/4	1	1	1
SHIP WEIGHT (LBS)	118	125	167	144	155	167

Note: Minimum Circuit Ampacity (MCA) and Maximum Overcurrent Protec-

tion (MOP) for blower without supplemental heat installed.

Refer to unit nameplate and/or Heat Kit Data for specification with approved accessory heaters installed



MODEL	Α	В	С	D	E	F	G	н
AVPTC25B14*	45	16¾	17½	15¼	12	14%	9%	12%
AVPTC29B14*	537/16	16¾	17½	2311/16	20½	141/6	9%	75%
AVPTC31C14*	53½	19%	21	21 ¹³ / ₁₆	18%	1711/16	1013/16	6 ¹³ / ₁₆
AVPTC33C14*	49	19%	21	17%	14¾	1711/16	109/16	12½
AVPTC35B14*	45	16¾	17½	15¼	12	14%	91/8	12%
AVPTC37B14*	53½	16¾	17½	2311/16	20½	14%	9%	75%
AVPTC37C14*	53½	19%	21	21 ¹³ / ₁₆	18%	1711/16	1013/16	6 ¹³ / ₁₆
AVPTC37D14*	53½	235/16	24½	21½	185/16	213/16	12%	6%
AVPTC39C14*	49	19%	21	17%/16	14¾	1711/16	109/16	12½
AVPTC49C14*	49	19%	21	17%	14¾	1711/16	109/16	12½
AVPTC49D14*	58	235/16	24½	26%	22%	213/16	12%	25%
AVPTC59C14*	537/16	19%	21	21 ¹³ / ₁₆	18%	1711/16	1013/16	6 ¹³ / ₁₆
AVPTC59D14*	53½	235/16	24½	21½	185/16	213/16	12%	6%
AVPTC61D14*	58	235/16	24½	261/8	22%	213/16	12%	25%

Model	Spec	d Tap	0.1	0.2	0.3	0.4	0.5	0.6	0.7	0.8	0.9
INIODEL											
	A	Low	460	445	445	425	410	400	400	400	395
ω	В	Low	620	610	600	605	600	590	585	575	565
AVPTC25B14AB	С	Low	700	695	690	690	690	690	675	665	660
.25B	D	Low	750	750	745	745	740	730	720	710	700
/PTC	A	High	670	660	650	650	655	645	640	635	625
₹	В	High	870	865	855	850	840	840	840	830	835
	С	High	1000	990	980	975	965	965	955	955	945
	D	High	1105	1095	1085	1075	1065	1055	1050	1040	1030
	A	Low	390	385	375	360	350	335	325	315	305
<u>а</u> а	В	Low	545	540	545	540	540	540	535	530	525
14A 14A	С	Low	610	620	630	635	630	625	620	625	625
AVPTC29B14AB AVPTC37B14AB	D	Low	720	735	740	740	735	730	725	715	705
/PTC	A	High	615	620	610	605	610	615	615	620	625
44	В	High	790	795	795	795	795	790	800	795	785
	С	High	925	930	930	925	925	920	915	910	905
	D	High	1085	1085	1085	1080	1080	1075	1070	1065	1060
	A	Low	610	600	590	590	600	605	610	610	610
۵ ں	В	Low	710	710	705	705	695	690	685	675	665
14A 14A	С	Low	845	845	845	825	815	810	800	805	795
AVPTC31C14AD AVPTC37C14AC	D	Low	915	910	910	900	850	840	830	820	825
VPTC VPTC	A	High	885	880	880	860	850	840	830	820	830
4 4	В	High	1055	1055	1055	1040	1030	1015	1005	995	985
	C D	High	1275 1365	1270 1360	1265 1360	1260	1250 1300	1240	1230 1280	1215	1205 1255
		High	500	480	460	1330 445		1290 415	400	1270 380	365
	A	Low	580	565	545	535	430 525	515	505	495	485
<u> </u>	B C	Low	710	700	685	675	670	665	655	645	640
144	D	Low	710	750	755	760	755	745	735	725	715
AVPTC33C14AB	A	High	710	700	685	685	685	680	670	660	645
WPT	В	High	765	780	785	785	785	775	770	760	745
< <	С	High	950	960	970	970	970	960	955	945	935
	D	High	1090	1090	1090	1095	1090	1085	1080	1075	1065
	A	Low	395	390	395	390	385	380	380	380	380
	В	Low	580	580	590	580	575	580	575	575	575
	C	Low	670	670	680	690	680	670	660	660	665
AVPTC35B14	D	Low	715	705	710	720	715	705	690	685	680
TC3	A	High	645	630	645	645	635	630	630	635	635
₩.	В	High	900	875	870	870	870	870	865	855	845
	С	High	1030	1015	1005	995	990	985	990	990	980
	D	High	1075	1060	1045	1035	1030	1025	1020	1020	1015
	A	Low	605	605	605	575	560	545	525	510	500
	В	Low	730	725	725	700	700	695	680	660	645
AC	С	Low	820	820	820	800	760	750	740	720	700
D14,	D	Low	870	885	940	885	875	865	850	835	835
AVPTC37D14AC	A	High	910	905	900	870	870	860	855	845	845
WPT	В	High	1085	1080	1080	1060	1060	1055	1045	1035	1020
	C	High	1230	1225	1225	1205	1205	1200	1190	1185	1180
	D	High	1405	1405	1405	1370	1365	1355	1345	1335	1330
			ormally closed	l							

Note: When applying a humidistat (normally closed), refer to the installation and operating instructions. The humidistat can adjust the cooling airflow to 85%.

Model	SPEE	D. TAR	0.1	0.2	0.3	0.4	0.5	0.6	0.7	0.8	0.9
IVIODEL					<u> </u>						
	A	Low	715	695	680	685	685	680	675	665	650
()	В	Low	755	770	780	780	780	780	770	765	755
AVPTC39C14AC	С	Low	780	790	795	805	800	800	795	805	795
390	D	Low	875	885	890	890	890	890	885	880	875
PTC	A	High	960	960	965	970	965	965	960	955	950
	В	High	1120	1115	1115	1115	1120	1115	1115	1110	1105
	С	High	1180	1180	1175	1175	1175	1175	1170	1165	1160
	D	High	1325	1320	1315	1315	1310	1310	1310	1305	1300
	A	Low	705	710	725	735	740	740	740	735	730
	В	Low	730	745	760	770	775	775	775	770	765
-4AC	С	Low	850	865	870	875	880	880	875	870	865
AVPTC49C14AC	D	Low	950	955	960	965	965	965	965	960	955
PTC.	А	High	1030	1040	1040	1045	1045	1045	1045	1040	1035
₹	В	High	1090	1095	1095	1095	1095	1095	1095	1090	1085
	С	High	1290	1290	1280	1285	1280	1280	1275	1275	1270
	D	High	1425	1425	1420	1420	1415	1410	1410	1405	1400
	А	Low	795	815	820	820	810	800	785	785	770
	В	Low	870	890	895	895	890	875	865	850	850
4AB	С	Low	985	990	995	995	990	980	970	955	940
901,	D	Low	1040	1055	1055	1055	1045	1035	1025	1020	1005
AVPTC49D14AB	А	High	1195	1195	1195	1200	1195	1185	1175	1165	1155
AWF	В	High	1325	1320	1320	1315	1315	1305	1295	1285	1275
	С	High	1460	1460	1455	1455	1455	1450	1440	1430	1420
	D	High	1520	1530	1530	1530	1530	1525	1515	1510	1495
	А	Low	635	620	610	600	600	600	600	600	600
	В	Low	790	805	810	810	805	805	795	810	800
tAC	С	Low	930	940	940	935	930	925	920	915	905
9C1 ²	D	Low	1065	1065	1070	1065	1060	1050	1045	1035	1030
AVPTC59C14AC	А	High	870	880	875	875	870	865	860	860	845
AVP	В	High	1230	1230	1225	1220	1210	1205	1200	1190	1180
	С	High	1420	1410	1410	1405	1395	1385	1380	1380	1370
	D	High	1615	1600	1595	1595	1585	1580	1570	1565	1555
	А	Low	1030	1035	1040	1040	1030	1025	1015	995	970
	В	Low	1260	1260	1260	1260	1260	1250	1245	1235	1225
łAC	С	Low	1330	1335	1330	1330	1325	1320	1315	1305	1295
)D14	D	Low	1395	1395	1395	1390	1390	1385	1375	1365	1355
AVPTC59D14AC	А	High	1450	1445	1445	1435	1430	1425	1420	1410	1395
AVP	В	High	1795	1790	1790	1785	1775	1765	1760	1750	1745
	С	High	1890	1890	1890	1880	1870	1865	1855	1850	1840
	D	High	1995	1995	1990	1985	1985	1975	1965	1955	1945
	A	Low	1080	1085	1080	1085	1080	1075	1070	1065	1055
	В	Low	1200	1200	1210	1210	1210	1210	1205	1205	1200
AC AC	С	Low	1290	1290	1280	1275	1280	1280	1270	1265	1265
D14,	D	Low	1360	1355	1350	1355	1350	1345	1340	1340	1330
AVPTC61D14AC	A	High	1630	1630	1630	1625	1620	1615	1610	1600	1590
WPT.	В	High	1820	1820	1820	1815	1805	1795	1785	1780	1770
₫	С	High	1935	1930	1925	1920	1905	1900	1890	1875	1865
	D	High	2035	2030	2025	2020	2005	1900	1985	1960	1955
	υ υ	Ingii	2033	2030	2023	2020	2003	1930	1303	1900	1933

Note: When applying a humidistat (normally closed), refer to the installation and operating instructions. The humidistat can adjust the cooling airflow to 85%.

HTR KW	9	10	11	AVPTC 25B14	AVPTC 29B14	AVPTC 31C14	AVPTC 33C14	AVPTC 35B14	AVPTC 37B14	AVPTC 37C14	AVPTC 37D14	AVPTC 39C14
3	ON	ON	ON	550	550	600	600	550	550			
5	ON	ON	OFF	650	650	850	700	660	650	850	1240	850
6	ON	OFF	ON	700	700	900	750	700	700	900	1240	900
8	ON	OFF	OFF	800	800	1000	875	800	800	1000	1240	1000
10	OFF	ON	ON	850	875	1170	950	875	875	1170	1240	1170
15	OFF	ON	OFF	875	875	1345	950	875	1050	1345	1520	1345
19*	OFF	OFF	ON			1345				1345		1345
20											1520	
21 or 25*	OFF	OFF	OFF									

Note: Airflow data shown applies to the electric heat only in either legacy mode or communicating mode operation

- --- indicates Not Rated
- * Within thermostat user menu, CTKO* communicating thermostat will display 20kW for OFF- OFF- ON dipswitch selection,
 - 21kW for OFF-OFF-OFF dipswitch selection.
- For match up with a 2 ton outdoor unit: Heater kit application shall not exceed 10 kW. Airflow for 5 kW up to 10 kW heater kits shall be set to 850 cfm speed tap of ON-ON-ON.
- †† For match up with a 3 ton outdoor unit: Heater kit application shall not exceed 15 kW. Airflow for 5 kW up to 15 kW heater kits shall be set to 1300 cfm speed tap of ON-OFF-ON.
- ††† For match up with a 3.5 ton outdoor unit: Heater kit application shall not exceed 20 kW. Airflow for 5 kW up to 20 kW heater kits shall be set to 1500 cfm speed tap of ON-OFF-OFF
- ** 3 kW heater kit is not applicable for this indoor application.

HTR KW	9	10	11	AVPTC 49C14	AVPTC 49D14 tt	AVPTC 59C14	AVPT C59D14	AVPTC 61D14 ttt
3	ON	ON	ON					
5	ON	ON	OFF	1170	1250	1170	1240	1250
6	ON	OFF	ON	1170	1300	1170	1240	1300
8	ON	OFF	OFF	1170	1500	1170	1240	1500
10	OFF	ON	ON	1170	1550	1170	1240	1550
15	OFF	ON	OFF	1345	1720	1345	1520	1780
19*	OFF	OFF	ON	1345		1345		
20							1520	1850
21 or 25*	OFF	OFF	OFF					1850

Note: Airflow data shown applies to the electric heat only in ei-

ther legacy mode or communicating mode operation

- --- indicates Not Rated
- Within thermostat user menu, CTKO* communicating thermostat will display 20kW for OFF- OFF- ON dipswitch selection,
 - 21kW for OFF-OFF-OFF dipswitch selection.
- For match up with a 2 ton outdoor unit: Heater kit application shall not exceed 10 kW. Airflow for 5 kW up to 10 kW heater kits shall be set to 850 cfm speed tap of ON-ON-ON.
- ++ For match up with a 3 ton outdoor unit: Heater kit application shall not exceed 15 kW. Airflow for 5 kW up to 15 kW heater kits shall be set to 1300 cfm speed tap of ON-OFF-ON.
- ††† For match up with a 3.5 ton outdoor unit: Heater kit application shall not exceed 20 kW. Airflow for 5 kW up to 20 kW heater kits shall be set to 1500 cfm speed tap of ON-OFF-OFF
- ** 3 kW heater kit is not applicable for this indoor application.

			CIRCUIT 1			CIRCUIT 2		SINGLE-POINT KIT	
HEATER KIT MODEL		HEATER	MCA ¹	MOP ²	HEATER AMPS	MCA ¹	MOP ²	MCA ¹	MOP ²
AVPTC25B14AB		AMPS 0/0	4.9/4.9	15/15					
HKSX03XC - 208 V		10.8	18.4	20					
HKSX05XC - 208 V		17.3	27	30					
HKSX06XC - 208 V	No Breaker	21.7	32	35					
HKSX08XC - 208 V		28.9	41	45					
HKSX10XC - 208 V		34.7	48	50					
HKSC05XC - 208 V		17.3	27	30					
HKSC08XC - 208 V		28.9	41	45					
HKSC10XC - 208 V	Breaker	34.7	48	50					
HKSC15XA - 208 V		34.7	48	50	17.3	21.7	25	69.9	70
HKSX03XC - 240 V		12.5	21	25					
HKSX05XC - 240 V		20	29.9	30					
HKSX06XC - 240 V	No Breaker	25	36.1	40					
HKSX08XC - 240 V		33.3	46.5	50					
HKSX10XC - 240 V		40	54.9	60					
HKSC05XC - 240 V		20	29.9	30					
HKSC08XC - 240 V	Breaker	33.3	46.5	50					
HKSC10XC - 240 V		40	54.9	60					
HKSC15XB - 240 V		40	54.9	60	20	25	25	79.9	80
AVPTC29B14AB		0/0	6.5/6.5	15/15					
HKSX03XC - 208 V		10.8	20	20					
HKSX05XC - 208 V		17.3	28.2	30					
HKSX06XC - 208 V	No Breaker	21.7	33.6	35					
HKSX08XC - 208 V		28.9	42.6	45					
HKSX10XC - 208 V		34.7	49.8	50					
HKSC05XC - 208 V		17.3	28.2	30					
HKSC08XC - 208 V	Breaker	28.9	42.6	45					
HKSC10XC - 208 V		34.7	49.8	50	17.2	21.7	 2F	71.5	
HKSC15XA - 208 V HKSX03XC - 240 V		34.7 12.5	49.8	50 25	17.3	21.7	25	71.5	80
HKSX05XC - 240 V		20	32	35					
HKSX06XC - 240 V	No Breaker	25	38	40					
HKSX08XC - 240 V	TVO Breaker	33.3	48	50					
HKSX10XC - 240 V		40	57	60					
HKSC05XC - 240 V		20	32	35					
HKSC08XC - 240 V		33.3	48	50					
HKSC10XC - 240 V	Breaker	40	57	60					
HKSC15XB - 240 V		40	57	60	20	25	25	81.5	90
AVPTC31C14AD		0/0	6.5/6.5	15/15					
HKSX03XC - 208 V		10.8	20	20					
HKSX05XC - 208 V		17.3	28.2	30					
HKSX06XC - 208 V	No Breaker	21.7	33.6	35					
HKSX08XC - 208 V		28.9	42.6	45					
HKSX10XC - 208 V		34.7	49.8	50					

SS-GAVPTC

			CIRCUIT 1			CIRCUIT 2		Single-F	POINT KIT
HEATER KIT MODEL		HEATER AMPS	MCA ¹	MOP ²	HEATER AMPS	MCA ¹	MOP ²	MCA ¹	MOP ²
HKSC05XC - 208 V		17.3	28.2	30					
HKSC08XC - 208 V		28.9	42.6	45					
HKSC10XC - 208 V]	34.7	49.8	50					
HKSC15XA - 208 V	Breaker	34.7	49.8	50	17.3	21.7	25	71.5	80
HKSC19CA - 208 V		34.7	49.8	50	34.7	43.3	45	93.2	100
HKSC15XF - 208 V ^		0	6.5	15	30	37.5	40		
HKSX03XC - 240 V		12.5	22.1	25					
HKSX05XC - 240 V		20	32	35					
HKSX06XC - 240 V	No Breaker	25	38	40					
HKSX08XC - 240 V		33.3	48	50					
HKSX10XC - 240 V		40	57	60					
HKSC05XC - 240 V		20	32	35					
HKSC08XC - 240 V		33.3	48	50					
HKSC10XC - 240 V		40	57	60					
HKSC15XB - 240 V	Breaker	40	56.5	60	20	25	25	81.5	90
HKSC19CB - 240 V		40	56.5	60	40	50	50	107	110
HKSC15XF - 240 V ^		0	6.5	15	34.6	43	45		
AVPTC33C14AB		0.0/0.0	4.9/4.9	15/15					
HKSX03XC - 208 V		10.8	18.4	20					
HKSX05XC - 208 V		17.3	27	30					
HKSX06XC - 208 V	No Breaker	21.7	32	35					
HKSX08XC - 208 V		28.9	41	45					
HKSX10XC - 208 V		34.7	48	50					
HKSC05XC - 208 V		17.3	27	30					
HKSC08XC - 208 V	Drooker	21.7	32	35					
HKSC10XC - 208 V	Breaker	28.9	41	45					
HKSC15XA - 208 V		34.7	48	50	17.3	21.7	25	69.9	70
HKSX03XC - 240 V		12.5	21	25					
HKSX05XC - 240 V		20	29.9	30					
HKSX06XC - 240 V	No Breaker	25	36.1	40					
HKSX08XC - 240 V		33.3	46.5	50					
HKSX10XC - 240 V		40	54.9	60					
HKSC05XC - 240 V		20	29.9	30					
HKSC08XC - 240 V	Breaker	33.3	46.5	50					
HKSC10XC - 240 V	DIEGREI	40	54.9	60					
HKSC15XB - 240 V		40	54.9	60	20	25	25	79.9	80
AVPTC35C14AA		0/0	4.9/4.9	15/15					
HKSX03XC - 208 V		10.8	18.4	20					
HKSX05XC - 208 V		17.3	27	30					
HKSX06XC - 208 V	No Breaker	21.7	32	35					
HKSX08XC - 208 V		28.9	41	45					
HKSX10XC - 208 V		34.7	48	50					

			CIRCUIT 1			CIRCUIT 2		SINGLE-POINT KIT	
HEATER KIT MODEL		HEATER AMPS	MCA ¹	MOP ²	HEATER AMPS	MCA ¹	MOP ²	MCA ¹	MOP ²
HKSC05XC - 208 V		17.3	27	30					
HKSC08XC - 208 V		28.9	41	45					
HKSC10XC - 208 V	Breaker	34.7	48	50					
HKSC15XA - 208 V		34.7	48	50	17.3	21.7	25	69.9	70
HKSX03XC - 240 V		12.5	21	25					
HKSX05XC - 240 V		20	29.9	30					
HKSX06XC - 240 V	No Breaker	25	36.1	40					
HKSX08XC - 240 V		33.3	46.5	50					
HKSX10XC - 240 V		40	54.9	60					
HKSC05XC - 240 V		20	29.9	30					
HKSC08XC - 240 V	Breaker	33.3	46.5	50					
HKSC10XC - 240 V	Brediter	40	54.9	60					
HKSC15XB - 240 V		40	54.9	60	20	25	25	79.9	80
AVPTC37B14AB		0/0	6.5/6.5	15/15					
HKSX03XC - 208 V		10.8	20	20					
HKSX05XC - 208 V		17.3	28.2	30					
HKSX06XC - 208 V	No Breaker	21.7	33.6	35					
HKSX08XC - 208 V		28.9	42.6	45					
HKSX10XC - 208 V		34.7	49.8	50					
HKSC05XC - 208 V		17.3	28.2	30					
HKSC08XC - 208 V	Breaker	28.9	42.6	45					
HKSC10XC - 208 V		34.7	49.8	50	17.0			74.5	
HKSC15XA - 208 V		34.7	49.8	50	17.3	21.7	25	71.5	80
HKSX03XC - 240 V		12.5	22.1	25					
HKSX05XC - 240 V	No Drooker	20	32	35					
HKSX06XC - 240 V HKSX08XC - 240 V	No Breaker	25 33.3	38 48	40 50					
HKSX10XC - 240 V		40	57	60					
HKSC05XC - 240 V		20	32	35					
HKSC08XC - 240 V		33.3	48	50					
HKSC10XC - 240 V	Breaker	40	57	60					
HKSC15XB - 240 V		40	57	60	20	25	25	81.5	90
AVPTC37C14AC		0/0	6.5/6.5	15/15					
HKSX03XC - 208 V									
HKSX05XC - 208 V		17.3	28.2	30					
HKSX06XC - 208 V	No Breaker	21.7	33.6	35					
HKSX08XC - 208 V		28.9	42.6	45					
HKSX10XC - 208 V		34.7	49.8	50					
HKSC05XC - 208 V		17.3	28.2	30					
HKSC08XC - 208 V		28.9	42.6	45					
HKSC10XC - 208 V	Dura I	34.7	49.8	50					
HKSC15XA - 208 V	Breaker	34.7	49.8	50	17.3	21.7	25	71.5	80
HKSC19CA - 208 V		34.7	49.8	50	34.7	43.3	45	93.2	100
HKSC15XF - 208 V ^		0	6.5	15	30	37.5	40		

SS-GAVPTC

			CIRCUIT 1			CIRCUIT 2		SINGLE-POINT KIT	
HEATER KIT MODEL		HEATER AMPS	MCA ¹	MOP ²	HEATER AMPS	MCA ¹	MOP ²	MCA ¹	MOP ²
HKSX03XC - 240 V									
HKSX05XC - 240 V		20	32	35					
HKSX06XC - 240 V	No Breaker	25	38	40					
HKSX08XC - 240 V		33.3	48	50					
HKSX10XC - 240 V		40	57	60					
HKSC05XC - 240 V		20	32	35					
HKSC08XC - 240 V		33.3	48	50					
HKSC10XC - 240 V		40	57	60					
HKSC15XB - 240 V	Breaker	40	57	60	20	25	25	81.5	90
HKSC19CB - 240 V		40	57	60	40	50	50	106.5	110
HKSC15XF - 240 V ^		0	6.5	15	34.6	43	45		
AVPTC37D14AC		0/0	6.5/6.5	15/15					
HKSX03XC - 208 V									
HKSX05XC - 208 V		17.3	28.2	30					
HKSX06XC - 208 V	No Breaker	21.7	33.6	35					
HKSX08XC - 208 V		28.9	42.6	45					
HKSX10XC - 208 V		34.7	49.8	50					
HKSC05XC - 208 V		17.3	28.2	30					
HKSC08XC - 208 V		28.9	42.6	45					
HKSC10XC - 208 V		34.7	49.8	50					
HKSC15XA - 208 V	Breaker	34.7	49.8	50	17.3	21.7	25	71.5	80
HKSC20DA - 208 V		34.7	49.8	50	34.7	43.3	45	93.2	100
HKSC15XF - 208 V ^		0	6.5	15	30	37.5	40		
HKSC20XF - 208 V ^		0	6.5	15	37.5	47	50		
HKSX03XC - 240 V									
HKSX05XC - 240 V		20	32	35					
HKSX06XC - 240 V	No Breaker	25	38	40					
HKSX08XC - 240 V		33.3	48	50					
HKSX10XC - 240 V		40	57	60					
HKSC05XC - 240 V		20	32	35					
HKSC08XC - 240 V		33.3	48	50					
HKSC10XC - 240 V		40	57	60					
HKSC15XB - 240 V	Breaker	40	57	60	20	25	25	81.5	90
HKSC20DB - 240 V		40	57	60	40	50	50	106.5	110
HKSC15XF - 240 V ^		0	6.5	15	34.6	43	45		
HKSC20XF - 240 V ^		0	6.5	15	43	54	60		
AVPTC39C14AC		0.0/0.0	6.5/6.5	15/15					
HKSX03XC - 208 V									
HKSX05XC - 208 V		17.3	28.2	30					
HKSX06XC - 208 V	No Breaker	21.7	33.6	35					
HKSX08XC - 208 V		28.9	42.6	45					
HKSX10XC - 208 V		34.7	49.8	50					

			CIRCUIT 1			CIRCUIT 2		Single-F	OINT KIT
HEATER KIT MODEL		HEATER AMPS	MCA ¹	MOP ²	HEATER AMPS	MCA ¹	MOP ²	MCA ¹	MOP ²
HKSC05XC - 208 V		17.3	28.2	30					
HKSC08XC - 208 V		28.9	42.6	45					
HKSC10XC - 208 V		34.7	49.8	50					
HKSC15XA - 208 V	Breaker	34.7	49.8	50	17.3	21.7	25	71.5	80
HKSC19CA - 208 V		34.7	49.8	50	34.7	43.3	45	93.2	100
HKSC15XF - 208 V ^		0	6.5	15	30	37.5	40		
HKSX03XC - 240 V									
HKSX05XC - 240 V		20	32	35					
HKSX06XC - 240 V	No Breaker	25	38	40					
HKSX08XC - 240 V		33.3	48	50					
HKSX10XC - 240 V		40	57	60					
HKSC05XC - 240 V		20	32	35					
HKSC08XC - 240 V		33.3	48	50					
HKSC10XC - 240 V		40	57	60					
HKSC15XB - 240 V	Breaker	40	57	60	20	25	25	81.5	90
HKSC19CB - 240 V		40	57	60	40	50	50	106.5	110
HKSC15XF - 240 V ^		0	6.5	15	34.6	43	45		
AVPTC49C14AC		0.0/0.0	6.5/6.5	15/15					
HKSX03XC - 208 V									
HKSX05XC - 208 V		17.3	28.2	30					
HKSX06XC - 208 V	No Breaker	21.7	33.6	35					
HKSX08XC - 208 V		28.9	42.6	45					
HKSX10XC - 208 V		34.7	49.8	50					
HKSC05XC - 208 V		17.3	28.2	30					
HKSC08XC - 208 V		28.9	42.6	45					
HKSC10XC - 208 V		34.7	49.8	50					
HKSC15XA - 208 V	Breaker	34.7	49.8	50	17.3	21.7	25	71.5	80
HKSC19CA - 208 V		34.7	49.8	50	34.7	43.3	45	93.2	100
HKSC15XF - 208 V ^		0	6.5	15	30	37.5	40		
HKSX03XC - 240 V									
HKSX05XC - 240 V		20	32	35					
HKSX06XC - 240 V	No Breaker	25	38	40					
HKSX08XC - 240 V		33.3	48	50					
HKSX10XC - 240 V		40	57	60					
HKSC05XC - 240 V		20	32	35					
HKSC08XC - 240 V		33.3	48	50					
HKSC10XC - 240 V		40	57	60					
HKSC15XB - 240 V	Breaker	40	57	60	20	25	25	81.5	90
HKSC19CB - 240 V		40	57	60	40	50	50	106.5	110
HKSC15XF - 240 V ^		0	6.5	15	34.6	43	45		

			CIRCUIT 1			CIRCUIT 2		Single-F	POINT KIT
HEATER KIT MODEL		HEATER AMPS	MCA ¹	MOP ²	HEATER AMPS	MCA ¹	MOP ²	MCA ¹	MOP ²
AVPTC49D14AB		0/0	6.5/6.5	15/15					
HKSX03XC - 208 V									
HKSX05XC - 208 V		17.3	28.2	30					
HKSX06XC - 208 V	No Breaker	21.7	33.6	35					
HKSX08XC - 208 V		28.9	42.6	45					
HKSX10XC - 208 V		34.7	49.8	50					
HKSC05XC - 208 V		17.3	28.2	30					
HKSC08XC - 208 V		28.9	42.6	45					
HKSC10XC - 208 V		34.7	49.8	50					
HKSC15XA - 208 V	D	34.7	49.8	50	17.3	21.7	25	71.5	80
HKSC20DA - 208 V	Breaker								
HKSC15XF - 208 V ^									
HKSC20XF - 208 V ^									
HKSC25DA - 208 V									
HKSX03XC - 240 V									
HKSX05XC - 240 V		20	32	35					
HKSX06XC - 240 V	No Breaker	25	38	40					
HKSX08XC - 240 V		33.3	48	50					
HKSX10XC - 240 V		40	57	60					
HKSC05XC - 240 V		20	32	35					
HKSC08XC - 240 V		33.3	48	50					
HKSC10XC - 240 V		40	57	60					
HKSC15XB - 240 V		40	57	60	20	25	25	81.5	90
HKSC20DB - 240 V	Breaker								
HKSC15XF - 240 V ^									
HKSC20XF - 240 V ^									
HKSC25DB - 240 V									
AVPTC59C14AC		0/0	8.6/8.6	15/15					
HKSX03XC - 208 V									
HKSX05XC - 208 V		17.3	30.3	35					
HKSX06XC - 208 V	No Breaker	21.7	36	40					
HKSX08XC - 208 V		28.9	45	45					
HKSX10XC - 208 V		34.7	52	60					
HKSC05XC - 208 V		17.3	30.3	35					
HKSC08XC - 208 V		28.9	45	45					
HKSC10XC - 208 V		34.7	52	60					
HKSC15XB ³ - 208 V	Breaker	34.7	52	60	17.3	21.7	25	73.6	80
HKSC19CH - 208 V		34.7	52	60	34.7	43.3	45	95.3	100
HKSC15XF - 208 V ^		0	8.6	15	30	37.5	40		
HKSC20XF - 208 V ^									

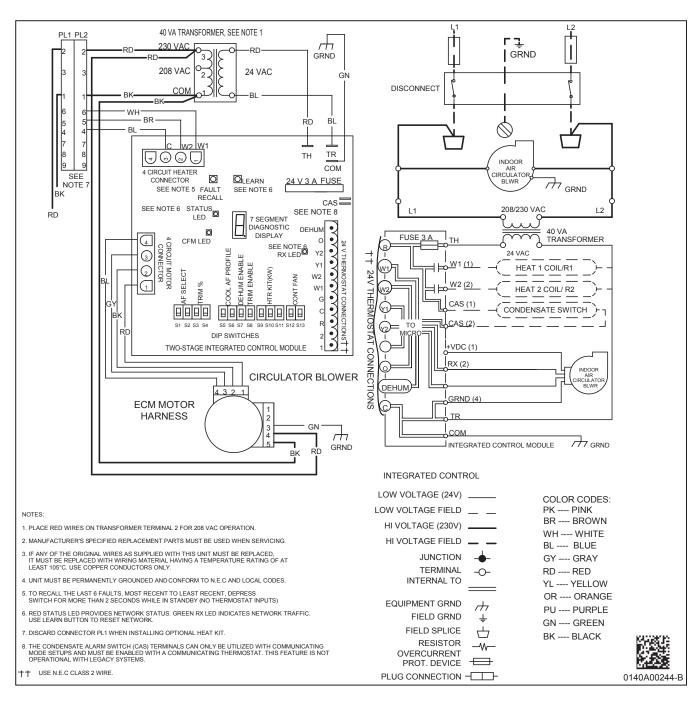
			CIRCUIT 1			CIRCUIT 2		SINGLE-POINT KIT	
HEATER KIT MODEL		HEATER AMPS	MCA ¹	MOP ²	HEATER AMPS	MCA ¹	MOP ²	MCA ¹	MOP ²
HKSX03XC - 240 V									
HKSX05XC - 240 V		20	34	35					
HKSX06XC - 240 V	No Breaker	25	39.9	40					
HKSX08XC - 240 V		33.3	50.3	60					
HKSX10XC - 240 V		40	58.6	60					
HKSC05XC - 240 V		20	34	35					
HKSC08XC - 240 V		33.3	50.3	60					
HKSC10XC - 240 V		40	58.6	60					
HKSC15XB - 240 V	Breaker	40	58.6	60	20	25	25	83.6	90
HKSC19CB - 240 V		40	58.6	60	40	50	50	108.6	110
HKSC15XF - 240 V ^		0	8.6	15	34.6	43	45		
HKSC20XF - 240 V ^									
AVPTC59D14AC		0/0	8.6/8.6	15/15					
HKSX03XC - 208 V									
HKSX06XC - 208 V		21.7	36	40					
HKSX08XC - 208 V	No Breaker	28.9	45	45					
HKSX10XC - 208 V		34.7	52	60					
HKSC05XC - 208 V		17.3	30.3	35					
HKSC08XC - 208 V		28.9	45	45					
HKSC10XC - 208 V		34.7	52	60					
HKSC15XB ³ - 208 V	Breaker	34.7	52	60	17.3	21.7	25	73.6	80
HKSC20DH - 208 V		34.7	52	60	34.7	43.3	45	95.3	100
HKSC15XF - 208 V ^		0	8.6	15	30	37.5	40		
HKSC20XF - 208 V ^		0	8.6	15	37.5	47	50		
HKSX03XC - 240 V									
HKSX05XC - 240 V		20	34	35					
HKSX06XC - 240 V	No Breaker	25	39.9	40					
HKSX08XC - 240 V		33.3	50.3	60					
HKSX10XC - 240 V		40	58.6	60					
HKSC05XC - 240 V		20	34	35					
HKSC08XC - 240 V		33.3	50.3	60					
HKSC10XC - 240 V		40	58.6	60					
HKSC15XB - 240 V	Breaker	40	58.6	60	20	25	25	83.6	90
HKSC20DB - 240 V		40	58.6	60	40	50	50	108.6	110
HKSC15XF - 240 V ^		0	8.6	15	34.6	43	45		
HKSC20XF - 240 V ^		0	8.6	15	43	54	60		
AVPTC61D14AC		0/0	8.6/8.6	15/15					
HKSX03XC - 208 V									
HKSX05XC - 208 V		17.3	30.3	35					
HKSX06XC - 208 V	No Breaker	21.7	36	40					
HKSX08XC - 208 V		28.9	45	45					
HKSX10XC - 208 V		34.7	52	60					

			CIRCUIT 1			CIRCUIT 2		SINGLE-POINT KIT	
HEATER KIT MODEL		HEATER AMPS	MCA ¹	MOP ²	HEATER AMPS	MCA ¹	MOP ²	MCA ¹	MOP ²
HKSC05XC - 208 V		17.3	30.3	35					
HKSC08XC - 208 V		28.9	45	45					
HKSC10XC - 208 V		34.7	52	60					
HKSC15XB ³ - 208 V	Duralisa	34.7	52	60	17.3	21.7	25	73.6	80
HKSC20DH - 208 V	Breaker	34.7	52	60	34.7	43.3	45	95.3	100
HKSC15XF - 208 V ^		0	8.6	15	30	37.5	40		
HKSC20XF - 208 V ^		0	8.6	15	37.5	47	50		
HKSC25DA - 208 V		52	73.6	80	34.7	43.3	45	117	125
HKSX03XC - 240 V									
HKSX05XC - 240 V		20	34	35					
HKSX06XC - 240 V	No Breaker	25	39.9	40					
HKSX08XC - 240 V		33.3	50.3	60					
HKSX10XC - 240 V		40	58.6	60					
HKSC05XC - 240 V		20	34	35					
HKSC08XC - 240 V		33.3	50.3	60					
HKSC10XC - 240 V		40	58.6	60					
HKSC15XB - 240 V	Dragker	40	58.6	60	20	25	25	83.6	90
HKSC20DB - 240 V	Breaker	40	58.6	60	40	50	50	108.6	110
HKSC15XF - 240 V ^		0	8.6	15	34.6	43	45		
HKSC20XF - 240 V ^		0	8.6	15	43	54	60		
HKSC25DB - 240 V		60	84	90	40	50	50	133.6	150

¹ Minimum Circuit Ampacity (Heater Amps + Motor Amps) X 1.25

Note: The 208 or 240 in the heat kit part number field is for clarification of the nominal voltage for this model.

³Notation is correct as XB because technically the 240V heater kit application can be used here without any issues.

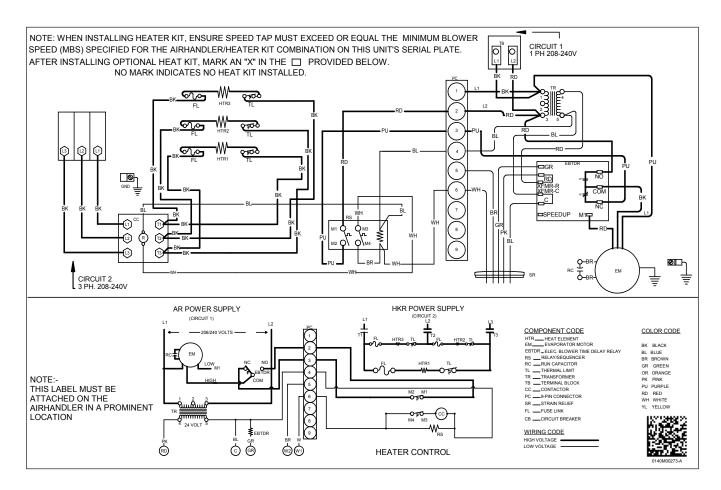


Wiring is subject to change. Always refer to the wiring diagram on the unit for the most up-to-date wiring.



High Voltage: Disconnect all power before servicing or installing this unit. Multiple power sources may be present. Failure to do so may cause property damage, personal injury, or death.

4



Wiring is subject to change. Always refer to the wiring diagram on the unit for the most up-to-date wiring.



High Voltage: Disconnect all power before servicing or installing this unit. Multiple power sources may be present. Failure to do so may cause property damage, personal injury, or death.

4

DOWNFLOW KITS

DFK-B	DFK-C	DFK-D
AVPTC25B14**	AVPTC31C14**	AVPTC37D14**
AVPTC29B14**	AVPTC33C14**	AVPTC59D14**
AVPTC35B14**	AVPTC37C14**	AVPTC49D14**
AVPTC37B14**	AVPTC39C14**	AVPTC61D14**
	AVPTC49C14**	
	AVPTC59C14**	

FILTERS

CHASSIS	Part #	Size
В	ALFH16201E	16.0" x 20.0"
С	ALFH1912201E	19.5" x 20.0"
D	ALFH20231E	23.0" x 20.0"

SINGLE POINT KIT **

MODEL	HKR-15C	HKR-20C	HKR-21C
SPW-01	Х	Х	Χ

^{**} Must be installed along with any of the above compatible heat kits. This kit will fit any AVPTC air handler as long as a compatible heat kit is installed in the unit.